

### **Abrasive Belt & Finishing Tools**

Abrasive Belt Tools	
Dynafile®	.10
Dynafile® II	
.4 hp Dynafile® II	.14
Vacuum Dynafile® ${\rm I\hspace{1em}I}$	.15
Electric Dynafile® II	.15
Mini-Dynafile® II	.18
Dynafile® III	.20
Dynabelter®	. 24
Dynangle	. 27
Dynangle II	. 28
"Take-About" Sander	. 29
Systems & Solutions	.30

Abrasive Finishing 👞 🔬
Tools  Dynastraight®
Dynastraight®32
Lightweight Dynastraight®37
Dynastraight® Flapper38
Rolling Pin Sander39
Mini-Dynisher39
Dynisher40
Electric Dynisher41
Dyninger42
Lightweight Dyninger43
Systems & Solutions 45

General Purpose Tool	S
Die Grinders	
Non-Vacuum Models	
Pencil Grinders	47
Quick-Change Pencil Grinder	49
.4 hp Die Grinders	
.5 hp Die Grinders	59
.55 hp Die Grinder	62
.7 hp Die Grinders	63
1 hp Die Grinders	67
Vacuum Models	
Central Vacuum Pencil Grinder	50
.4 hp Vacuum Die Grinders	69
.7 hp Vacuum Die Grinders	
1 hp Vacuum Die Grinders	70
Disc Sanders	
Non-Vacuum Models	9
2" Dia. Disc Sanders	72
3" Dia. Disc Sanders	
3" - 4" Dia. Disc Sanders	
4" - 5" Dia. Disc Sanders	
4", 4-1/2" Dia. Disc Sanders	
4-1/2" - 5" Dia. Disc Sanders	
5", 7" Dia. Disc Sanders	
o , .	XU.

Right Angle Wet Sander .....83

### **General Purpose Tools** (Cont'd.)

#### **Disc Sanders** (Cont'd.)

vacuum Models
2" Dia. Vacuum Disc Sanders85
3" Dia. Vacuum Disc Sanders87
5" Dia. Vacuum Disc Sanders89
7" Dia. Vacuum Disc Sander90
<b>Systems &amp; Solutions</b> 91

#### **Grinders**

#### **Non-Vacuum Models** 2", 3" Dia. Depressed Center Wheel Grinders ......93 3" Dia. Depressed Center 3", 4" Dia. Depressed Center

Wheel Grinders95
4" Dia. Depressed Center
Wheel Grinders96
4" - 5" Dia. Depressed Center
Wheel Grinders97
4-1/2" Dia. Electric Depressed Center
Wheel Grinder99
5" Dia. Depressed Center
Wheel Grinders100
7" Dia. Depressed Center
Wheel Grinders101
3", 4" Dia. Type 1 Wheel Grinders103
6" Dia. Type 11 Cup Wheel Grinders104
Cone or Plug Wheel Grinders105
3" Dia. Cut-Off Wheel Tools107
3" - 4" Dia. Cut-Off Wheel Tools108
4" Dia. Cut-Off Wheel Tools109
Vacuum Models

3" Dia. Vacuum Cut-Off Wheel Tools ....110

Wheel Tools ......112 5" Dia. Vacuum Cut-Off Wheel Tool......113

Systems & Solutions ......114

4-1/2" - 5" Dia. Vacuum Cut-Off

# **Buffing Tools**

"Two-Step" System Tools116
"Two-Step" System Process117
3", 5" Dia. Dynabuffer118
3" Dia. Buffers119
3" Dia. Sander/Buffer and Buffer121
Cut & Polish Rotary/
Random Orbital Head121
4" Dia. Straight-Line Buffers123
5" - 8" Dia. Buffers124
6" - 8" Dia. Buffers125
Electric Buffer126
Electric Random Orbital Buffer126
<b>Systems &amp; Solutions</b> 127

### **General Purpose Tools** (Cont'd.)

#### **Drills & Specialty Tools**

Non-Vacuum Models
.4 hp Drills
.4 hp, .5 hp Drills131
.7 hp Drills132
Drill Speed Recommendation Chart134
DynaPen Series138
Stockade Filer141
Stockade Sander & Saw142
Dynadie® III143
Router143
Dynascaler145
Vacuum Models
.4 hp Vacuum Drills
.7 hp Vacuum Drills137
Vacuum Router144

### Random Orbital & 🚤 Finishing Sanders



#### **Random Orbital Sanders**

### **Gear-Driven &** Finishing Sanders



riilisiiiily sallutis
Non-Vacuum & Vacuum Models
DynaLocke®166
Gear-Driven Sanders168
11" Dia. Gear-Driven Sanders169
Dynafine® Detail Sander170
Dynafine® "Backsplash" Sander171
Dynafine® Finger Sander172
Dynafine® Raised Panel Sander172
Dynabug® "Model T" Sander173
Wet Dynabug® "Model T" Sander174
Dynabug® Sander175
Dynabug® II Sander176
Dynaline Sander178
11" File Board Sander179
Right Angle Denibber180
Systems & Solutions181

# **Dynabrade Red Tools**



Pistol Grip Buffer ......188

RED-TRED® Eraser Disc Tools .......189

### Abrasive Machinery



_	_
Bench & Pedestal Belt Grinders	191
Bench & Pedestal Disc Grinder	193
Versatility Grinder	194
Electric Tool Post Grinder	200
Air Tool Post Grinder	201
SuperFinisher	202
Coolant Filtration System	203

### Source Capture 3 Systems

aystems
Downdraft Sanding Tables205
Metal Capture Downdraft Table207
Metal Capture Downdraft Station208
Electric Portable Vacuum System209
Electric Industrial Portable
Vacuum211
Electric Portable Vacuum
Accessories214
Pneumatic Portable Vacuum
System215
Vacuum Hoses & Cuffs216
Conversion Kits, Swivel Adapters,
Accessories218
Dust Collection Receptacles,
Self-Contained Systems219
Downdraft Table Replacement Filters,
Respirator Masks
Random Orbital Sander Overskirt Shrouds
Disc Sander Vacuum Shrouds,
Conversion Kits221
Pencil Grinder Vacuum Shrouds221

For more information, visit Dynabrade.com!

#### Accessories ( Air Line Assemblies - Flexible. Swivel-Style ......226 Air Line Assemblies - Lightweight ......225 Air Line Fittings ......227 Air Motor Tune-Up Kits ......267 Arbors, Accessories......248 Bench Mount ......255 Buffing Pads. Hook-Face ......239 Contact Wheels & Assemblies .........256 Couplers, Coupler/Plug Assemblies ....228 Disc Sanding Pads & Assemblies......242 Dynabug<sup>®</sup>, Dynabug<sup>®</sup> II, Dynabug<sup>®</sup> "Model T" Pads ......237 Dynacushion® Pneumatic Wheels .....244 Dynafine® Sanding Pads ......236 Dynaflex Expander Wheels ......246 DynaJet In-Line Blow Guns......224 Dynaline Sanding Pads ......235 DynaMitt Sanding Glove ......253 Dynaswivel® Air Line Connectors......223 DynaWheel Pneumatic Wheels ......245 DvnaZip Accessories, Overhose Dynūba, Lubricants and Grease ......254 File Board Sanding Pads ......239 Filter-Regulator-Lubricator ......224 Finesse Sanding Creme & Glaze ......255 Foam-Backed Sanding Pads ......240 Gear-Driven Sanding Pads ......234 Handles for Various Tools ......253 Hanger for Right Angle Denibber ......241 Hangers for Various Tools......253 Interface Pads. Pad Conversions .......238 Leveling Jacks ......252 Mini-Dynorbital® Disc Pads......240 Mini-Dynorbital® Sanding Heads ......241 Mini-Dynorbital® Sanding Pads......241 Pneumatic Wheels, Accessories ......243 Portable Wet Tank Assembly ......255 Random Orbital Sanding Pads, Overview ......229 Random Orbital Sanding Pads, Vinyl-Face......230 Random Orbital Sanding Pads. Hook-Face ......231 Random Orbital Sanding Pads. Specialty ......232 Random Orbital Sanding Pads, Additional ......233 Random Orbital / Gear-Driven Sanding Pads ......235 RED-TRED® Eraser Disc, Accessories ...247 Safety-Lock Throttle Levers ......253 Slotted Wheels ......246 Threaded Adapters ......250

### "AbrasivEdge" Abrasives



Bands, Abrasive	285
Belts, Abrasive	270
Blades & Files	292
Bonded Products	281
Discs, Abrasive	275
Discs, Center-Hole	280
Discs, Locking-Type	279
Dynafine® Abrasives	278
Dynascaler Flaps & Hub	293
Grit Grading Systems	294
Polishing Products	288
Rolls & Strips, Abrasive	286
Rolls, Microfinishing	287
Scribe Points & Chisels	293
Sheets, DynaCut	277
Stars, Abrasive	284
Wheels, Abrasive	282
Wheels, Convolute	283
Wheels, Cut-Off	293
Wire Products	289

# Product & Safety Information



Safety Comes First	.296
Safety Guidelines	. 297
Recommended Air System	.300
Selecting a Compressor	.301
Maintaining Adequate Air Flow	.302
Healthy Work Environment	.303
Performance Assurance	.304

# Numerical Tool Index.....313

IUGX.....313







Wet/Dry Sander Disc Pads ......240

# **General Product Information**

**Discover The Dynabrade Difference!** 

# DYNABRADE MISSION STATEMENT

To exceed the expectations of our customers through the innovative design of the highest quality abrasive power tools and related accessories.

#### **Product Line**

Founded in 1969, Dynabrade has earned a reputation and position of continued leadership in the innovative design and manufacturing of unique portable abrasive power tools. Dynabrade tools grind, deburr, file, sand and polish to meet the needs of many industries, for work with metals, wood, plastics, glass, rubber, stone, fiberglass, composites and more.

#### **Continuous Quality Control**

Every Dynabrade product undergoes rigorous performance tests at precise stages, from design conception through product assembly and packaging, to ensure they meet our own high standards and the demands of our customers. Our goal is to maintain or improve Dynabrade quality with product and service performance levels that equal or exceed that of any competitor, and to exceed customers' expectations worldwide.

#### **Dynabrade Trademarks**

Trademarks and service marks used in this catalog are the property of Dynabrade, Inc. Dynabrade, "D" logo are registered trademarks of Dynabrade, Inc. Other registered marks include: Dynafile®, Dynabelter®, Dynadie®, Dynastraight®, Dynapad®, Dynaswivel®, Dynorbital®, Dynorbital-Spirit®, Dynacushion®, Dynabug®, Dynafine®, DynaLocke®. Use of these marks is strictly prohibited without prior written consent of Dynabrade, Inc.

#### **Product Maintenance**

To maximize the long-term value of your Dynabrade products, have them repaired by our factory experts. We have a fully trained staff to meet all your service needs. By relying on Dynabrade for service, you can be confident that your tool will continue to operate at peak levels of performance. For those who have their own in-house repair facilities, ask your local Dynabrade distributor about our Tune-Up Kits available for selected models, or place your order for specific parts directly with your Dynabrade distributor.

#### Flat Rate Repair

Flat rate repair offers a reliable way to keep your tools at peak performance at a known cost. It includes labor and all necessary parts needed to restore the tool to approved factory performance levels. Dynabrade will only repair standard items that were returned with the tool. (If accessories such as Contact Arms, Pads, etc. are missing from the tool or damaged, they will not be replaced.) We may determine, based on our examination, that a product is beyond economical repair.

#### Motor Tune-Up Kits - See Page 267

The regular maintenance of any air tool will contribute to greater efficiency of the tool and will prolong tool life. Motor Tune-Up Kits contain replacement parts which are most susceptible to wear. Each Dynabrade tool has an associated Motor Tune-Up Kit, which you will find referenced throughout the catalog.

#### Drop-In Motors - See Page 265

Drop-in Motors provide a convenient, dependable way to repair your tools in-house.

#### Industrial Air Tool Maintenance

Dynabrade has designed a booklet to promote and assist with proper air tool maintenance. Please order our "Industrial Air Tool Maintenance Guide," no. D07.18.



# **Dynabrade Distribution**

Service and Support for Customers Worldwide

#### Global Network of Authorized Dynabrade Distributors

Dynabrade supplies high-quality portable abrasive power tools to customers through a worldwide network of professional distributors, who are capable of meeting the specific needs of the industrial marketplace. Our distributors have extensive knowledge of Dynabrade's complete line of power tools and related accessories. Their goal is to improve the customer's competitiveness by minimizing costs through a continuous improvement process.

#### **FREE Demonstration Policy**

We can perform a no-obligation demonstration of Dynabrade products in your facility. It is a sure way to see which product is best suited to your application, and to experience the time, labor and cost-saving advantages of Dynabrade products. Contact your local Dynabrade distributor to arrange an on-site demonstration. To locate your nearest Dynabrade distributor, call our Customer Service Department, or visit our distributor locator at: Dynabrade.com.

#### **Customer Service**

Dynabrade's Customer Service staff has just one important job – to make sure that you are completely satisfied with your order and service. Our Customer Service Department is staffed with highly trained people, ready to serve you in any way they can, from ordertaking to technical service to rush shipments! To more efficiently serve the international marketplace, our Luxembourg office can communicate in 14 languages. In short, our commitment to customer service is to satisfy our customers by serving them well. If we can help or improve in any way, we'd like to hear from you.

For More Information, Prices or an On-Site Demonstration, Contact Your Local Dynabrade Distributor or Call/Fax our Consumer Information Numbers:

#### DYNABRADE. INC.

8989 Sheridan Drive • Clarence, New York 14031-1419 Phone: (716) 631-0100 • Fax: 716-631-2073 **US Consumers Call Toll-Free: 1-800-828-7333** 

#### **DYNABRADE INTERNATIONAL**

8989 Sheridan Drive • Clarence, New York 14031-1419 Phone: (716) 631-0100 • Fax: 716-631-2524

Canadian Consumers Call Toll-Free: 1-800-344-1488

#### DYNABRADE EUROPE S.à r.I.

Zone Artisanale Op Tomm 6 • L-5485 Wormeldange—Haut, Luxembourg • Telephone: +352 768 494 1 • Fax: +352 768 495

#### DYNABRADE DO BRASIL LTDA.

Av. Kennedy 914 - CJ 32 • São Bernardo do Campo SP - CEP 09726-253 • Telephone: 55-11-4390-0133 Fax: 55-11-4399-1067

#### DYNABRADE INDIA ABRASIVE POWER TOOLS Pvt Ltd.

EL-54, TTC Industrial Area, M.I.D.C. Mahape, Electronic Zone, Navi Mumbai - 400705 • Maharashtra, India Telephone: +91 22 2763 2226 • Fax: +91 22 2763 2228

Visit Dynabrade's Website at: Dynabrade.com

# **Safety Comes First**

See Additional Safety Information on Page 295

#### **Safe Operation**

Understanding the proper and safe procedures involved with operating power tools is our primary concern. Accidental injury or death can be prevented and/or reduced by reading and understanding the following:

- Safety Code for Portable Air Power Tools (B186.1), Compressed Air & Gas Institute Standard (CAGI).
- Safety Requirements for Use, Care and Protection of Abrasive Wheels (B7.1), American National Standards Institute (ANSI).
- Hand-Held Non-Electric Power Tools Safety Requirements (ISO 11148), International Organization for Standards (ISO).
- General Industry Safety & Health Regulations (CFR 29 Part 1910), Occupational Safety and Health Administration (OSHA).
- Applicable State and Local Regulations (regulations may vary).

Users are responsible for following all established safety codes and regulations.

#### **Safety Legend**

#### Carefully Read All Instructions Before Operating or Servicing Any Dynabrade Abrasive Power Tools

Always operate, inspect and maintain tools in accordance with all safety codes and regulations for the protection of operating personnel as well as adjacent areas. All products offered by Dynabrade are not to be modified, converted or otherwise altered from the original design without the expressed written consent from Dynabrade, Inc. Use only genuine Dynabrade® replacement parts and accessories made especially for the tool in use. The use of any other manufacturers' replacement parts and accessories could create a hazard.

## **A WARNING**



Read and understand tool manual before use to reduce risk of injury to operator, visitors, and tool.



Eye protection must be worn at all times, eye protection to conform to ANSI Z87.1.



Respiratory protection to be used when exposed to contaminants that exceed the applicable threshold limit values required by law.



General warning. Caution, risk of danger. Practice safety requirements. Work alert, have proper attire, and do not operate tools under the influence of alcohol or drugs.



Ear protection to be worn when exposure to sound, exceeds the limits of applicable Federal, State or local statues, ordinances and/or regulations.



Air line hazard, pressurized supply lines and flexible hoses can cause serious injury. Do not use damaged, frayed or deteriorated air hoses and fittings.

# Dynabrade Warranty Information

#### **Dynabrade Pneumatic Tools Lifetime Warranty**

All tools must be registered at www.Dynabrade.com to qualify for Lifetime Warranty. Tools purchased beginning August 18, 2008 may be registered for Lifetime Warranty. Lifetime Warranty applies only to portable pneumatic tools manufactured by Dynabrade, Inc. in the USA. Warranty applies only to the original tool owner: warranty is non-transferable.

All Dynabrade portable pneumatic power tools are rigorously inspected and performance tested in our factory before shipping to our customers.

Dynabrade warrants all Dynabrade portable pneumatic power tools against defects of workmanship and materials under normal use and service for the lifetime of the tool as set forth herein.

Upon examination and review at Dynabrade's factory, Dynabrade shall confirm whether the tool qualifies for warranty status, in which case Dynabrade will repair or replace the tool at no charge to the customer.

This warranty is contingent upon proper use of the tool in accordance with factory recommendations, instructions and safety practices. It shall not apply to equipment that has been subjected to misuse, negligence, accident or tampering in any way so as to affect its normal performance.

This warranty does NOT cover normally wearable parts and accessories, including, but not limited to, bearings, contact wheels, rotor blades, regulators, valve stems, levers, shrouds, guards, O-rings, seals, gaskets and other wearable parts. Dynabrade only warrants such normally wearable parts and accessories against manufacturing defects at the time of receipt. If, upon receipt and prior to use, a normally wearable part or accessory is found to be defective, Dynabrade will repair or replace such part or accessory at no charge to the customer.

To activate Lifetime Warranty, customer must register each portable pneumatic power tool at www.dynabrade.com. Dynabrade will not honor Lifetime Warranty on unregistered tools. A one-year warranty will be honored on all unregistered portable pneumatic power tools. (In European countries, warranty on unregistered tools will be two years.) Customer must return the defective unregistered tool to Dynabrade within one year (or two years in European countries) from the date of purchase.

To be considered for warranty, tools must be sent back to our factory, transportation prepaid by user. Please send tool back to attention "Repair Department" with note fully explaining the nature of the problem along with a copy of original invoice indicating model and serial number.

THIS WARRANTY IS MADE IN LIEU OF ALL OTHER WARRANTIES, EXPRESS OR IMPLIED, INCLUDING, BUT NOT LIMITED TO, WARRANTIES OF MERCHANTABILITY OR FITNESS FOR A PARTICULAR PURPOSE, AND THERE ARE NO OTHER WARRANTIES THAT EXTEND BEYOND THIS EXPRESS WARRANTY.

Dynabrade will not be liable for damages to products, other property or persons due to improper use or through attempts to use products for other than their intended use. DYNABRADE WILL NOT BE LIABLE TO CUSTOMER OR ANY THIRD PARTY FOR ANY SPECIAL, CONTINGENT, INCIDENTAL, INDIRECT OR CONSEQUENTIAL DAMAGES. Dynabrade's liability with respect to a claim for any other damages arising out of or connected with the manufacture, sale, purchase, non-delivery, use or performance of any product sold by Dynabrade will in no event exceed to the price paid for the product.

#### "Dynabrade Red" Tools 6-Month Warranty

Dynabrade warrants all "Dynabrade Red" tools against defects in workmanship and materials under normal use and service for a period of 6 months from the date of purchase as set forth herein.

Customer must return the defective tool to Dynabrade within 6 months from the date of purchase. Upon examination and review at Dynabrade's factory, Dynabrade shall confirm whether the tool qualifies for warranty status, in which case Dynabrade shall repair or replace the tool at no charge to the customer

This warranty is contingent upon proper use of the "Dynabrade Red" tool in accordance with factory recommendations, instructions and safety practices. It shall not apply to equipment that has been subjected to misuse, negligence, accident or tampering in any way so as to affect its normal performance. This warranty does NOT apply in the following cases: (i) consumables such as sanding pads, etc.; (ii) lack of lubrication or evidence of rust, dirt or corrosion; (iii) tools requiring normal tune-up or cleaning; (iv) tools being used after they are badly worn such as using ratchet with worn yoke; (v) ratchet anvils damaged by excessive hand torquing; (vi) use in production-type applications.

This warranty does NOT cover normally wearable parts and accessories, including, but not limited to, bearings, contact wheels, rotor blades, regulators, valve stems, levers, shrouds, guards, 0-rings, seals, gaskets and other wearable parts. Dynabrade only warrants such normally wearable parts and accessories against manufacturing defects at the time of receipt. If, upon receipt and prior to use, a normally wearable part or accessory is found to be defective, Dynabrade will repair or replace such part or accessory at no charge to the customer.

To be considered for warranty, tools must be sent back to our factory, transportation prepaid by user. Please send tool back to attention "Repair Department" with note fully explaining the nature of the problem along with a copy of original invoice indicating model and serial number.

THIS WARRANTY IS MADE IN LIEU OF ALL OTHER WARRANTIES, EXPRESS OR IMPLIED, INCLUDING, BUT NOT LIMITED TO, WARRANTIES OF MERCHANTABILITY OR FITNESS FOR A PARTICULAR PURPOSE, AND THERE ARE NO OTHER WARRANTIES THAT EXTEND BEYOND THIS EXPRESS WARRANTY.

Dynabrade will not be liable for damages to products, other property or persons due to improper use or through attempts to use products for other than their intended use. DYNABRADE WILL NOT BE LIABLE TO CUSTOMER OR ANY THIRD PARTY FOR ANY SPECIAL, CONTINGENT, INCIDENTAL, INDIRECT OR CONSEQUENTIAL DAMAGES. Dynabrade's liability with respect to a claim for any other damages arising out of or connected with the manufacture, sale, purchase, non-delivery, use or performance of any product sold by Dynabrade will in no event exceed to the price paid for the product.

#### **Dynabrade Electric Tools 6-Month Warranty**

Dynabrade warrants all electric tools against defects in workmanship and materials under normal use and service for a period of 6 months from the date of purchase. All conditions of "Dynabrade Red" tool 6-month warranty also apply to Dynabrade electric tools.

#### Dynabrade 90-Day Warranty on Reconditioned and Repaired Tools

All reconditioned and repaired tools manufactured by Dynabrade have been refurbished by Dynabrade's factory experts, and have undergone rigorous testing to ensure that they meet our high standards of quality.

Dynabrade warrants all reconditioned and repaired tools manufactured by Dynabrade against defects in workmanship and materials under normal use and service for a period of 90 days from the date of purchase as set forth herein.

Customer must return the defective tool to Dynabrade within 90 days from the date of purchase. Upon examination and review at Dynabrade's factory, Dynabrade shall confirm whether the tool qualifies for warranty status, in which case Dynabrade shall repair or replace the tool at no charge to the customer.

This warranty is contingent upon proper use of the reconditioned and repaired tool in accordance with factory recommendations, instructions and safety practices. It shall not apply to equipment that has been subjected to misuse, negligence, accident or tampering in any way so as to affect its normal performance.

This warranty does NOT cover normally wearable parts and products, including, but not limited to, bearings, contact wheels, rotor blades, regulators, valve stems, levers, shrouds, guards, 0-rings, seals, gaskets and other wearable parts. Dynabrade only warrants such normally wearable parts and accessories against manufacturing defects at the time of receipt. If, upon receipt and prior to use, a normally wearable part or accessory is found to be defective, Dynabrade will repair or replace such part or accessory at no charge to the customer.

To be considered for warranty, tools must be sent back to our factory, transportation prepaid by user. Please send tool back to attention "Repair Department" with note fully explaining the nature of the problem along with a copy of original invoice indicating model and serial number.

THIS WARRANTY IS MADE IN LIEU OF ALL OTHER WARRANTIES, EXPRESS OR IMPLIED, INCLUDING, BUT NOT LIMITED TO, WARRANTIES OF MERCHANTABILITY OR FITNESS FOR A PARTICULAR PURPOSE, AND THERE ARE NO OTHER WARRANTIES THAT EXTEND BEYOND THIS EXPRESS WARRANTY.

Dynabrade will not be liable for damages to products, other property or persons due to improper use or through attempts to use products for other than their intended use. DYNABRADE WILL NOT BE LIABLE TO CUSTOMER OR ANY THIRD PARTY FOR ANY SPECIAL, CONTINGENT, INCIDENTAL, INDIRECT OR CONSEQUENTIAL DAMAGES. Dynabrade's liability with respect to a claim for any other damages arising out of or connected with the manufacture, sale, purchase, non-delivery, use or performance of any product sold by Dynabrade will in no event exceed to the price paid for the product.

#### **Dynabrade Portable Vacuums Two-Year Warranty**

Dynabrade warrants all Portable Vacuums manufactured by Dynabrade against defects in workmanship and materials under normal use and service for a period of 2 years from the date of purchase as set forth herein. (61500 Portable Vacuum has one-year warranty.)

Customer must return the defective vacuum to Dynabrade within 2 years from the date of purchase. Upon examination and review at Dynabrade's factory, Dynabrade shall confirm whether the vacuum qualifies for warranty status, in which case Dynabrade shall repair or replace the vacuum at no charge to the customer.

This warranty is contingent upon proper use of the Portable Vacuum in accordance with factory recommendations, instructions and safety practices. It shall not apply to equipment that has been subjected to misuse, negligence, or accident, such as using incorrect filters. It shall also not apply to equipment that has been tampered with in any way so as to affect its normal performance.

This warranty does NOT cover normally wearable parts and products, including, but not limited to, electrical motor brushes, hoses, couplers, filters, dust bags and other wearable parts. Dynabrade only warrants such normally wearable parts and accessories against manufacturing defects at the time of receipt. If, upon receipt and prior to use, a normally wearable part or accessory is found to be defective, Dynabrade will repair or replace such part or accessory at no charge to the customer.

To be considered for warranty, vacuums must be sent back to our factory, transportation prepaid by user. Please send vacuum back to attention "Repair Department" with note fully explaining the nature of the problem along with a copy of original invoice indicating model and serial number.

THIS WARRANTY IS MADE IN LIEU OF ALL OTHER WARRANTIES, EXPRESS OR IMPLIED, INCLUDING, BUT NOT LIMITED TO, WARRANTIES OF MERCHANTABILITY OR FITNESS FOR A PARTICULAR PURPOSE, AND THERE ARE NO OTHER WARRANTIES THAT EXTEND BEYOND THIS EXPRESS WARRANTY.

Dynabrade will not be liable for damages to products, other property or persons due to improper use or through attempts to use products for other than their intended use. DYNABRADE WILL NOT BE LIABLE TO CUSTOMER OR ANY THIRD PARTY FOR ANY SPECIAL, CONTINGENT, INCIDENTAL, INDIRECT OR CONSEQUENTIAL DAMAGES. Dynabrade's liability with respect to a claim for any other damages arising out of or connected with the manufacture, sale, purchase, non-delivery, use or performance of any product sold by Dynabrade will in no event exceed to the price paid for the product.

# **Measurement Conversions**

#### **USA Conversions to International Measurements**

#### **Conversion Factors**

Length	Meters	Centimeters	Millimeters
1 Inch (in.)	0.0254 m	2.54 cm	25.4 mm
1 Foot (ft.)	0.3048 m	30.48 cm	304.8 mm

Weight	Kilograms	Grams		
1 Ounce (oz.)	0.02835 kg	28.35 g		
1 Pound (lb.)	0.454 kg	454 g		

Volume	Liters	Power	Kilowatts	
1 US Gallon	3.785 l	1 hp	0.746 kW	

Torque	Newton Meters
1 Ounceinch	0.00706 Nm
1 Poundinch	0.11298 Nm

Abrasive Speed	SMPM
1 Surface Foot	.3048 Surface
per Minute	Meters per
(SFPM)	Minute (SM/Min)

Air Flow Rate	L/MIN
1 Standard	28.32 Liters
Cubic Foot	per Minute
per Minute	(L/Min)
(SCFM)	

**NOTE:** Dynabrade expresses air flow rate in SCFM (L/Min) only. To determine how many tools a compressor will run, compare the SCFM of tool with capacity of compressor's inlet (free air) CFM rating.

**Air Pressure** 

90 Pounds per

**Sound Level** 

Square Inch (PSI)

Expressed in dB(A). This is

the pressure measurement according to method outlined in ISO regulation ISO-15744.

#### **Common Dimensions (Approximate)**

Inches	Millimeters	Inches	Millimeters
3/32"	2.5 mm	4-1/2"	114 mm
1/8"	3 mm	5"	127 mm
3/16"	5 mm	6"	152 mm
1/4"	6 mm	7"	178 mm
3/8"	10 mm	8"	203 mm
1/2"	13 mm	9"	229 mm
3/4"	19 mm	11"	279 mm
1"	25 mm	12"	305 mm
1-1/4"	32 mm	18"	457 mm
2"	51 mm	20-1/2"	521 mm
2-3/4"	70 mm	24"	610 mm
3"	76 mm	30"	762 mm
3-1/2"	89 mm	34"	864 mm
4"	102 mm	44"	1,118 mm

#### Common Rectangular Pad Sizes - Width x Length

Inches	Millimeters
4" x 4-5/16"	102 mm x 110 mm
4-1/4" x 4-1/2"	108 mm x 114 mm
2-3/4" x 8"	70 mm x 203 mm
2-3/4" x 11"	70 mm x 278 mm
3-2/3" x 7"	93 mm x 178 mm
2-7/8" x 3-1/8"	73 mm x 79 mm
2-3/8" x 3-3/4"	60 mm x 95 mm

# Discover The Dynabrade Difference!

Established in 1969, **Dynabrade, Inc.** is recognized as the **global leader** in the design and manufacturing of high-quality **Portable Abrasive Power Tools**. Utilized in every corner of the world, **Dynabrade** tools continually meet and exceed the needs of countless industries, by offering **The Dynabrade Difference**:

Watts 746 W

Bar

6.2 Bar

- > "MADE IN USA" proudly displayed on every Industrial Air Tool!
- LIFETIME WARRANTY on Industrial Air Tools made in USA!
- > SAME-DAY or NEXT-DAY Shipping on most USA Orders!
- > FREE ON-SITE Demonstrations by Application EXPERTS!
- > SYSTEMS Approach for Complete Solutions!
- > All of the above, PLUS:
  - Unmatched Marketing Materials
  - Personal, Professional Customer Service
  - Complete Service & Repair Program





# Dynabrade Catalog Guide

## **Explanation of Helpful Symbols and Information on Each Page**



#### **Tool Motion**

Dynabrade abrasive power tools move in a variety of patterns to suit virtually every type of application. Motion symbols are shown to illustrate the action produced by a specific tool.



#### "Add-On Cart"

At the upper right of every tool section, this is a handy guide to all related accessories. Here is your quickest route to the proper Contact Arms, Sanding Pads and more!



#### **Gearless Tool**

This symbol identifies a Dynabrade tool that operates with no gears. Gearless tools have fewer wearable parts. for reduced maintenance and less downtime. For more information. see page 51.

#### Accessorv **Cross-Reference**

Along with the "Add-On Cart," vital accessories are also identified on the tool, with corresponding page number for more information.

#### **Tab-Style Organization**

Easily find any product category at the outside edge of each page.

### **DvnaLocke**®

Air-Powered Dual-Action Sander

Combination Rotary and Random Orbital Sander

- 2,000 RPM DynaLocke® is truly "two tools in one," easily changing from a rotary Disc Sander to Random Orbital Sander with the flip of a switch. Ideal for metal applications; great on composite materials. Excellent for
- automotive work, such as paint stripping and blending. Also utilized for leveling glue seams on Corian® and other solid surfaces
- Switch is recessed within tool grip to prevent accidental engaging.



3/16" (5 mm) Dia. Orbit For Swirl-Free Finishes

#### Non-Vacuum

Model 58460 3" Diameter Includes 56087 Hook-Face Pad.

Model 58465 3-1/2" Diameter

· Includes 54313 Hook-Face Pad. Model 58430 5" Diameter

Includes 54325 Hook-Face Pad

Model 58435 6" Diameter Includes 54327 Hook-Face Pad.

#### Self-Generated Vacuum

- Self-Generated Vacuum models are ready for connection to optional portable dust collection system.
- Tool has 1-1/4" outside diameter vacuum port, allowing increased air flow. . Designed to vacuum in random orbital mode only

Model 58461 3" Diameter

Includes 56087 Hook-Face Pad.

Model 58466 3-1/2" Diameter

 Includes 54313 Hook-Face Pad. Model 58431 5" Diameter

. Includes 54326 Hook-Face Pad.

See page 231 for Dynabrade High-Quality Sanding Pads!





### **Abrasive Capacity**

Located directly below the "Add-On Cart," this distinctive shape identifies all abrasives compatible with the designated tools. Abrasive dimensions are expressed in inches and millimeters.




ee Page 219)

Corian is a trademark of DuPont

Tech Tip

Each Tech Tip offers a proven suggestion for operating your tool at peak efficiency. Tech Tips have been compiled through actual workplace experiences.



Model Number	Motor hp (W)	Motor RPM	Pad Dia. Inch (mm)	Sound Level	Maximum Air Flow SCFM (L/Min)	Hose I.D. Size Inch (mm)	Air Inlet Thread	Tool Thread	Weight Pound (kg)	Ler Inch		Height Inch (mm)
58460	.45 (336)	12,000	3 (76)	81 dB(A)	23 (651)	1/4 (6)	1/4" NPT	5/16"-24 Female	2.35 (1.0)	10-5/1	(263)	5-3/8 (137)
58461	.45 (336)	12,000	3 (76)	86 dB(A)	23 (651)	1/4 (6)	1/4" NPT	5/16"-24 Female	2.35 (1.0)	10-5/1	6 (263)	5-3/8 (137)
58465	.45 (336)	12,000	3-1/2 (89)	80 dB(A)	23 (651)	1/4 (6)	1/4" NPT	5/16"-24 Female	2.35 (1.0)	10-5/1	6 (263)	5-3/8 (137)
58466	.45 (336)	12,000	3-1/2 (89)	85 dB(A)	23 (651)	1/4 (6)	1/4" NPT	5/16"-24 Female	2.35 (1.0)	10-5/1	6 263)	5-3/8 (137)
58430	.45 (336)	12,000	5 (127)	82 dB(A)	23 (651)	1/4 (6)	1/4" NPT	5/16"-24 Female	2.7 (1.2)	11-1/1	6 (280)	5-1/8 (131)
58431	.45 (336)	12,000	5 (127)	82 dB(A)	23 (651)	1/4 (6)	1/4" NPT	5/16"-24 Female	2.6 (1.2)	11-1/1	6 (280)	5-1/8 (131)
58435	.45 (336)	12,000	6 (152)	82 dB(A)	23 (651)	1/4 (6)	1/4" NPT	5/16"-24 Female	2.8 (1.2)	11-1/2	2 (293)	5-1/8 (131)
58436	.45 (336)	12,000	6 (152)	85 dB(A)	23 (651)	1/4 (6)	1/4" NPT	5/16"-24 Female	2.7 (1.2)	11-1/2	(293)	5-1/8 (131)

Tune-Up Kit: No. 98220 (page 267) • Additional Specifications: Air Pressure 90 PSIG (6.2 Bar

166



#### **OR-Code**

Scan this code on your mobile device for instant viewing of Dynabrade tool videos and other mobile-formatted content! To download free QR-Code reader, visit:

www.mobile-barcodes.com/gr-code-software



#### **Portable Dust Collection System**

Dynabrade Self-Generated Vacuum Tools collect dust and debris through the tool's exhaust, eliminating the need for an external vacuum source. These tools require the use of a portable dust collection system (sold separately), as indicated by this photo. For all optional dust collection systems, see page 219.



# ABRASIVE BELT TOOLS

Dynafile®	10
Dynafile® II	13
.4 hp Dynafile® II	14
Vacuum Dynafile® II	15
Electric Dynafile® II	15
Mini-Dynafile® IT	18

Dynafile® III	20
Dynabelter®	24
Dynangle	27
Dynangle II	28
"Take-About" Sander	29
Systems & Solutions	30



# "The Original" $Dynafile^{\circ}$

### **Air-Powered Abrasive Belt Tool**



Model

14000

CONTACT ARMS
PAGE 11

COUPLER/PLUG PAGE 228 ACCESSORIES
PAGE 222

BENCH MOUNT PAGE 255

SEE PAGE 270

#### FOR ABRASIVE BELTS 1/8", 1/4", 1/2" wide x 24" long (3 mm, 6 mm, 13 mm x 610 mm)

The most recognized shape in

portable abrasive belt tools!

### The Best Tracking Abrasive Belt Tool in the World!

#### Model 14000 For 24" Long Belts

- World-famous Dynafile® replaces tedious hand filing and sanding. Grind, deburr, blend, polish, finish and more!
- Grind from contact wheel or platen pad.
   Finish and polish using slack of belt.
- For use on metal, plastic, fiberglass, composites, rubber, glass and stone.
- Tool includes 11218 Contact Arm for standard use.
   Also accepts a variety of additional Contact Arms (see pages 11-12).
- Motor easily adjusts to the most comfortable throttle lever position.
- Superior belt tracking permits use of 1/8", 1/4" or 1/2" wide x 24" long abrasive belts.
- Work in areas as small as 3/8" diameter.
- Lightweight composite belt guard allows quick and easy belt change!
- Hard and soft platen pads mount onto Contact Arms for heavy grinding or contour polishing (see page 29).



SEE the Dynafile® at Work!



Reach into areas as small as 3/8".



Clean and finish using non-woven nylon belts.



Arrows located on Dynafile® belt cover indicate abrasive belt direction. Grinding from the RETURN SIDE of the belt will greatly enhance tool performance and increase belt life.

#### 14010 Versatility Kit

- Includes 14000 Dynafile® with five popular Contact Arms, plus an assortment of abrasive belts, in durable case.
- Includes Contact Arms 11213, 11216, 11218, 11219 and 11231 (see page 11).
- USA Government National Stock Number 5130011263260.



Efficiently rework turbine blades with specialized contact arm.



Grind welds using belts as narrow as 1/8" wide.



Dynaswivel® air line connector is ideal for use with most air tools. It improves tool maneuverability, minimizes operator fatigue and extends hose life. (See page 223.)





Model	Motor	Motor	Sound	Abrasive Belt Size	Max. Air Flow	Max. SFPM	Weight	Length	Height
Number	hp (W)	RPM	Level	Inch (mm)	SCFM (L/Min)	(SM/Min)	Pound (kg)	Inch (mm)	Inch (mm)
14000	.5 (373)	20,000	77 dB(A)	1/8-1/2 (3-13) W x 24 (610) L	31 (878)	5,800 (1,768)	3.1 (1.4)	14.6 (371)	

Additional Specifications: Air Inlet Thread 1/4" NPT • Hose I.D. Size 3/8" (10 mm) • Air Pressure 90 PSIG (6.2 Bar)

Tune-Up Kit: No. 95600 (page 267)

# Dynafile® Contact Arms 🖟

## 4" to 14" Workable Reach

• All rubber Contact Wheels are 70 durometer, unless noted.



To maximize the life of 1/4" bearings or smaller, lower the operating air pressure to 45 PSIG (3.1 Bar) and run the motor at a lower RPM.

Part Number	Comments	Belt Size (W x L)	Contact Wheel Assembly (includes bearing and shaft)	Platen Pad (see page 29)
11178, 11179  11257: Custom-made. Specify length and contact wheel.	Up to 32" reach Enter slots as narrow as 3/8" Deburr 1/2" to 1" tubing	11178: 1/2" x 34" (9" reach) 11179: 1/2" x 34" (9" reach)	11178: 11068 Wheel (5/16" dia. steel) 11179: 11078 Wheel (5/8" dia. rubber)	None
11212	• 45 PSIG maximum • File round openings as small as 7/16"	1/4" x 24"	11066 5/16" dia. x 1/8" wide, steel	11034 1/4" wide; Thin
11213	45 PSIG maximum     See 11239 for heavy-duty version	1/2" x 24"	11068 5/16" dia. x 3/8" wide, steel	11027 1/2" wide; Thin
11214	Vork on contact wheel or platen pad	1/2" x 24"	11070 7/16" dia. x 3/8" wide, rubber	11025 1/2" wide; Soft
11215	• Enter 1/2" x 1/2" openings	1/4" x 24"	11072 7/16" dia. x 1/8" wide, brass	11034 1/4" wide; Thin
11216	• Enter 5/16" x 3/4" openings	1/4" x 24"	11074 5/8" dia. x 1/8" wide, rubber	11032 1/4" wide; Soft
11217	Enter channels as narrow as 9/16"	1/2" x 24"	11076 7/16" dia. x 3/8" wide, steel	11027 1/2" wide; Thin
11218	Standard on     Model 14000     See 11228 for     heavy-duty version	1/2" x 24"	11078 5/8" dia. x 3/8" wide, rubber	11025 1/2" wide; Soft
11219, 11252	No platen due to offset design Ideal for slack polishing; also grinding radiuses	1/4" or 1/2" x 24"	11219: 11080 Wheel, 1" dia. x 3/8" wide, 70 duro 11252: 11093 Wheel, 1" dia. x 3/8" wide, 40 duro (Both wheels radiused rubber)	None
11228	Heavy-duty steel     Optional 11028     Steel Platen available     for grinding	1/2" x 24"	11078 5/8" dia. x 3/8" wide, rubber	11025 1/2" wide; Soft
11231	See 11243 for heavy-duty version	1/2" x 24"	11084 3/4" dia. x 1/2" wide, rubber	11135 1/2" wide; Hard
"V" Shaped Wheel	<ul> <li>For 1/8" wide belts</li> <li>No platen due to offset design</li> <li>Grind corners, strap polish</li> </ul>	1/8" or 1/4" x 24"	11086 1" dia. x 3/8" wide, 90 duro, tapered urethane	None
11234	Deburrs both edges of workpiece simultaneously     Contact wheels adjust for material 1/8" to 5/8" thick	1/2" x 34"	11080 (two) 1" dia. x 3/8" wide, rubber	None

# **Dynafile® Contact Arms**

### 4" to 14" Workable Reach



11240   9" workable reach   1/2" x 34"   11078   5/8" dia. x 3/8" wide, rubber   1/2" wide   1/2" x 34"   11074   5/8" dia. x 3/8" wide, rubber   1/2" wide   1/2" x 34"   11074   5/8" dia. x 3/8" wide, rubber   1/4" wide   1/4" x 34"   11074   5/8" dia. x 1/8" wide, rubber   1/4" wide   1/4" x 34"   11074   1/4" wide   1/4" wide   1/2" x 24"   11084   3/4" dia. x 1/2" wide, rubber   1/2" wide   1/2" x 34"   11078	Part Number	Comments	Belt Size (W x L)	Contact Wheel Assembly (includes bearing and shaft)	Platen Pad (see page 29)
Heavy-duty steel		<ul> <li>For use on turbine blades</li> <li>Reach areas as small as 5/16" wide</li> </ul>	1/4" x 24" 11238:	wide, steel wheel 11238: 1/4" dia. x 3/8" wide, steel (Consists of three 11051	None
Optional 11024 Steel   Fide Platen Pad available   Si/8" dia. x 3/8" wide, rubber   1/2" x 24"   11078   11025   1/2" x 24"   11078   11025   1/2" x 24"   11078   1	11239	<ul> <li>Heavy-duty steel</li> </ul>	1/2" x 24"		1/2" wide;
11243	11240	Optional 11024 Steel	1/2" x 34"		1/2" wide;
### Stroke Sander Arm    11244, 11245   11078   11078   11025   11258   11258   11261   11261   11078	11241	• 9" workable reach	1/4" x 34"		1/4" wide;
Optional 11024 Steel Platen Pad available   1/2" x 44"   1/2" x 44"   1/2" wide, rubber   1/2" wide Soft   1/2" x 44"   1/4" x 44"	11243	<ul> <li>Grind over contact</li> </ul>	1/2" x 24"		1/2" wide;
deep slots or narrow grooves  11255 Cross Bow Arm  • I.D. polish, deburr or ream with one 180° wrist turn • Deburr leading radius of 1" to 4" round openings • Great for pipe fitters  • Blend stainless steel  1/2" x 24"  11078 5/8" dia. x 3/8" wide, rubber 1/2" wide	11244, 11245	Optional 11024 Steel	1/2" x 44" 11245:		1/2" wide;
Cross Bow Arm  ream with one 180° wrist turn  Debury leading radius of 1" to 4" round openings Great for pipe fitters  Blend stainless steel  1/2" x 24"  11078 5/8" dia. x 3/8" wide, rubber 1/2" wide, rubber 1/		deep slots or narrow		2-1/8" to 4-3/4" diameter	
Stroke Sander Arm  5/8" dia. x 3/8" wide, rubber 11/2" wide soft  11261  "The Banana Arm"  • For in-line scratch pattern  • For flat grinding using platen at or near corners and edges of large radiuses • Contact wheel is offset to prevent gouging  • Guide Wheels prevent undercutting • Removes raised material within .020" or less  5/8" dia. x 3/8" wide, rubber 11/2" wide soft 11078  11078  5/8" dia. x 3/8" wide, rubber 11/2" wide soft 11/2" wi	The state of the s	ream with one 180° wrist turn • Deburr leading radius of 1" to 4" round openings	1/2" x 34"		None
#The Banana Arm"  pattern  For flat grinding using platen at or near corners and edges of large radiuses Contact wheel is offset to prevent gouging  • Guide Wheels prevent undercutting Removes raised material within .020" or less  1/2" x 24"  11078 5/8" dia. x 3/8" wide, rubber  1/2" wide wide, rubber  1/2" wide wide, rubber  1/2" x 24" 60 to 80 grit  1/2" x 24" 60 to 80 grit 60 to 80 grit		Blend stainless steel	1/2" x 24"	5/8" dia. x 3/8" wide, rubber 11076	1/2" wide;
Offset Arm  platen at or near corners and edges of large radiuses Contact wheel is offset to prevent gouging  Guide-Cut Arm  platen at or near corners and edges of large radiuses Contact wheel is offset to prevent gouging  Guide wheels prevent undercutting Removes raised material within .020" or less  S/8" dia. x 3/8" wide, rubber  1/2" wid Hard  1/2" x 24" 60 to 80 grit S/8" dia. x 3/8" wide, rubber			1/2" x 24"		11132 1/2" wide
Guide-Cut Arm  undercutting Removes raised material within .020" or less  60 to 80 grit 5/8" dia. x 3/8" wide, rubber		platen at or near corners and edges of large radiuses • Contact wheel is offset	1/2" x 24"		1/2" wide;
		undercutting Removes raised material within .020" or less			None
• Grind over contact wheel or platen • Heavy-duty applications  1/2" x 24"  11078  5/8" dia. x 3/8" wide, rubber 1/2" wi	11312	wheel or platen	1/2" x 24"		1/2" wide;

# **Dynafile® II**

### **Air-Powered Abrasive Belt Tool**



CONTACT ARMS PAGE 16

COUPLER/PLUG PAGE 228 ACCESSORIES
PAGE 222

BENCH MOUNT PAGE 255

# Reach Normally Inaccessible Areas

 Grind, deburr, blend and polish, on metal, plastic, fiberglass, composites, rubber, glass and more. Grind from contact wheel or platen pad; finish and polish using slack of belt.

- Lightweight, ergonomic 7° offset design. Grinding head pivots 360° for securing in most efficient position.
- Belt guard easily detaches for quick abrasive change; simple belt tracking adjustment knob.

#### Model 40320 For 18" Long Belts

- Includes 11206 Contact Arm for 3/4" wide x 18" long belts (see page 16).
- USA Government National Stock Number 3419015023640.

#### Model 40335 For 18" Long Belts

- Includes 11203 Contact Arm for 1/2" wide x 18" long medium non-woven nylon belt (78020).
- Excellent for setting grain lines, achieving consistent satin finish on metals, removing oxide and weld discoloration.

#### Model 40381 Slow Speed, For 18" Long Belts

- 1,500 SFPM. Slow speed ensures longer belt life when working on titanium and other exotic materials.
- Includes 11206 Contact Arm for 3/4" wide x 18" long belts (see page 16).

#### Model 40326 For 20-1/2" Long Belts

 Includes 11287 Contact Arm for 5/8" or 3/4" wide abrasive belts. (11287 is only arm that accepts 20-1/2" long belts.)

#### 40321 Versatility Kit

- Includes 40320 Dynafile® II with 11206 Contact Arm, plus additional 11203 and 11204 Contact Arms. Also includes eight popular abrasive belts, three platen pads, 50010 Collet (1/4") for Die Grinder use, plus 95262 and 95281 Wrenches. All contained in a durable carrying case.
- USA Government National Stock Number 5130012794907.

#### 40324 Versatility Kit *Metric*

 Includes 40320 Dynafile® II with 11206 Contact Arm, plus additional 11203 and 11320 Contact Arms. Also includes eight popular abrasive belts, three platen pads, 50015 Collet (6 mm) for Die Grinder use, plus 95262 and 95281 Wrenches. All contained in a durable carrying case.





Optional 11200 Stroke Sander Arm leaves in-line scratch pattern.

Slack of abrasive belt is used to efficiently polish radiused area.



Dynafile® II easily converts to a Die Grinder with optional 50010 Collet (1/4") or 50015 Collet (6 mm). To convert to a Drill, order 53032 Chuck (1/4").



Model Number	Motor hp (W)	Motor RPM	Sound Level	Abrasive Belt Size Inch (mm)	Max. Air Flow SCFM (L/Min)	Max. SFPM (SM/Min)	Weight Pound (kg)	Length Inch (mm)	Height Inch (mm)
40320	.5 (373)	20,000	80 dB(A)	1/8-3/4 (3-19) W x 18 (457) L	28 (793)	4,550 (1,382)	2.5 (1.1)	14-1/4 (362)	4-7/8 (124)
40326	.5 (373)	20,000	80 dB(A)	1/8-3/4 (3-19) W x 20-1/2 (521) L	28 (793)	4,550 (1,382)	2.5 (1.1)	14-1/4 (362)	4-7/8 (124)
40335	.5 (373)	20,000	80 dB(A)	1/8-3/4 (3-19) W x 18 (457) L	28 (793)	4,550 (1,382)	2.5 (1.1)	14-1/4 (362)	4-7/8 (124)
40381	.4 (298)	5,000	82 dB(A)	1/8-3/4 (3-19) W x 18 (457) L	24 (680)	1,500 (457)	2.8 (1.2)	15-1/2 (394)	5-3/4 (146)

Additional Specifications: Air Inlet Thread 1/4" NPT • Hose I.D. Size 3/8" (10 mm) • Air Pressure 90 PSIG (6.2 Bar)

Tune-Up Kits: Models 40320, 40326, 40335 - No. 96044; Model 40381 - No. 96174 (page 267)

# **.4 hp Dynafile® II**

### **Air-Powered Abrasive Belt Tool**



**CONTACT ARMS PAGE 16** 

**COUPLER/PLUG PAGE 228** 

**ACCESSORIES PAGE 222** 

**BENCH MOUNT** 

### Lightweight, Low Profile Version of Dynafile® II

 .4 hp Dvnafile® II adds a lightweight, compact variation to Dynabrade's famous Abrasive Belt Tool line. The optimal low profile belt tool for working in tight areas!

- Grind, deburr, blend, finish and polish. Grind from contact wheel or platen pad; finish and polish using slack of belt.
- For use on metal, plastic, fiberglass, composites, glass and more.
- Compact, low profile housing allows easy access in tight spots and previously inaccessible areas.
- Grinding head pivots 360° for additional flexibility.
- Ergonomic 7° offset handle.
- Robust .4 hp air motor serves up ample power.
- · Lightweight tool design minimizes operator fatigue and increases efficiency.
- · Belt guard easily detaches for quick abrasive change; simple belt tracking adjustment knob.

#### Model 40352 For 18" Long Belts

 Includes 11203 Contact Arm, for coated abrasive belts 1/2" wide x 18" long (see page 16).

#### Model 40353 For 18" Long Belts

- Includes 11203 Contact Arm for 1/2" wide x 18" long medium non-woven nylon belt (78020).
- · Excellent for setting grain lines, achieving consistent satin finish on a variety of metals, and removing oxide and weld discoloration.
- 40375 Rubber Drive Wheel minimizes non-woven nylon belt slippage.



Arrows located on Dynafile® II belt cover indicate abrasive belt direction. Grinding from the RETURN SIDE of the belt will greatly enhance tool performance and increase belt life.



Low Profile Design



Dynafile®  $I\!I$  easily converts to a Die Grinder with optional 50010 Collet (1/4") or 50015 Collet (6 mm). To convert to a Drill, order 53032 Chuck (1/4").



.4 hp Dynafile® II is ideal for deburring and finishing in tight areas.



Optional 11204 Contact Arm offers ability to grind into contours.



Optional offset Contact Arm allows belt to conform to a variety of contours.



Clean and finish using non-woven nvion belts.



Dynaswivel® air line connector is ideal for use with most air tools. It improves tool maneuverability, minimizes operator fatigue and extends hose life. (See page 223.)



Model Number	Motor hp (W)	Motor RPM	Sound Level	Abrasive Belt Size Inch (mm)	Max. Air Flow SCFM (L/Min)	Max. SFPM (SM/Min)	Weight Pound (kg)	Length Inch (mm)	Height Inch (mm)
40352	.4 (298)	25,000	79 dB(A)	1/8 - 3/4 (3 - 19) x 18 (457)	22 (626)	5,730 (1,747)	1.9 (.86)	14 (356)	4-1/8 (105)
40353	.4 (298)	25,000	79 dB(A)	1/8 - 3/4 (3 - 19) x 18 (457)	22 (626)	5,730 (1,747)	1.9 (.86)	14 (356)	4-1/8 (105)

Additional Specifications: Air Inlet Thread 1/4" NPT • Hose I.D. Size 3/8" (10 mm) • Air Pressure 90 PSIG (6.2 Bar)

Tune-Up Kit: No. 96074 (page 267)

# Vacuum Dynafile® II

### **Air-Powered Abrasive Belt Tool**



CONTACT ARMS
PAGE 16

COUPLER/PLUG PAGE 228 ACCESSORIES
PAGE 222

BENCH MOUNT PAGE 255

#### Vacuum While You Work!

#### Model 40330

- Includes 11206 Contact Arm for 3/4" wide x 18" long abrasive belts.
- Excellent for grinding, deburring, finishing and polishing.
- Highly portable vacuum system works on tool's exhaust.



FOR ABRASIVE BELTS
1/8", 1/4", 3/4" wide x 18" long
(3 mm, 6 mm, 19 mm x 457 mm)
SEE PAGE 270

- Includes self-contained "bag-within-bag" dust collection system. 54288 "bag-within-bag" system also sold separately.
- Air line is joined to exhaust hose for superb maneuverability.

Model Number	Motor hp (W)	Motor RPM	Sound Level	Abrasive Belt Size Inch (mm)	Max. Air Flow SCFM (L/Min)	Max. SFPM (SM/Min)	Weight Pound (kg)	Length Inch (mm)	Height Inch (mm)
40330	.5 (373)	20,000	93 dB(A)	1/4-3/4 (6-19) W x 18-24 (457-610) L	28 (793)	4,550 (1,382)	2.5 (1.1)	14-1/4 (362)	5 (127)

Additional Specifications: Air Inlet Thread 1/4" NPT • Hose I.D. Size 3/8" (10 mm) • Air Pressure 90 PSIG (6.2 Bar) Tune-Up Kit: No. 96044 (page 267)

# **Electric Dynafile**® **II**

#### **Electric-Powered Abrasive Belt Tool**



CONTACT ARMS PAGE 16

> ADAPTER PAGE 16

**FOR ABRASIVE BELTS** 

1/8", 1/4", 3/4" wide x 18" long (3 mm, 6 mm, 19 mm x 457 mm) SEE PAGE 270

#### Electric Version of World-Famous Abrasive Belt Tool

- Electric Dynafile® II runs coated abrasive and non-woven nylon belts, and is ideal for countless applications on metal, plastic, etc.
- Grind with contact wheel or platen pad.
   Finish and polish using slack of belt.
- Accepts over 20 Contact Arms (see page 16), for belts 1/8" to 3/4" wide x 18" long.
- · Comfortable switch with "lock on" feature.
- Easily accessible brushes for guick replacement.
- Sanding head pivots 360°, for working in previously inaccessible areas.
- Reversible side handle for operator comfort.
- Tool is double-insulated for safety, and includes electric cord,
   8 feet in length.

#### Model 40610 120 V (AC), 11,000 RPM Model 40615 220 V (AC), 11,000 RPM

• Each tool includes 11203 Contact Arm, for abrasive belts 1/2" wide by 18" long.

#### 40611 Versatility Kit 120 V (AC) 40616 Versatility Kit 220 V (AC)

 Includes Electric Dynafile® II with 11203 Contact Arm, and two additional arms (11202 and 11204). Also includes eight abrasive belts of various grits, and an assortment of platen pads. All items contained in a durable carrying case.



Model 40610 - 120 V (AC) Model 40615 - 220 V (AC)



Model Number	Motor RPM	Maximum Watts Out	Abrasive Belt Size Inch (mm)	Voltage	Current Amps	Phase	Frequency	Weight Pound (kg)	Length Inch (mm)	Height Inch (mm)
40610	11,000	680	1/4-3/4 (6-19) W x 18-24 (457-610) L	120 V (AC)	6	1	50/60 Hz	5 (2.3)	19 (483)	5-1/2 (140)
40615	11,000	680	1/4-3/4 (6-19) W x 18-24 (457-610) L	220 V (AC)	3,4	1	50/60 Hz	5 (2.3)	19 (483)	5-1/2 (140)

# **Dynafile® II Contact Arms**



Optional 40078 Adapter allows use of 24" long belts. Extends reach to 7" when used with standard contact arms

# For Air and Electric Models - 4" to 17" Workable Reach

Part Number	Comments	Belt Size (W x L)	Contact Wheel Assembly (includes bearing and shaft)	Platen Pad (see page 29)
11200	Work on broad areas     Leave in-line scratch     Blend spot welds	1/2" x 18"	11088 5/8" dia. x 3/8" wide, rubber	11025 1/2" wide; Soft
11201	45 PSIG maximum     Enter channels as small as 7/16"	1/2" x 18"	11068 5/16" dia. x 3/8" wide, steel	11027 1/2" wide; Thin
11202	Enter 5/16" x 3/4"     openings	1/4" x 18"	11074 5/8" dia. x 1/8" wide, rubber	11032 1/4" wide; Soft
11203 Order 11312 for heavy-duty version.	Standard on Models     40335, 40610 and     40615     Grind over contact     wheel or platen	1/2" x 18"	11078 5/8" dia. x 3/8" wide, rubber	11025 1/2" wide; Soft
11204, 11305	Unique offset design     Strap polishing is easy with this arm	1/8", 1/4" or 1/2" x 18"	11204: 11080 Wheel, 1" dia. x 3/8" wide, 70 duro 11305: 11093 Wheel, 1" dia. x 3/8" wide, 40 duro (Both wheels radiused rubber)	None
11206 Order 11326 for heavy-duty version.	• Standard on Models 15400, 40320, 40330 and 40381	5/8" or 3/4" x 18"	11282 3/4" dia. x 5/8" wide, rubber	11109 3/4" wide; Hard
11220, 11300, 11301, 11341	45 PSIG maximum     Offset design and miniature contact wheels     2" strap polish in offset area; polish turbine blades and other contours	11220: 5/8" or 3/4" x 18" All Others: 1/2" x 18"	11220: 11352 5/16" dia. x 5/8" wide, steel 11300: 11332 1/4" dia. x 3/8" wide, steel 11301: 11068 5/16" dia. x 3/8" wide, steel 11341: 11342	None None None
11280	Grind corners, enter grooves, strap polish     "V" shape wheel	1/8" or 1/4" x 18"	5/16" dia. x 3/8" wide, rubber  11086 1" dia. x 3/8" wide, urethane, tapered	None
11286	Optional 11024 Steel     Platen Pad available     6-3/4" workable reach	1/2" x 24"	11078 5/8" dia. x 3/8" wide, rubber	11025 1/2" wide; Soft
11287	Standard on Model 15401 and 40326 Grind on wheel or platen 5-1/4" reach	5/8" or 3/4" x 20-1/2"	11282 3/4" x 5/8" wide, rubber	11109 3/4" wide; Hard

# Dynafile® II Contact Arms



Optional 40078 Adapter allows use of 24" long belts. Extends reach to 7" when used with standard contact arms

# For Air and Electric Models - 4" to 17" Workable Reach

Part Number	Comments	Belt Size (W x L)	Contact Wheel Assembly (includes bearing and shaft)	Platen Pad (see page 29)
11304 "The Banana Arm"  USA Government National Stock No. 5130012769560	Work on broad areas; levels in-line scratch; blend stainless	1/2" x 18"	11078 5/8" dia. x 3/8" wide, rubber	11132 1/2" wide; Hard
11312	Heavy-duty steel     Grind over contact     wheel or platen	1/2" x 18"	11078 5/8" dia. x 3/8" wide, rubber	11025 1/2" wide; Soft
11314	• 45 PSIG maximum • File round openings as small as 7/16"	1/4" x 18"	11066 5/16" dia. x 1/8" wide, steel	11034 1/4" wide; Soft
11320 Offset Arm	<ul> <li>For flat grinding using platen at or near corners and edges of large radius round</li> <li>Contact wheel is offset to prevent gouging</li> </ul>	1/2" x 18"	5/8" dia. x 3/8" wide, rubber	11026 1/2" wide; Hard
11321	45 PSIG maximum     Work on contact wheel or platen pad	1/2" x 18"	11070 7/16" dia. x 3/8" wide, rubber	11025 1/2" wide; Soft
11322	Guide-cut     Removes raised material within .020" or less without undercutting	1/2" x 18" 60 to 80 grit	11090 5/8" dia. x 3/8" wide, rubber	None
11325	For flat grinding and heavy stock removal	1/2" x 18"	11078 5/8" dia. x 3/8" wide, rubber	11024 Steel Platen
11329	Extra length arm     17" workable reach	1/2" x 44"	11078 5/8" dia. x 3/8" wide, rubber	11025 1/2" wide; Soft
11330	• Enter 1/2" x 1/2" openings	1/4" x 18"	11072 7/16" dia. x 1/8" wide, brass	11034 1/4" wide; Thin
11337	Enter channels as narrow as 9/16"	1/2" x 18"	11076 7/16" dia. x 3/8" wide, steel	11027 1/2" wide; Thin
11350	45 PSIG maximum     Excellent for cleaning oxide off electrical bus bars     Arm has a 12" workable reach	3/4" x 34"	11352 5/16" dia. x 5/8" wide, steel	Optional 3/4" wide
11360	Unique offset design     Grind over contact     wheels or strap polish	1/2" x 18"	11078 5/8" dia. x 3/8" wide, rubber	None

# **Mini-Dynafile® II**

### **Air-Powered Abrasive Belt Tool**



**CONTACT ARMS PAGE 19** 

**COUPLER/PLUG PAGE 228** 

**ACCESSORIES PAGE 222** 

**BENCH MOUNT PAGE 255** 

### **FOR ABRASIVE BELTS**

# 1/8", 1/4", 1/2" wide x 12" long (3 mm, 6 mm, 13 mm x 305 mm)

SEE PAGE 270

# Model 15003 For 12" Long Belts

• Tool includes 15026 Contact Arm for 1/2" wide x 12" long abrasive belts and 15118 Drive Wheel. (See page 19 for additional Contact Arms.)

Ideal for Strap Polishing and Working in Narrow Openings

- Lightweight ergonomic design handle features 7° offset.
- · Multi-position grinding head pivots 360°.
- · Rear exhaust tool directs some air to front, to cool abrasive belt while running.
- · Belt guard easily detaches for quick abrasive change; simple belt tracking adjustment knob.







· For added versatility, tool can be easily converted to Die Grinder with optional 01644 (1/4") Threaded Collet Insert.



 40378 Rubber Drive Wheel may be ordered separately, for efficient use with optional non-woven nylon belts.

#### 15006 Versatility Kit

- 15003 Tool (15118 Drive Wheel) with 15026 Contact Arm for 1/2" wide x 12" long abrasive belts. Also includes 15028 and 15030 Arms. (See page 19 for all Contact Arms.)
- Includes 01644 Threaded Collet Insert to easily convert tool to 1/4" Die Grinder.
- Assorted coated and non-woven nylon belts; durable carrying case.





Ideal for blending stainless steel and grinding right angle welds.



Effective for finishing and deburring within narrow openings.



Clean and finish using non-woven nylon belts.



Finish rough-cut edges quickly and efficiently.



Model	Motor	Motor	Sound	Abrasive Belt Size	Max. Air Flow	Max. SFPM	Weight	Length	Height
Number	hp (W)	RPM	Level	Inch (mm)	SCFM (L/Min)	(SM/Min)	Pound (kg)	Inch (mm)	Inch (mm)
15003	.4 (298)	25,000	80 dB(A)	1/8-1/2 (3-13) W x 12 (305) L	20 (566)	4,890 (1,486)	1.8 (.8)	11-3/4 (298)	3-1/2 (89)

Additional Specifications: Air Inlet Thread 1/4" NPT • Hose I.D. Size 1/4" (6 mm) • Air Pressure 90 PSIG (6.2 Bar)

# Mini-Dynafile® II Contact Arms 3" Workable Reach; Exclusive to Mini-Dynafile® II

Part Number	Comments	Belt Size (W x L)	Contact Wheel Assembly (includes bearing and shaft)	Platen Pad (see page 29)
15025, 15028	No platen due to offset design     Grind radiuses     Offset for slack polishing	1/4" or 1/2" x 12"	15025: 11093 Wheel, 1" dia. x 3/8" wide, 40 duro rubber 15028: 11080 Wheel, 1" dia. x 3/8" wide, 70 duro rubber	None
15026	Standard on Model 15003     Grind corners, enter grooves	1/2" x 12"	11078 5/8" dia. x 3/8" wide, rubber	11026 1/2" wide; Hard
15027	Sand on both sides of arm     Enter confined areas as small as 1/4"	1/4" x 12"	11074 5/8" dia. x 1/8" wide, rubber	11033 1/4" wide; Hard
15029	Grind corners, enter grooves and strap polish	1/8" x 12"	11086 1" dia. x 3/8" wide, urethane	None
15030	• 45 PSIG maximum • Enter channels as narrow as 7/16"	1/2" x 12"	11068 5/16" dia. x 3/8" wide, steel	11027 1/2" wide; Thin
15031	45 PSIG maximum     Work on contact wheel or platen pad	1/2" x 13"	11070 7/16" dia. x 3/8" wide, rubber	11027 1/2" wide; Thin
15032	45 PSIG maximum     Grind, blend and polish turbine blades	1/2" x 12"	11332 1/4" dia. x 3/8" wide, steel	None
15033	45 PSIG maximum     Grind, polish turbine blades and other contours	1/4" x 12"	11342 5/16" dia. x 3/8" wide, rubber	None

# **Dynafile® III**

#### **Air-Powered Abrasive Belt Tool**



CONTACT ARMS
PAGE 22

COUPLER/PLUG PAGE 228 ACCESSORIES PAGE 222

BENCH MOUNT PAGE 255

Excellent for Grinding Welds, Blending and Deburring

Model 15300 For 18" Long Belts

- Dynafile® III Abrasive Belt Tool offers all the versatility of our world-famous Dynafile® II, while serving up more power (.7 hp / 522 W) for faster material removal.
- Tool includes high-efficiency Rubber Drive Wheel, ideal for use with all abrasive belts.
- Includes 15350 Contact Arm for 1" wide x 18" long belts (see page 23).
- Tool grinding head pivots 360°.
- Soft grip handle assembly allows operator to apply additional force to contact wheel. Handle also offers enhanced control and maneuverability.
- Optional safety-lock throttle lever is available.





Several Dynafile® III Contact Arms serve a dual purpose. These Arms are REVERSIBLE to allow for platen sanding OR strap polishing. (See page 22.)



Dynafile® II Contact Arms may also be used with Dynafile® III. (See page 16.)



Utilized for blending scratch patterns and grinding right angle welds.



15350 Contact Arm with serrated wheel allows aggressive removal.

### **15302 Versatility Kit**

 Includes 15300 Dynafile® III with 15321, 15350 and 15357 Contact Arms (see page 23), plus assortment of abrasive belts, spare 15336 Drive Wheel, wrenches and hex keys, all in durable carrying case.



Dynaswivel® air line connector is ideal for use with most air tools. It improves tool maneuverability, minimizes operator fatigue and extends hose life. (See page 223.)





Model	Motor	Motor	Sound	Abrasive Belt Size	Max. Air Flow	Max. SFPM	Weight	Length	Height
Number	hp (W)	RPM	Level	Inch (mm)	SCFM (L/Min)	(SM/Min)	Pound (kg)	Inch (mm)	Inch (mm)
15300	.7 (522)	20,000	87 dB(A)	1/4-1 (6-25) W x 18 (457) L	32 (906)	4,550 (1,382)	3.5 (1.6)	14-1/4 (362)	

Additional Specifications: Air Inlet Thread 1/4" NPT • Hose I.D. Size 3/8" (10 mm) • Air Pressure 90 PSIG (6.2 Bar)

# **Dynafile**® **III**

### **Air-Powered Abrasive Belt Tool**



CONTACT ARMS
PAGE 22

COUPLER/PLUG PAGE 228 ACCESSORIES
PAGE 222

BENCH MOUNT PAGE 255

FOR ABRASIVE BELTS
1/4", 1/2", 3/4", 1" wide x 18" long,
(6 mm, 13 mm, 19 mm, 25 mm x 457 mm)
SEE PAGE 270

#### **Lightweight Models With Popular Contact Arms**

- Dynafile® III Abrasive Belt Tool offers all the versatility
  of our world-famous Dynafile® II, while serving up more
  power (.7 hp / 522 W) for faster material removal.
- Models 15400, 15401 and 15420 do not include side handle, reducing tool weight and allowing greater maneuverability. (53163 side handle is available as an option.)
- All models include high-efficiency Rubber Drive Wheel, ideal for use with all abrasive belts.
- Tool grinding head pivots 180°.

#### Model 15400 For 18" Long Belts

 Includes 11206 Contact Arm for belts 5/8" or 3/4" wide x 18" long (see page 22).

#### Model 15401 For 20-1/2" Long Belts

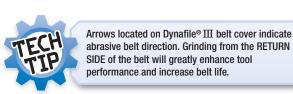
• Includes 11287 Contact Arm for belts 5/8" or 3/4" wide x 20-1/2" long (see page 22).

#### Model 15360 For 24" Long Belts

- Includes 15368 Contact Arm with extended reach, for belts 1/4" to 1" wide x 24" long (see page 23).
- Extended reach is ideal for use on concave areas of large turbine blades, and many other applications.
- Soft grip handle assembly allows operator to apply additional force to contact wheel. Handle mounts in three positions, providing enhanced control and maneuverability.

#### Model 15420 For 24" Long Belts

- Includes 11702 Contact Arm with unique 4" diameter wheel (see page 22), for grinding or blending right angle welds and fillet welds. Contact Arm includes hand guide for additional control. Saves time and reduces costs!
- · Grinds corner welds with no undercutting.
- Tool accepts belts 24" long, in widths of 1/4" or 1/2".






15400 Dynafile® III allows finishing and deburring in restricted areas.



15420 tool (below) includes unique 11702 Contact Arm with hand guide.



Model Number	Motor hp (W)	Motor RPM	Sound Level	Abrasive Belt Size Inch (mm)	Max. Air Flow SCFM (L/Min)	Max. SFPM (SM/Min)	Weight Pound (kg)	Length Inch (mm)	Height Inch (mm)
15360	.7 (522)	23,000	91 dB(A)	1 (25) W x 24 (610) L	34 (906)	4,550 (1,382)	3.35 (1.52)	12-3/4 (324)	7-1/8 (181)
15400	.7 (522)	20,000	87 dB(A)	5/8 (16) or 3/4 (19) W x 18 (457) L	32 (906)	4,550 (1,382)	2.5 (1.1)	14-1/4 (362)	4-7/8 (124)
15401	.7 (522)	20,000	87 dB(A)	5/8 (16) or 3/4 (19) W x 20.5 (521) L	32 (906)	4,550 (1,382)	2.5 (1.1)	15-1/2 (394)	4-7/8 (124)
15420	.7 (522)	20,000	87 dB(A)	1/4 (6) or 1/2 (13) W x 24 (610) L	32 (906)	4,550 (1,382)	2.5 (1.1)	14 (356)	4-7/8 (124)

Additional Specifications: Air Inlet Thread 1/4" NPT • Hose I.D. Size 3/8" (10 mm) • Air Pressure 90 PSIG (6.2 Bar)

Tune-Up Kits: No. 96233 (page 267)

# **Dynafile® III Contact Arms**

# 4" to 6-3/4" Workable Reach

Part Number	Comments	Belt Size (W x L)	Contact Wheel Assembly (includes bearing and shaft)	Platen Pad (see page 29)
11200	Work on broad areas     Leave in-line scratch     Blend stainless	1/2" x 18"	11088 5/8" dia. x 3/8" wide, rubber	11025 1/2" wide; Soft
11203	Standard on Models     40335 and 40610     Grind over contact     wheel or platen     Order 11312 for     heavy-duty, or 11325     for steel platen version	1/2" x 18"	11078 5/8" dia. x 3/8" wide, rubber	11025 1/2" wide; Soft
11204, 11305	Unique offset design     Strap polishing is easy with this arm	1/8", 1/4" or 1/2" x 18"	11204: 11080 Wheel, 1" dia. x 3/8" wide, 70 duro, radiused rubber 11305: 11093 Wheel, 1" dia. x 3/8" wide, 40 duro, radiused rubber	None
11206	Standard on Models     15400, 40320     and 40330     Order 11326 for     heavy-duty steel     construction version	5/8" or 3/4" x 18"	11282 3/4" dia. x 5/8" wide, rubber	11109 3/4" wide; Hard
11286	Optional 11024 Steel     Platen Pad available     6-3/4" workable reach	1/2" x 24"	11078 5/8" dia. x 3/8" wide, rubber	11025 1/2" wide; Soft
11287	• Standard on Models 15401 and 40326 • Grind on wheel or platen • 5-1/4" reach	5/8" or 3/4" x 20-1/2"	11282 3/4" dia. x 5/8" wide, rubber	11109 3/4" wide; Hard
11320 Offset Arm	<ul> <li>For flat grinding using platen at or near corners and edges of large radius round</li> <li>Contact wheel is offset to prevent gouging bus bars</li> </ul>	1/2" x 18"	11078 5/8" dia. x 3/8" wide, rubber	11026 1/2" wide; Hard
For use on 15420 Dynafile® III only (see page 21)	Perfectly designed to reach up to 2" in a channel Great for use with scalloped edge abrasives, blending weld seams	1/4" or 1/2" x 24"	11638 70 durometer 4" dia. x 1/2" wide, radiused rubber	None

# **Dynafile® III Contact Arms**

### 4" to 6-3/4" Workable Reach

Part Number	Comments	Belt Size (W x L)	Contact Wheel Assembly (includes bearing and shaft)	Platen Pad (see page 29)
15321	For flat grinding using platen pad	1" x 18"	15320 3/4" dia. x 7/8" wide, rubber	15323 1" wide; Soft
15326	Allows for longer reach     Grind using platen pad	1" x 24"	15320 3/4" dia. x 7/8" wide, rubber	15323 1" wide; Soft
15350	Standard on Model     15300     Reversible arm - arm     can be flipped to allow     for platen sanding or     strap polishing	1" x 18"	15349 90 durometer 2" dia. x 1" wide, rubber	15323 1" wide; Soft
15351	Reversible arm - arm can be flipped to allow for platen sanding or strap polishing	1" x 18"	15348 70 durometer 2" dia. x 1" wide, rubber	15323 1" wide; Soft
15356	Reversible arm - arm can be flipped to allow for platen sanding or strap polishing	1" x 18"	15346 40 durometer 2" dia. x 5/8" wide, rubber	15323 1" wide; Soft
15357	Reversible arm - arm can be flipped to allow for platen sanding or strap polishing     "V" shape wheel	1" x 18"	15347 2" dia. x 1" wide, rubber	15323 1" wide; Soft
15368	Standard on     Model 15360     Allows for longer reach     Grind using wheel     surface	1" x 24"	15359 70 durometer 1" dia. x 1" wide, serrated rubber	None
15375	Great for strap polishing	1" x 24"	15348 70 durometer 2" dia. x 1" wide, rubber	None

# **Dynabelter**®

### **Air-Powered Abrasive Belt Tool**



CONTACT ARMS
PAGE 26

COUPLER/PLUG PAGE 228 ACCESSORIES
PAGE 222

BENCH MOUNT PAGE 255

FOR ABRASIVE BELTS 1", 2" wide x 30" long (25 mm, 51 mm x 762 mm) SEE PAGE 272

#### For Weld Grinding, Blending and Finishing on Metal and Other Surfaces

- Dynabelter® is ideal for work on ferrous and non-ferrous metals, wood, plastic, stone and composites.
- Uses include grinding cylinders, deburring castings, cleaning welds and fabricating metals.
- Also excellent for polishing tubing, deburring structural steel, finish-dimensioning on lathe work and blending inside corners.
- · Safety-lock lever included on all models.



After attaching new abrasive belt, hold tool by the Contact Wheel and suspend tool vertically, to ensure that the belt is taut. Then tighten knob and flip tension lever.



Model 11475 is ideal for grinding circumferential welds.



Model 11476 grinds weld seam and leaves in-line scratch pattern.

Model

#### Model 11475 Standard Duty, .7 hp

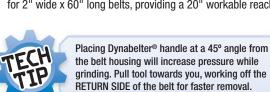
- · Accepts 1" wide x 30" long abrasive belts.
- Adjustable speed; removable side handle.
- Includes 11681 Contact Arm Assembly (see page 26).
- Ideal for use with 1/4" Dynaswivel® and 95676 Coupler/Plug Assembly.

#### Model 11476 Heavy-Duty, 1.2 hp

- · Accepts 1" wide x 30" long abrasive belts.
- Includes 11681 Contact Arm Assembly (see page 26), and top control handle.
- Ideal for use with 3/8" Dynaswivel® and 98265 Coupler/Plug Assembly.
- USA Government National Stock Number 3680012784349.

### Model 11477 Extra Heavy-Duty, 2.0 hp

- · Accepts 2" wide x 30" long abrasive belts.
- Includes pressure bar with top control handle.
- Includes 11870 Contact Arm Assembly (see page 26).
- Ideal for use with 1/2" Dynaswivel® and 98273 Coupler/Plug Assembly.
- 11871 Contact Arm with 4" dia. contact wheel is available for 2" wide x 60" long belts, providing a 20" workable reach.







Model Number	Motor hp (W)	Motor RPM	Sound Level	Abrasive Belt Size Inch (mm)	Air Inlet Thread	Max. Air Flow SCFM (L/Min)	Max. SFPM (SM/Min)	Weight Pound (kg)	Length Inch (mm)	Height Inch (mm)
11475	.7 (522)	18,000	92 dB(A)	1/4-1 (6-25) W x 30 (762) L	1/4" NPT	32 (906)	5,890 (1,789)	7.5 (3.4)	21 (533)	7-1/4 (184)
11476	1.2 (895)	13,000	89 dB(A)	1/4-1 (6-25) W x 30 (762) L	3/8" NPT	58 (1,643)	4,250 (1,295)	10 (4.5)	21 (533)	7-1/4 (184)
11477	2 (1,492)	7,200	82 dB(A)	1-2 (25-51) W x 30 (762) L	1/2" NPT	70 (1,982)	4,700 (1,432)	14 (6.4)	21-1/2 (546)	7-3/4 (197)

Additional Specifications: Hose I.D. Size 1/2" (13 mm) • Air Pressure 90 PSIG (6.2 Bar)

Tune-Up Kits: Model 11475 - No. 96045; Model 11476 - No. 96011; Model 11477 - No. 96259 (page 267)

# **Dynabelter® Accu-Grinder**

**Air-Powered Abrasive Belt Tool with Adjust-A-Wheel** 



CONTACT ARMS PAGE 26

COUPLER/PLUG PAGE 228

FOR ABRASIVE BELTS

### Grinds Welds Flat, Without Undercutting

#### Model 11486 Heavy-Duty, 1.2 hp

 Efficiently removes excess weld material and leaves a narrow "in-line" scratch pattern. This model takes the guesswork out of weld grinding, and prevents undercutting!





- Adjustable guide tires control the depth of abrasive belt cut. Simple twist-knobs adjust depth of cut. Allows controlled grinding on flats, contours and inside/outside of pipes and tanks.
- Includes 11717 Adjust-A-Wheel Contact Arm with 90-durometer standard serrated Contact Wheel, 2" diameter x 1" wide (see page 26).

#### **Work on Longitudinal Welds:**

- I.D. 12" diameter pipe or larger.
- 0.D. 8" diameter pipe or larger.



Place 11486 Dynabelter handle at 45° angle from belt housing to increase grinding pressure. Pull tool toward operator for faster material removal.

Model	Motor	Motor	Sound	Abrasive Belt Size	Max. Air Flow	Max. SFPM	Weight	Length	Height
Number	hp (W)	RPM	Level	Inch (mm)	SCFM (L/Min)	(SM/Min)	Pound (kg)	Inch (mm)	Inch (mm)
11486	1.2 (895)	13,000	89 dB(A)	1 (25) W x 30 (762) L	58 (1,643)	4,220 (1,282)	9.0 (4.1)	22 (559)	

Additional Specifications: Air Inlet Thread 3/8" NPT • Hose I.D. Size 1/2" (13 mm) • Air Pressure 90 PSIG (6.2 Bar) Tune-Up Kit: No. 96011 (page 267)

# **Dynabelter® Accessories**

#### 11739 Dynabelter® Adapter

- Dynafile® Contact Arms (see pg. 11), can be mounted on 11475 and 11476 Dynabelter® models with optional 11739 Adapter.
- Allows for work in small areas using 30" belts (8" reach).

### **Dynabelter® Contact Arm Extender**

- Allows for longer abrasive belts! The Dynabelter® uses standard 30" long abrasive belts, however, these extenders allow Contact Arms to use longer abrasive belts.
- Extenders can only be used with Dynabelter® Contact Arms.

#### 11656 Extender

• For 42" belts (13" reach).

#### 11657 Extender

• For 54" belts (19" reach).

#### 11679 Extender

• For 60" belts (21" reach).





# **Dynabelter® Contact Arms**

# Variety of Contact Wheels and Wheel Assemblies

Part Number	Comments	Belt Size (W x L)	Contact Wheel Assembly (includes bearing and shaft)	Platen Pad (see page 29)
11681	• Standard on Models 11475 and 11476 • 7-1/2" workable reach • Grind using platen pad	1" x 30"	11650 (Included) 70 durometer standard serrated rubber, 2" dia. x 1" wide 11618 90 durometer standard serrated rubber, 2" dia. x 1" wide	11605 1" wide; Hard
11663	<ul> <li>Grind, deburr, polish over platen</li> <li>7-1/2 workable reach</li> </ul>	1" x 30"	11616 80 durometer smooth rubber, 1" dia. x 1" wide	11605 1" wide; Hard
11668	Wheel mount pivots to maintain surface contact     Work on broad areas, blend stainless     Leaves "in-line" scratch pattern     6" workable reach	1" x 30"	11616 Two wheels, 80 durometer smooth rubber, 1" dia. x 1" wide	11605 1" wide; Hard
11677	<ul> <li>Grind, blend, polish welds</li> <li>Strap polish using slack of belt</li> <li>7" workable reach</li> </ul>	1" x 30"	11620 40 durometer smooth rubber, (80 durometer available, 11622) 4" dia. x 1"	None
11682	Grind, deburr fillet welds, inside corners 7" workable reach	1/2" or 1" wide x 30" long	11638 70 durometer radiused rubber, 4" dia. x 1/2" wide	None
11684	Polish contours without gouging workpiece     Ideal for stainless pipe     7" workable reach	1" x 30"	11642 40 durometer serrated rubber, (80 durometer wheel – 11892; 90 durometer wheel – 11888) 4" dia. x 5/8" wide	None
11717	For best results when ordering 11717 Contact Arm for Dynabelter Model 11476 add:     11544 Pressure Bar     Three 95150     Mounting Screws     11794 Back Wheel Assembly	1" x 30"	11618 90 durometer standard serrated urethane 2" dia. x 1" wide	None
11870	Standard on Model 11477  2" dia. x 2" wide urethane wheel assemblies are only for extra heavy-duty tools 7" workable reach	2" x 30"	2" dia. x 2" wide rubber assemblies available: 11847: (Included) 70 durometer standard serration 11849: 70 durometer scoop serration 11851: 90 durometer standard serration 11853: 90 durometer scoop serration	Optional 11659 2" wide

# **Dynangle**

### **Air-Powered Abrasive Belt Tool**



CONTACT ARMS BELOW

COUPLER/PLUG PAGE 228

FOR ABRASIVE BELTS
1" wide x 18" long
(25 mm x 457 mm)
SEE PAGE 272

#### Powerful Direct-Drive Air Motor with Adjustable Speed

#### Model 14200

- Compact tool is ideal for work in tight spots; handle is multi-positional. Perfect for blending radiuses and adding grain to stainless steel sinks.
- Quick and easy abrasive belt change. Accepts coated abrasive belts and non-woven nylon belts.
- Interchangeable Contact Arms match specific applications on stainless steel (see below). Also ideal for refinishing drilling screws and pump screws.
- Includes 14266 Contact Arm and 11605 Hard/Cork Dynapad® Platen Pad.





Model	Motor	Motor	Sound	Abrasive Belt Size	Max. Air Flow	Max. SFPM	Weight	Length	Height
Number	hp (W)	RPM	Level	Inch (mm)	SCFM (L/Min)	(SM/Min)	Pound (kg)	Inch (mm)	Inch (mm)
14200	.7 (522)	20,000	92 dB(A)	1 (25) W x 18 (457) L	36 (1,020)	6,540 (1,987)	4.8 (2.2)	11 (279)	

Additional Specifications: Air Inlet Thread 1/4" NPT • Hose I.D. Size 3/8" (10 mm) • Air Pressure 90 PSIG (6.2 Bar) Tune-Up Kit: No. 95840 (page 267)

# **Dynangle Contact Arms**

Part Number	Belt Size (W x L)	Contact Wheel Assembly (includes bearing and shaft)	Wheel Material	Surface	Use
14261	1" x 18"	14251 1" dia. x 1" wide	70 durometer urethane	Smooth	1/2" radiused corner
14263	1" x 18"	14253 1-1/2" dia. x 1" wide	70 durometer urethane	Smooth	3/4" radiused corner
14266	1" x 18"	14256 2" dia. x 1" wide	70 durometer rubber	Standard serrated	1" radiused corner

# **Dynangle** $\Pi$

### **Air-Powered Abrasive Belt Tool**

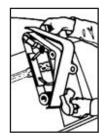


COUPLER/PLUG PAGE 228

ACCESSORIES
PAGE 222

#### Polish, Grind Contours and Flats

- Surface conditions stainless steel and most other metals. Also used on wood, plastic, fiberglass and composites.
   Blends and finishes solder seams.
- Built-in abrasive belt guard; fast belt change.
- Safety-lock lever-throttle; hanger brackets included for optional overhead suspension.



#### Model 14300 Single Motor

- Uses 2" x 34" belts; belts spans 11-1/2" for "strap polishing" up to 36" diameter pipe.
- 14350 Conversion Kit available to upgrade single motor model to a dual motor model at a later date, if desired.

**NOTE:** For grinding with a platen pad, dual motor models are recommended.

#### Model 14303 Heavy-Duty "Dual Motor" with Platen

- · Heavy-duty "dual motor" for extra power.
- Uses 2" x 34" belts; belts spans 11-1/2" for "strap polishing" up to 36" diameter pipe.
- Includes 2" wide x 6" long platen which is easily removed for strap polishing.

#### Model 14306 Heavy-Duty "Dual Motor" with Platen

- · Heavy-duty "dual motor" for extra power.
- Uses 2" x 45" belts; belts spans 17" for polishing pipe up to 48" diameter.
- Includes 2" wide x 6" long platen which is easily removed for strap polishing.





14300 Dynangle® II is utilized for "strap polishing" on a cylindrical stainless steel surface.



For optimum use of Dynangle  ${\rm II}$ , it is critical that proper air flow is maintained.



To maintain belt tension, use abrasive belts with low-flex or low-stretch backing.



Model Number	Motor hp (W)	Motor RPM	Sound Level	Abrasive Belt Size Inch (mm)	Max. Air Flow SCFM (L/Min)	Max. SFPM (SM/Min)	Weight Pound (kg)	Length Inch (mm)	Height Inch (mm)
14300	1.2 (895)	13,000	85 dB(A)	2 (51) W x 34 (864) L	53 (1,501)	8,500 (2,591)	15.1 (6.9)	18-7/8 (479)	8-1/2 (216)
14303	2.4 (1,790)	13,000	85 dB(A)	2 (51) W x 34 (864) L	106 (3,002)	8,500 (2,591)	18.7 (8.2)	18-7/8 (479)	9-9/16 (243)
14306	2.4 (1,790)	13,000	90 dB(A)	2 (51) W x 45 (1,143) L	106 (3,002)	8,500 (2,591)	19.2 (8.7)	22-7/8 (581)	9-1/2 (241)

Additional Specifications: Air Inlet Thread 1/2" NPT • Hose I.D. Size 1/2" (13 mm) • Air Pressure 90 PSIG (6.2 Bar) **Tune-Up Kit: No. 96011** (page 267 – Dual motor models require two Tune-Up Kits)

# "Take-About" Sander

#### **Air-Powered Abrasive Belt Tool**



COUPLER/PLUG **PAGE 228** 

**ACCESSORIES PAGE 222** 

SEE PAGE 273

Ideal for Surface Leveling, Graining and Finishing

#### Model 52900

**Number** 

- Heavy-duty 1.3 hp sander (3,500 RPM) powers 3" x 24" abrasive belts, for aggressive material removal on metal and wood.
- Toggle switch offers simple one-step belt tensioning.
- · Pistol-grip handle and top control knob allow enhanced operator control.
- · Easily adjustable tracking of abrasive belt.
- Tool works well with non-woven nylon belts.
- · Safety-lock throttle lever is included.

Motor

hp (W)

1.3 (969)



Motor RPM	Sound Level	Abrasive Belt Size Inch (mm)	Max. Air Flow SCFM (L/Min)	Max. SFPM (SM/Min)	Weight Pound (kg)	Length Inch (mm)	Height Inch (mm)
3,500	85 dB(A)	3 (76) W x 24 (610) L	50 (1,416)	2,000 (610)	12.5 (5.7)	13-1/4 (337)	7-1/8 (181)

Additional Specifications: Air Inlet Thread 3/8" NPT . Hose I.D. Size 1/2" (13 mm) . Air Pressure 90 PSIG (6.2 Bar) Tune-Up Kit: No. 98223 (page 267)

# **Contact Arm Platen Pads**

### **Provide Belt Support on Dynabrade Abrasive Belt Tools**

**Soft Platen Pads** • Top facing • Sponge base • Pressure sensitive adhesive

Part Number	For Use on These Tools	Width	Length	Thickness	Package Quantity
11032	Dynafile®, Dynafile® II	1/4"	7"	1/8"	5
11025	Dynafile®, Dynafile® II, Dynafile® III	1/2"	7"	1/8"	5
11119	Dynafile® II	3/4"	7"	1/8"	5
15323	Dynafile® III	1"	2"	1/8"	5

#### For work on contoured pieces





**Hard Platen Pads** • Top facing • Cork base • Pressure sensitive adhesive

Part Number	For Use on These Tools	Width	Length	Thickness	Package Quantity
11033	Mini-Dynafile® II	1/4"	7"	1/8"	5
11026	Dynafile®, Dynafile® ${\rm II}$ , Mini-Dynafile® ${\rm II}$ , Dynafile® ${\rm III}$	1/2"	7"	1/8"	5
11109	Dynafile® II, Dynafile® III	3/4"	7"	1/8"	5
11135	Dynafile®	1/2"	2"	1/8"	5
11605	Dynabelter	1"	7"	1/8"	5
15324	Dynafile® III	1"	2"	1/8"	5

For heavy deburring and polishing



Pressure Sensitive Adhesive



**Thin Platen Pads** • Top facing • Pressure sensitive adhesive

Part Number	For Use on These Tools	Width	Length	Thickness	Package Quantity
11034	Dynafile®, Dynafile® Ⅱ	1/4"	7"	1/32"	5
11027	Dynafile®, Dynafile® II, Mini-Dynafile® II	1/2"	7"	1/32"	5
11129	Dynafile® II	3/4"	7"	1/32"	5

#### For use with Contact Arms with small diameter Contact Wheels (such as 11212)

1/32" (.8 mm) Pressure Sensitive Adhesive

#### Steel Platens • Screw attachment

Part Number	For Use on These Contact Arms	Width	Length	Thickness	Package Quantity
11024	11286, 11325 (Both for Dynafile® II)	1/2"	3"	1/8"	1
11028*	11228 (for Dynafile®)	1/2"	3"	1/8"	1

### \*Includes spacers for lifting and angling of Platen

#### For flat grinding and heavy stock removal



# **Dynabrade Systems & Solutions**



For Abrasive Belt Tools - Suggested Tool/Accessory Combinations

TOOL	ABRASIVE	ACCESSORIES
Dynafile® Model 14000 Page 10	24" Long Belts 1/8", 1/4", 1/2" Widths Page 270	Bench Mounts 80020, 80015 Page 255
Dynafile® II Model 40320 Page 13	18" Long Belts 1/4", 1/2", 3/4" Widths Page 270	Popular Contact Arms   11203, 11204, 11206   Assembly   For Die Grinder Use   50010   Collet Page 51   Col
Mini-Dynafile® II Model 15003 Page 18	<b>12" Long Belts 1/4", 1/2" Widths</b> <i>Page 270</i>	Popular Contact Arms Page 19 15026, 15028, 15030  Rubber Drive Wheel 40378 Page 18
Dynafile® III Model 15300 Page 20	18" Long Belts 1/4", 1/2", 3/4", 1" Widths Page 270	Bench Mounts 80021, 80015 Page 255  Popular Contact Arms Page 23 15321, 15326, 15350, 15357
Dynafile® III Model 15420 Page 21	<b>24" Long Belts 1/4", 1/2" Widths</b> <i>Page 270</i>	Bench Mounts 80021, 80015 Page 255  Popular Contact Arms Page 23 15321, 15326, 15350, 15357
Dynabelter® Model 11476 Page 24	30" Long Belts 1" Widths Page 272	Contact Arm 11717 Page 26 Page 25 Page 25 Page 25 Page 25 Page 25 Page 25
Electric Dynafile® II Model 40610 Page 15	18" Long Belts 1/4", 1/2", 3/4" Widths Page 270	Popular Contact Arms Page 16 11203, 11204, 11206  Extension Adapter 40078 Page 16

### **ESSENTIAL ACCESSORIES**



**Metal Capture** 















# ABRASIVE FINISHING TOOLS

Dynastraight®	32
Lightweight Dynastraight®	37
Dynastraight® Flapper	38
Rolling Pin Sander	39
Mini-Dynisher	20

40
41
42
43
45



### **Air-Powered Abrasive Finishing Tool**



### PNEUMATIC WHEELS PAGE 244

ARBORS
PAGE 248

ACCESSORIES
PAGE 222

FOR ABRASIVE BELTS,
CONDITIONING DISCS, FLAP WHEELS
Up to 8" (203 mm) diameter
SEE PAGE 269

### For Graining, Cleaning and Polishing on Stainless Steel, Aluminum, Carbon Steel, Composites

#### Model 13200 *950 RPM, .7 hp* Model 13500 *950 RPM, 1 hp*

• Each model includes 13071 Combo Arbor, for up to 3" wide wheels with 5/8" or 1" diameter center hole.

#### **Arbors**





Part Number 13015 Part Numb

See page 248 for detailed arbor information.





13200 Dynastraight® runs optional Non-Woven Nylon Wheel (see page 276).

Mode Numbe		Motor RPM	Sound Level	Maximum Air Flow SCFM (L/Min)	Wheel Arbor Diameter	Air Inlet Thread	Tool Thread	Weight Pound (kg)	Length Inch (mm)	Height Inch (mm)
13200	.7 (522)	950	84 dB(A)	34 (952)	5/8" or 1"	1/4" NPT	1/2"-20 Male	4.7 (2.1)	14-7/8 (378)	1-3/4 (44)
13500	1 (744)	950	81 dB(A)	43 (1,218)	5/8" or 1"	3/8" NPT	1/2"-20 Male	5.2 (2.4)	15-3/4 (400)	1-7/8 (48)

Tune-Up Kit: 13200 - No. 96260; 13500 - No. 96532 (page 267) • Additional Specifications: Hose I.D. Size 3/8" (10 mm) • Air Pressure 90 PSIG (6.2 Bar)

#### Model 13501 1,800 RPM, 1 hp

- 13071 Combo Arbor, for up to 3" wide wheels with 5/8" or 1" dia. center hole.
- Any Dynacushion® pneumatic wheel with 5/8" dia. bore (such as 92938) may be mounted.

#### Model 13521 1,800 RPM, 1 hp

• 13015 Threaded Arbor (5/8"-11) ideal for use with optional 94472 Dynacushion® Pneumatic Wheel.

# Model 13521



When using pneumatic wheels, inflate wheel only enough to hold the abrasive belt without slippage. Over-inflating the wheel can lead to "chatter marks" on the surface.

#### Model 13511 1,800 RPM, 6" Extension, 1 hp

- 5/8" or 1" diameter combo arbor for up to 3" wide wheels with 5/8" or 1" diameter center hole.
- Any Dynacushion® pneumatic wheel with 5/8" dia. bore (such as 92938) may be mounted.
- · Cushioned grip enhances operator comfort.

### Model 13531 1,800 RPM, 6" Extension, 1 hp

- 5/8"-11 threaded arbor accepts up to 3-1/2" wide pneumatic wheels (not included) with threaded 5/8"-11 center hole. Ideal set-up for optional Dynacushion® pneumatic wheel with 5/8"-11 thread (such as 92805).
- · Cushioned grip enhances operator comfort.



Model Number	Motor hp (W)	Motor RPM	Sound Level	Maximum Air Flow SCFM (L/Min)	Wheel Arbor Diameter	Air Inlet Thread	Tool Thread	Weight Pound (kg)	Length Inch (mm)	Height Inch (mm)
13501	1 (744)	1,800	84 dB(A)	34 (952)	5/8" or 1"	3/8" NPT	1/2"-20 Male	4.2 (1.9)	13-3/8 (339)	1-7/8 (48)
13521	1 (744)	1,800	84 dB(A)	34 (952)	5/8"-11 Male	3/8" NPT	1/2"-20 Male	3.8 (1.7)	14-7/8 (378)	1-7/8 (48)
13511	1 (744)	1,800	82 dB(A)	34 (952)	5/8" or 1"	3/8" NPT	N/A	4.6 (2.1)	17-1/4 (438)	1-7/8 (48)
13531	1 (744)	1,800	82 dB(A)	34 (952)	5/8"-11 Male	3/8" NPT	N/A	4.2 (1.9)	17-1/2 (445)	1-7/8 (48)

### **Air-Powered Abrasive Finishing Tool**



PNEUMATIC WHEELS
PAGE 244

ARBORS
PAGE 248

ACCESSORIES
PAGE 222

FOR ABRASIVE BELTS,
CONDITIONING DISCS, FLAP WHEELS
Up to 8" (203 mm) diameter
SEE PAGE 269

#### For Graining, Cleaning and Polishing on Stainless Steel, Aluminum, Carbon Steel, Composites

#### Model 13201 3,400 RPM, .7 hp

13016 Arbor for up to 2" wide x 1/2" I.D. wheels.
 Any accessory with 1/2" dia. bore may be mounted.

#### Model 13202 3,400 RPM, .7 hp

• 13017 Arbor for up to 2" wide x 5/8" I.D. wheels. Any accessory with 5/8" dia. bore may be mounted.

#### Model 13204 3,400 RPM, .7 hp

 13015 Threaded Arbor (5/8"-11) ideal for use with optional 94472 Dynacushion® Pneumatic Wheel.

#### Model 13205 3,400 RPM, .7 hp

• 13071 Combo Arbor for up to 3" wide wheels with 5/8" or 1" dia. center hole. Any Dynacushion® pneumatic wheel with 5/8" bore may be mounted (such as 92936).

#### 13220 Versatility Kit

 Includes 13204 Dynastraight; 94472 Dynacushion® Pneumatic Wheel; 98130 Air Chuck (1/4" NPT); 94300 Dynaswivel® (1/4" NPT); 13016 Arbor; assortment of abrasives.

#### Model 13502 3,400 RPM, 1 hp

- 13016 Arbor for up to 2" wide x 1/2" I.D. wheels. Any accessory with 1/2" dia. bore may be mounted.
- Ideal set-up for optional surface conditioning discs (shown).

#### Model 13503 3,400 RPM, 1 hp

13017 Arbor for up to 2" wide x 5/8" I.D. wheels.
 Any accessory with 5/8" dia. bore may be mounted.

#### **Arbors**







See page 248 for detailed arbor information.







Model Number	Motor hp (W)	Motor RPM	Sound Level	Maximum Air Flow SCFM (L/Min)	Wheel Arbor Diameter	Air Inlet Thread	Tool Thread	Weight Pound (kg)	Length Inch (mm)	Height Inch (mm)
13201	.7 (522)	3,400	82 dB(A)	35 (977)	1/2"	1/4" NPT	1/2"-20 Male	3.9 (1.8)	13-5/8 (346)	1-3/4 (44)
13202	.7 (522)	3,400	82 dB(A)	35 (977)	5/8"	1/4" NPT	1/2"-20 Male	3.9 (1.8)	13-5/8 (346)	1-3/4 (44)
13204	.7 (522)	3,400	82 dB(A)	35 (977)	5/8"-11	1/4" NPT	1/2"-20 Male	3.8 (1.7)	14-5/8 (371)	1-3/4 (44)
13205	.7 (522)	3,400	82 dB(A)	35 (977)	5/8" or 1"	1/4" NPT	1/2"-20 Male	4.0 (1.8)	13-5/8 (346)	1-3/4 (44)
13502	1 (744)	3,400	80 dB(A)	43 (1,218)	1/2"	3/8" NPT	1/2"-20 Male	4.3 (2.0)	15-1/8 (384)	1-7/8 (48)
13503	1 (744)	3,400	80 dB(A)	43 (1,218)	5/8"	3/8" NPT	1/2"-20 Male	4.2 (1.9)	13-7/8 (353)	1-7/8 (48)

### **Air-Powered Abrasive Finishing Tool**



PNEUMATIC WHEELS
PAGE 244

ARBORS
PAGE 248

ACCESSORIES
PAGE 222

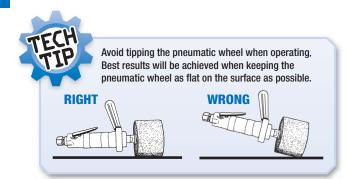
For Graining, Cleaning and Polishing on Stainless Steel, Aluminum. Carbon Steel. Composites FOR ABRASIVE BELTS,
CONDITIONING DISCS, FLAP WHEELS
Up to 8" (203 mm) diameter
SEE PAGE 269

#### Model 13505 3,400 RPM, 1 hp

• 13015 Threaded Arbor (5/8" -11) ideal for use with optional 94472 Dynacushion® pneumatic wheel (shown).

#### Model 13506 3,400 RPM, 1 hp

 13071 Combo Arbor for up to 3" wide wheels with 5/8" or 1" diameter center hole. Any Dynacushion® pneumatic wheel with 5/8" dia. bore (such as 92936) may be mounted.





13505 Dynastraight® powers optional 94472 Dynacushion® pneumatic wheel.

#### **Arbors**





See page 248 for detailed arbor information.

#### Model 13512 3,400 RPM, 6" Extension, 1 hp

- 1/2" diameter arbor for up to 2" wide x 1/2" I.D. wheels. Any accessory with 1/2" diameter bore may be mounted.
- · Ideal set-up for optional surface conditioning discs (shown).
- · Cushioned grip enhances operator comfort.

#### Model 13515 3,400 RPM, 6" Extension, 1 hp

- · Ideal set-up for optional Dynacushion® wheel.
- Includes threaded arbor for exclusive use with up to 3-1/2" wide pneumatic wheels (wheel not included) with threaded 5/8"-11 center hole (such as 94472).
- · Cushioned grip enhances operator comfort.

#### Model 13516 3,400 RPM, 6" Extension, 1 hp

- 13071 Combo Arbor, for up to 3" wide wheels with 5/8" or 1" diameter center hole.
- Any Dynacushion® pneumatic wheel with 5/8" dia. bore (such as 92936) may be mounted.
- Cushioned grip enhances operator comfort.





13515 Dynastraight® sets grain pattern in stainless steel.

Model Number	Motor hp (W)	Motor RPM	Sound Level	Maximum Air Flow SCFM (L/Min)	Wheel Arbor Diameter	Air Inlet Thread	Tool Thread	Weight Pound (kg)	Length Inch (mm)	Height Inch (mm)
13505	1 (744)	3,400	80 dB(A)	43 (1,218)	5/8"-11 Male	3/8" NPT	1/2"-20 Male	4.2 (1.9)	16-1/8 (409)	1-7/8 (48)
13506	1 (744)	3,400	80 dB(A)	43 (1,218)	5/8" or 1"	3/8" NPT	1/2"-20 Male	4.4 (2.0)	14-1/2 (369)	1-7/8 (48)
13512	1 (744)	3,400	80 dB(A)	43 (1,218)	1/2	3/8" NPT	-	4.4 (2.0)	18-1/2 (471)	1-7/8 (48)
13515	1 (744)	3,400	80 dB(A)	43 (1,218)	5/8"-11 Male	3/8" NPT	-	4.1 (1.9)	18-5/8 (472)	1-7/8 (48)
13516	1 (744)	3,400	80 dB(A)	43 (1,218)	5/8" or 1"	3/8" NPT	-	4.7 (2.1)	18-3/4 (475)	1-7/8 (48)

### **Air-Powered Abrasive Finishing Tool**



### PNEUMATIC WHEELS PAGE 244

Model

13207

Left:

ARBORS
PAGE 248

ACCESSORIES
PAGE 222

FOR ABRASIVE BELTS, CONDITIONING DISCS, FLAP WHEELS Up to 8" (203 mm) diameter

SEE PAGE 269

For Material Removal on Stainless Steel, Aluminum, Carbon Steel, Composites

#### Model 13206 4,500 RPM, .7 hp

- 13016 Arbor for up to 2" wide x 1/2" I.D. wheels.
- Accessories with 1/2" dia. bore (maximum speed of 4,500 RPM) may be mounted.

#### Model 13207 4,500 RPM, .7 hp

- 13071 Combo Arbor, for up to 3" wide wheels with 5/8" or 1" dia. center hole.
- Accessories with 5/8" dia. bore (maximum speed of 4,500 RPM) may be mounted.

#### Model 13214 4,500 RPM, .7 hp

 13072 Threaded Arbor (5/8"-11), ideal for use with optional 92921 DynaWheel (5" dia. x 1" wide).
 See page 245.

#### Model 13507 4,500 RPM, 1 hp

• 13016 Arbor for up to 2" wide x 1/2" I.D. wheels.

#### Model 13508 4,500 RPM, 1 hp

• 13071 Combo Arbor for up to 3" wide wheels with 5/8" or 1" dia. center hole.

#### Model 13523 4,500 RPM, 1 hp

• 13072 Threaded Arbor (5/8"-11) for exclusive use with optional 92867 or 92868 DynaWheel (5" dia. x 1-1/2" wide). See page 245.



SEE 13520 Dynastraight® at Work!

#### **Arbors**





Optional 92867 DynaWheel on 13523 Dynastraight®, for concentrated grinding and fast material removal.



Wheel Sold

See page 248 for detailed arbor information.

#### Model 13517 4,500 RPM, 6" Extension, 1 hp

• 1/2" diameter arbor for up to 2" wide x 1/2" I.D. wheels.

#### Model 13518 4,500 RPM, 6" Extension, 1 hp

 13071 Combo Arbor, for up to 3" wide wheels with 5/8" or 1" dia. center hole.

#### Model 13520 4,500 RPM, 6" Extension, 1 hp

- Threaded arbor for use with up to 3-1/4" dia. pneumatic wheels with threaded 5/8"-11 center hole.
- · Cushioned grip enhances comfort (all extension models).



Models 13517, 13518 and 13520 are ideal for use with optional coated abrasive flap wheels (shown) and non-woven nylon wheels.

Model Number	Motor hp (W)	Motor RPM	Sound Level	Maximum Air Flow SCFM (L/Min)	Wheel Arbor Diameter	Air Inlet Thread	Tool Thread	Weight Pound (kg)	Length Inch (mm)	Height Inch (mm)
13206	.7 (522)	4,500	82 dB(A)	40 (1,133)	1/2"	1/4" NPT	1/2"-20 Male	3.9 (1.8)	13-5/8 (346)	1-3/4 (44)
13207	.7 (522)	4,500	82 dB(A)	40 (1,133)	5/8" or 1"	1/4" NPT	1/2"-20 Male	4.0 (1.8)	13-5/8 (346)	1-3/4 (44)
13214	.7 (522)	4,500	82 dB(A)	40 (1,133)	5/8"-11 Male	1/4" NPT	1/2"-20 Male	4.0 (1.8)	13-5/8 (346)	1-3/4 (44)
13507	1 (744)	4,500	80 dB(A)	41 (1,161)	1/2"	3/8" NPT	1/2"-20 Male	4.3 (2.0)	15-1/8 (384)	1-7/8 (48)
13508	1 (744)	4,500	80 dB(A)	41 (1,161)	5/8" or 1"	3/8" NPT	1/2"-20 Male	4.4 (2.0)	15-1/2 (370)	1-7/8 (48)
13517	1 (744)	4,500	80 dB(A)	41 (1,161)	1/2"	3/8" NPT	-	4.4 (2.0)	18-1/2 (471)	1-7/8 (48)
13518	1 (744)	4,500	80 dB(A)	41 (1,161)	5/8" or 1"	3/8" NPT	-	4.7 (2.1)	18-3/4 (475)	1-7/8 (48)
13520	1 (744)	4,500	80 dB(A)	41 (1,161)	5/8"-11 Male	3/8" NPT	-	4.4 (2.0)	18-5/8 (472)	1-7/8 (48)
13523	1 (744)	4,500	80 dB(A)	41 (1,161)	5/8"-11 Male	3/8" NPT	1/2"-20 Male	4.3 (2.0)	14-1/2 (366)	1-7/8 (48)

# **Dynastraight® Kits**

### **Versatility Kits with Finishing Tool and DynaWheel**

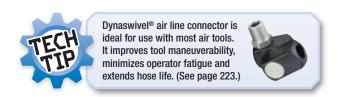
For Material Removal on Stainless Steel, Aluminum, Carbon Steel, Composites

#### 13215 Versatility Kit

- 13214 Dynastraight® (4,500 RPM), with 13072 Threaded Arbor (5/8"-11).
- 92921 DynaWheel (5" dia. x 1" wide), ideal for heavy-duty applications.
- 89186 Coated Abrasive Belt (60 grit), 1" wide x 15-1/2" long.
- Also includes 98130 Air Chuck, for controlled inflation of hard-to-reach valve assemblies. 1/4" female NPT. (See page 244.)

#### 13535 Versatility Kit

- 13523 Dynastraight® (4,500 RPM), with 13070 Threaded Arbor (5/8"-11).
- 92867 DynaWheel (5" dia. x 1-1/2" wide), ideal for heavy-duty applications.
- Three 89182 Coated Abrasive Belts (60 grit), 1-1/2" wide x 15-1/2" long.
- Also includes 98130 Air Chuck, for controlled inflation of hard-to-reach valve assemblies. 1/4" female NPT. (See page 244.)









# **Dynastraight® Kit**

### **Versatility Kits with Finishing Tool and Dynacushion® Wheel**

For Material Removal on Stainless Steel, Aluminum, Carbon Steel, Composites

#### 13525 Versatility Kit

- 13505 Dynastraight® (3,400 RPM), with 13015 Threaded Arbor (5/8"-11).
- 94472 Dynacushion® (5" dia. x 3-1/2" wide), ideal for a variety of applications.
- 89173 Coated Abrasive Belt (120 grit), 3-1/2" wide x 15-1/2" long.
- NEW 89174 Coated Abrasive Belt (180 grit), 3-1/2" wide x 15-1/2" long.
- 89242 Non-Woven Nylon Belt (medium), 3-1/2" wide x 15-1/2" long.
- Also includes 98130 Air Chuck, for controlled inflation of hard-to-reach valve assemblies. 1/4" female NPT. (See page 244.)



# **Dynastraight®**

## **Air-Powered Abrasive Finishing Tool**



PNEUMATIC WHEELS
PAGE 244

ARBORS
PAGE 248

ACCESSORIES
PAGE 222

For Material Removal on Stainless Steel, Aluminum, Carbon Steel, Composites

#### Model 13509 6,000 RPM, 1 hp

- 13071 Combo Arbor, for up to 3" wide wheels with 5/8" or 1" diameter center hole.
- Ideal for use with optional 94507 Dynacushion® Pneumatic Wheel (3-1/4" dia. x 3" wide x 5/8" bore).

#### Model 13519 6,000 RPM, 6" Extension, 1 hp

- Threaded arbor for use with up to 3-1/4" diameter pneumatic wheels with threaded 5/8"-11 center hole (such as 94508 Dynacushion®).
- · Cushioned grip enhances operator comfort.



Model Number	Motor hp (W)	Motor RPM	Sound Level	Maximum Air Flow SCFM (L/Min)	Wheel Arbor Diameter	Air Inlet Thread	Tool Thread	Weight Pound (kg)	Length Inch (mm)	Height Inch (mm)
13509	1 (744)	6,000	82 dB(A)	44 (1,256)	5/8" or 1"	3/8" NPT	1/2"-20 Male	4.3 (2.0)	14-1/2 (369)	1-7/8 (48)
13519	1 (744)	6,000	83 dB(A)	44 (1,256)	5/8"-11 Male	3/8" NPT	N/A	4.4 (2.0)	18-5/8 (472)	1-7/8 (48)

Tune-Up Kit: No. 96532 (page 267) • Additional Specifications: Hose I.D. Size 3/8" (10 mm) • Air Pressure 90 PSIG (6.2 Bar)

# **Lightweight Dynastraight®**

## **Air-Powered Abrasive Finishing Tool**

## Tough, Lightweight Tool for Consistent Finishes

 All models include 13061 Multi-Purpose Arbor for mounting optional abrasive wheels 1/2" to 3" wide (1/2" increments) with 5/8" or 1" center hole.

#### Model 13100 950 RPM, .4 hp

- · Accepts optional accessories with 5/8" bore.
- Also speed-mated for 8" dia. sanding stars. An ideal way to whitewood sand, sealer sand and defuzz.

## Model 13101 *3,200 RPM, .4 hp* Model 13102 *5,000 RPM, .4 hp*

- Ideal for 1/2" to 3" wide abrasive impregnated non-woven nylon wheels.
- Achieves smooth finishes on stainless steel and composites used in kitchen and bath industries.
- Mount Abrasive Belts with optional 94507 Dynacushion® Pneumatic Wheel (3-1/4" dia. x 3" wide x 5/8" bore).
   Models 13101 and 13102 only.



Many Dynastraight® operators find that it is easier to achieve a straight-line pattern by moving the tool in a faster back-and-forth stroke.

#### **Arbor**



FOR ABRASIVE BELTS, CONDITIONING DISCS, FLAP WHEELS Up to 8" (203 mm) diameter SEE PAGE 269



13101 Dynastraight® shown with optional 94507 Dynacushion® pneumatic wheel.

Model Number	Motor hp (W)	Motor RPM	Sound Level	Maximum Air Flow SCFM (L/Min)	Wheel Arbor Diameter	Air Inlet Thread	Tool Thread	Weight Pound (kg)	Length Inch (mm)	Height Inch (mm)
13100	.4 (298)	950	82 dB(A)	22 (623)	5/8" or 1"	1/4" NPT	3/8"-24 Male	2.2 (1.0)	13-1/4 (337)	1-5/8 (40)
13101	.4 (298)	3,200	81 dB(A)	22 (623)	5/8" or 1"	1/4" NPT	3/8"-24 Male	2.2 (1.0)	11-1/2 (292)	1-5/8 (40)
13102	.4 (298)	5,000	84 dB(A)	22 (623)	5/8" or 1"	1/4" NPT	3/8"-24 Male	2.2 (1.0)	11-1/2 (292)	1-5/8 (40)

# Dynastraight<sup>®</sup> Flapper

## **Air-Powered Abrasive Finishing Tool**



COUPLER/PLUG PAGE 228

ACCESSORIES
PAGE 222

## For Polishing Insides of Pipe and Tubing; Excellent for Light Deburring

- Remove rust, oxide and scale; clean welds, remove paint and surface condition using abrasive flap wheels.
- · Adjustable speed, lever throttle, front exhaust.

#### Model 51130 18,000 RPM, .5 hp

- Includes 51029 Flap Wheel Adapter.
- Shown with optional 90831 Abrasive Flap Wheel, 2-1/2" dia. x 1" wide.

#### Model 51301 18,000 RPM, .5 hp

• Includes 1/4" collet.



FOR ABRASIVE FLAP WHEELS
Up to 3" (76 mm) diameter
SEE PAGE 282





Dynaswivel® air line connector is ideal for use with most air tools. It improves tool maneuverability, minimizes operator fatigue and extends hose life. (See page 223.)



#### Model 51134

#### 18,000 RPM, 8" Extension, .5 hp

- Includes 51116 Adapter.
- Shown with optional 90831 Abrasive Flap Wheel, 2-1/2" dia. x 1" wide.



IMPORTANT: Speed of tool must not exceed maximum operating speed of accessory. Always wear eye, face and body protection.

Model Number	Motor hp (W)	Motor RPM	Sound Level	Maximum Air Flow SCFM (L/Min)	Hose I.D. Size Inch (mm)	Air Inlet Thread	Tool Thread	Weight Pound (kg)	Length Inch (mm)	Height Inch (mm)
51130	.5 (373)	18,000	81 dB(A)	30 (850)	3/8 (10)	1/4" NPT	5/16"-24 Female	1.8 (0.8)	7 (178)	1-3/4 (44)
51134	.5 (373)	18,000	75 dB(A)	30 (850)	3/8 (10)	1/4" NPT	5/16"-24 Female	3.4 (1.5)	17-1/8 (435)	1-7/8 (48)
51301	.5 (373)	18,000	81 dB(A)	24 (680)	3/8 (10)	1/4" NPT	5/16"-24 Female	1.5 (0.7)	7 (178)	1-7/8 (48)

Tune-Up Kit: No. 95600 (51134 - No. 96007) (page 267) • Additional Specifications: Air Pressure 90 PSIG (6.2 Bar)

HIGHEST QUALITY!





FREE ON-SITE DEMOS!

BEST SERVICE!

# Discover The Dynabrade Difference!

Dynabrade.com

# **Rolling Pin Sander**

## **Air-Powered Abrasive Finishing Tool**



PNEUMATIC WHEELS
PAGE 244

COUPLER/PLUG PAGE 228 ACCESSORIES
PAGE 222

**FOR ABRASIVE BELTS** 

### For Sanding and Finishing on Contoured Shapes

#### Model 58050 3,200 RPM, .4 hp

- · Unique offset handle to control torque.
- Includes 94434 Pneumatic Wheel, 3-1/4" dia.
   x 7" long. Wheel inflates to 20 PSI max.
- Designed for use with coated abrasive and non-woven nylon belts.





Model	Motor	Motor	Sound	Maximum Air Flow	Hose I.D. Size	Air Inlet	Tool	Weight	Length	Height
Number	hp (W)	RPM	Level	SCFM (L/Min)	Inch (mm)	Thread	Thread	Pound (kg)	Inch (mm)	Inch (mm)
58050	.4 (298)	3,200	82 dB(A)	24 (668)	3/8 (10)	1/4" NPT	5/8"-11 Male	5 (2.3)	17-3/4 (452)	

Tune-Up Kit: No. 96174 (page 267) • Additional Specifications: Air Pressure 90 PSIG (6.2 Bar)

# **Mini-Dynisher**

## **Air-Powered Abrasive Finishing Tool**

# ADD-ONS

## PNEUMATIC WHEELS PAGE 244

**DYNASWIVEL®** 

ACCESSORIES PAGE 222

## Achieves Superior In-Line Finishes on Metal

 Powers optional Dynacushion® pneumatic wheel. Finish virtually any shape, contour or material, including stainless steel, aluminum, carbon steel, copper, brass, plastic, fiberglass, composites, wood, etc.

#### Model 13301 950 RPM, .4 hp

- Ideal for use with optional 94507 Dynacushion® pneumatic wheel (3-1/4" dia. x 3" wide).
- · Accepts abrasive belts 3" wide x 10-11/16" long.

#### Model 13300 3,200 RPM, .4 hp

- Ideal for use with optional 94507 Dynacushion® pneumatic wheel (3-1/4" dia. x 3" wide).
- Accepts abrasive belts 3" wide x 10-11/16" long.
- Shroud allows for up to 4-1/2" diameter accessories.

#### **13310 Versatility Kit**

 13300 Mini-Dynisher®; 94507 Dynacushion® pneumatic wheel (3-1/4" dia. x 3" wide); 94465 Wheel Inflation Tool; ceramic coated aluminum oxide belt and medium grade non-woven nylon belt. FOR ABRASIVE BELTS
3" wide x 10-11/16" long
(76 mm x 271 mm)



Model Number	Motor hp (W)	Motor RPM	Sound Level	Maximum Air Flow SCFM (L/Min)	Wheel Arbor Diameter	Hose I.D. Size Inch (mm)	Air Inlet Thread	Weight Pound (kg)	Length Inch (mm)	Height Inch (mm)
13300	.4 (298)	3,200	80 dB(A)	21 (595)	5/8"	1/4 (6)	1/4" NPT	2.8 (1.3)	10 (254)	7 (178)
13301	.4 (298)	950	81 dB(A)	21 (595)	5/8"	1/4 (6)	1/4" NPT	3.4 (1.5)	10 (254)	7 (178)

# Dynisher

## **Air-Powered Abrasive Finishing Tool**



PNEUMATIC WHEELS
PAGE 244

COUPLER/PLUG PAGE 228 ACCESSORIES PAGE 222

Achieves Superior In-Line Finishes on Metal

#### Model 13400 3,400 RPM, .7 hp

- Excellent for blending and finishing stainless steel and other metals, leaving an in-line scratch pattern.
- Operator uses back-and-forth motion; guard can be adjusted for work right up to side walls.
- Arbor (3/4" dia.) included for mounting a variety of abrasives and accessories.
- Variable speed control and safety-lock lever throttle.
- Ideal for use with optional 92938 Dynacushion® pneumatic wheel (5" dia. x 3-1/2" wide).

#### **13410 Versatility Kit**

 Includes 13400 Dynisher with 92938 Dynacushion® pneumatic wheel (5" dia. x 3-1/2" wide), two abrasive belts and 98130 Air Chuck.

#### Model 13401 3,400 RPM, .7 hp, Metric

 For use with optional 94495 Dynacushion® pneumatic wheel (90 mm x 100 mm wide).

#### 13411 Versatility Kit Metric

 Includes 13401 Dynisher with 94495 Dynacushion® pneumatic wheel (90 mm x 100 mm wide), two abrasive belts and 98130 Air Chuck.



#### Model 13450 2,800 RPM, 1 hp

- Ideal set-up for optional 92938 Dynacushion® pneumatic wheel (5" dia. x 3-1/2" wide).
- Great for refinishing stainless steel sinks, stainless steel kitchen countertops, etc.
- Slower speed achieves deeper and longer grain pattern in work surface.

#### 13460 Versatility Kit

 Includes Model 13450 Dynisher; 92938 Dynacushion® pneumatic wheel; 98130 Air Chuck; 80-grit belt; medium-grade belt; 95541 Grease Gun; 95542 Grease and 95848 Gear Oil.



When using pneumatic wheels, inflate wheel only enough to hold the abrasive belt without slippage. Over-inflating the wheel can lead to "chatter marks" on the surface.



13450 Dynisher powers optional 92938 Dynacushion® pneumatic wheel.

Model Number	Motor hp (W)	Motor RPM	Sound Level	Maximum Air Flow SCFM (L/Min)	Wheel Arbor Diameter	Hose I.D. Size Inch (mm)	Air Inlet Thread	Weight Pound (kg)	Length Inch (mm)	Height Inch (mm)
13400	.7 (522)	3,400	84 dB(A)	41 (1,161)	3/4" (19 mm)	3/8 (10)	1/4" NPT	4.5 (2.0)	13-1/2 (343)	9 (229)
13401	.7 (522)	3,400	84 dB(A)	41 (1,161)	3/4" (19 mm)	3/8 (10)	1/4" NPT	4.5 (2.0)	13-1/2 (343)	9 (229)
13450	1 (744)	2,800	80 dB(A)	41 (1,161)	3/4" (19 mm)	3/8 (10)	3/8" NPT	5.7 (2.6)	15 (381)	7 (180)

# **Electric Dynisher**

## **Electric-Powered Abrasive Finishing Tool**



PNEUMATIC WHEELS PAGE 244

FOR ABRASIVE BELTS, CONDITIONING DISCS, FLAP WHEELS Up to 5" (127 mm) diameter

ARBORS
PAGE 248

ACCESSORIES
PAGE 222

## Achieves Superior In-Line Finishes on Metal

Model 51585 120 V (AC), 3,000 RPM

 Ideal for graining, blending, brushing and polishing.
 Utilized in a variety of industries, on stainless steel and other metals, as well as plastic, composites and more.

- Variable tool speed of 0-3,000 RPM.
   Operator can pre-select speed to suit each application.
- Electronic module maintains specified tool speed under load.
- Variable speed trigger allows operator to control speed from 0 to selected setting.
- Operator moves tool in easy front-to-back motion, for achieving in-line scratch pattern.
   Tool guard is adjustable for most efficient use.
- 5/8"-11 spindle and 3/4" arbor allow mounting of a variety of accessories and abrasives.
- Tool accepts optional Dynacushion® Pneumatic Wheel (5" dia. x 3-1/2" wide) and Non-Woven Nylon Wheels. Great versatility!
- Strong 835-watt power output gets the job done fast!

Model 51585


Model 51585

120 V (AC)

Wheel Sold Separately



51585 Electric Dynisher fitted with optional 92937 Dynacushion® Pneumatic Wheel and coated abrasive belt. An ideal setup for achieving in-line scratch pattern on stainless steel.





When using pneumatic wheels, inflate wheel only enough to hold the abrasive belt without slippage. Over-inflating the wheel can lead to "chatter marks" on the surface.

Model Number	Motor RPM	Motor hp (W)	Voltage	Current Amps	Phase	Frequency	Weight Pound (kg)	Length Inch (mm)	Height Inch (mm)
51585	0-3,000	1.8 (1,342)	120 V (AC)	11	1	60 Hz	9.5 (4.31)	17 (432)	8 (203)

# **Dyninger**

## **Air-Powered Abrasive Finishing Tool**



DYNASWIVEL® PAGE 223


ACCESSORIES
PAGE 222

Sand, Defuzz, Blend, Scuff, Denib

#### Model 52060 950 RPM, .4 hp

- High torque air motor includes arbor (1" dia.) for mounting up to six coated abrasive stars, 8" diameter with 1" center hole (sold separately).
- Excellent for blending and scuffing sealer coatings on contours and flat surfaces. Whitewood sand raised panels, turnings, moldings and hard-to-reach areas.
- Defuzz wooden grid pattern panels and denibbing raised grain.
- · Great for light deburring of metal.
- · Extended rear exhaust muffler design.

FOR ABRASIVE STARS 8" (203 mm) diameter SEE PAGE 284




#### **52061 Basic Versatility Kit**

- 52060 Dyninger with 1" dia. arbor.
- 93245 Six Coated Abrasive Stars (120 grit).
- 93251 Six Coated Abrasive Stars (320 grit).
- 52031 Abrasive Dressing Plate.

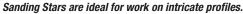
#### **52062 Deluxe Versatility Kit**

- 52060 Dyninger with 1" dia. arbor.
- 93245 Six Coated Abrasive Stars (120 grit).
- 93251 Six Coated Abrasive Stars (320 grit).
- 52031 Abrasive Dressing Plate.
- 80020 Dynamount Tool Bench Mount.
- 95745 Speed Control.











For best performance of all sanding stars, prior to application "dress" the abrasive tips against optional 52031 Stainless Steel Abrasive Dressing Plate or equivalent. Also, a piece of hardwood such as oak will do. Dressing will break the stiffness, or flex the abrasives, resulting in a more consistent finish.

Model	Motor	Motor	Sound	Maximum Air Flow	Wheel Arbor	Air Inlet	Tool	Weight	Length	Height
Number	hp (W)	RPM	Level	SCFM (L/Min)	Diameter	Thread	Thread	Pound (kg)	Inch (mm)	Inch (mm)
52060	.4 (298)	200-950	82 dB(A)	22 (623)	5/8" or 1"	1/4" NPT	3/8"-24 Male	3.7 (1.7)	11-1/8 (283)	

# **Lightweight Dyninger**

## **Air-Powered Abrasive Finishing Tool**



COUPLER/PLUG PAGE 228

ACCESSORIES
PAGE 222

## **Use with Spindle-Mount, Arbor-Mount and Eyelet Sanding Stars**

 For whitewood/sealer sanding, light deburring of metal, or fabrication and finishing of composite surfaces.

- Excellent for use on wooden parts, moldings, raised panels and intricate profiles. Eliminates raised grain and removes loose fibers when whitewood sanding as well as scuffing sealer coats.
- Tool includes extended rear exhaust muffler and 94407 Air-Flow Control Dynaswivel<sup>®</sup> fitting for maximum tool maneuverability and control.

# **Model 52050** *0-3,200 RPM, .4 hp, 1/4" Collet* **Model 52051** *0-3,200 RPM, .4 hp, 6 mm Collet*

 Mount 4" diameter spindle-mount abrasive sanding stars with 1/4" shank, or Eyelet Dy-Cut sanding stars. (Stars sold separately, see page 284.)



The grit and spacing of arbor-mount stars (below) determine sanding aggressiveness. We suggest trying various grit and spacing combinations.

FOR ABRASIVE STARS 3/4" to 4" diameter (19 mm to 102 mm dia.) SEE PAGE 284





52050 Lightweight Dyninger with optional spindle-mount stars.

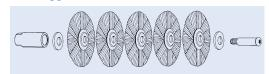
#### Model 52052 0-3,200 RPM, .4 hp, Arbor-Mount

- For running arbor-mount abrasive stars or Dynacushion® wheel.
- Includes 12980 Arbor (1/2" diameter) for mounting up to five 4" diameter arbor-mount sanding stars (1/2" center hole). Arbor includes spacers to be used between the stars for added flexibility. (Stars sold separately, see page 284.)
- Tool includes extended rear exhaust muffler and 94407 Air-Flow Control Dynaswivel<sup>®</sup> fitting for maximum tool maneuverability and control.

#### **Least Aggressive/Most Flexible**



#### **Most Aggressive/Less Flexible**







52052 Lightweight Dyninger with single arbor-mount star attached.

NOTE: The rated RPM of a mounted sanding star is reduced when using flexible shafts. When using the flex shaft for finishing inside diameters, place the eyelet sanding star inside the workpiece, then start the tool.

Model Number	Motor hp (W)	Motor RPM	Sound Level	Maximum Air Flow SCFM (L/Min)	Hose I.D. Size Inch (mm)	Air Inlet Thread	Tool Thread	Weight Pound (kg)	Length Inch (mm)	Height Inch (mm)
52050	.4 (298)	0-3,200	81 dB(A)	22 (623)	1/4 (6)	1/4" NPT	3/8"-24 Male	2.2 (1.0)	9-1/4 (235)	1-5/8 (40)
52051	.4 (298)	0-3,200	81 dB(A)	22 (623)	1/4 (6)	1/4" NPT	3/8"-24 Male	2.2 (1.0)	9-1/4 (235)	1-5/8 (40)
52052	.4 (298)	0-3,200	81 dB(A)	22 (623)	1/4 (6)	1/4" NPT	3/8"-24 Male	2.2 (1.0)	8-3/4 (222)	1-5/8 (40)


# **Eyelet Sanding Stars and Mandrels**

## **Ideal for Deburring and Polishing Hard-to-Reach Areas**

## For Use with Lightweight Dyninger

- Eyelet sanding stars are available in the following diameters: 3/4", 1", 1-1/2", 2", 3" and 4".
- Use with Lightweight Dyninger models 52050 and 52051, and Die Grinder models.
- Excellent for wooden parts, moldings, raised panels and intricate profiles. Eliminates raised grain and removes loose fibers when whitewood sanding as well as scuffing sealer coats.
- Provides uniform, smooth surface for achieving the best top coats
- Metalworking applications include setting in-line scratch on stainless steel.
- · Polish and deburr inside diameters of pipe and tubing.







3" Eyelet Sanding Star easily enters pipe elbow using 7" long flexible mandrel.



Sand and deburr inside small dia. pipe and other hard to reach areas with 3/4" – 1-1/2" stars.



The grit and spacing of these stars determine sanding aggressiveness. We suggest trying various grit and spacing combinations.

NOTE: The rated RPM of a mounted sanding star is reduced when using flexible shafts. When using the flex shaft for finishing inside diameters, place the eyelet sanding star inside the workpiece, then start the tool.

		ALUN	IINUM OXI	DE COATED	ABRASIV	ES				STAR M	ANDREL
Star Diameter	Female Thread	80 Grit	120 Grit	150 Grit	180 Grit	220 Grit	320 Grit	400 Grit	Package Quantity	3" Length	7" Length
3/4"	3-48	93579	93580	93581	93582	93583	-	-	10	93534	93533
1"	3-48	93586	93587	93588	93589	93590	-	_	10	93534	93533
1-1/2"	8-32	93541	93542	93543	93544	93545	93546	93547	10	93548	93532
2"	1/4"-20	93551	93552	93553	93554	93555	93556	93557	10	93550	93531
3"	1/4"-20	93558	93559	93560	93561	93562	93563	93564	10	93550	93531
4"	1/4"-20	93565	93566	93567	93568	93569	_	_	10	93550	93531

# **Dynabrade Systems & Solutions**



For Abrasive Finishing Tools - Suggested Tool/Accessory Combinations


TOOL	ABRASIVE		ACCESSORIES	
Dynastraight® Model 13204 3,400 RPM, .7 hp, Side Handle Page 33	15-1/2" Long Belts 3-1/2" Width Page 273	Arbor 13015 Page 248	94472 99	oupler/Plug Assy. 5685 age 228
Dynastraight® Model 13502 3,400 RPM, 1 hp, Side Handle Page 33	6" Dia. DynaStrip Discs 1/2" Center Hole Page 280	Arbor Page 248 13016	Coupler/Plug Assy. 98267 Page 228	Dynaswivel® 95461 Page 223
Extension Dynastraight® Model 13516 3,400 RPM, 1 hp, Side Handle Page 34	15-1/2" Long Belts 2-3/4" Width Page 273	Arbor 13071 Page 248	Dynacushion® 92936 Page 244	Dynaswivel® 95461 Page 223
Dynastraight® Model 13214 4,500 RPM, .7 hp, (Optional DynaWheel) Page 35	15-1/2" Long Belts 1-1/2" Width Page 272	Arbor 13072 Page 248	DynaWheels 92921, 92867 Page 245	Dynaswivel® 94300 Page 223
Dynisher Model 13450 2,800 RPM, 1 hp, 1/2" Bore Page 40	15-1/2" Long Belts 3-1/2" Width Page 273	Gear Oil 95848 Page 254	Dynacushion® 92938 Page 244	Dynaswivel® 95461 Page 223
Electric Dynisher Model 51585 0-3,000 RPM Page 41	15-1/2" Long Belts 3-1/2" Width Page 273	Dynacushion® 92938 Page 244	Handle Assembly 53163 Page 253	

## **ESSENTIAL ACCESSORIES**









**CLEO® Polishing** 





## **Non-Vacuum Models**

Pencil Grinders	47
Quick-Change Pencil Grinder	49
.4 hp Die Grinders	52
.5 hp Die Grinders	59
.55 hp Die Grinder	62
.7 hp Die Grinders	63
1 hp Die Grinders	67

## **Vacuum Models**

Central Vacuum Pencil Grinder	.50
.4 hp Vacuum Die Grinders	.69
.7 hp Vacuum Die Grinders	.70
1 hp Vacuum Die Grinders	.70



# **Pencil Grinders**

## **Rotary Vane Air Motor Models**



**COLLET INSERTS PAGE 51** 

> **DYNAJET PAGE 224**

**COUPLER/PLUG PAGE 228** 

**ACCESSORIES PAGE 222** 

**FOR USE WITH** Carbide Burrs, Rotary Files, **Mounted Points and Discs** SEE PAGE 251

### Precision Deburring and Finishing with Adjustable Speed

- An ideal tool for use in casting houses, effective on cast parts of aluminum, bronze and brass. Quickly and efficiently removes gates and parting lines in cast parts.
- · High-efficiency rotary vane air motor.
- Adjustable tool speed from 5,000 RPM to 25,000 RPM.
- Operate tool and adjust speed by simply rotating rear roll valve.
- · Collet cap has tactile grip to protect operator from rotating collet, and allow fingertip control.
- Changing of attachment is achieved with easy, two-wrench maneuver.
- Unique housing shape allows tool to be held as a traditional Die Grinder.

Model 52861 Model 52862 1/8" Collet 3 mm Collet

Model 52863 Model 52864 1/4" Collet 6 mm Collet

52898 Thread Guard

Optional Thread Guard allows easy access to collet cap. With Thread Guard in place, larger diameter accessories may be run by tool. (All accessories must have maximum operating speed of 25,000 RPM).





Rotary Vane Pencil Grinder is ideal for precision deburring.

Model Number	Motor hp (W)	Collet Size	Motor RPM	Sound Level	Exhaust	Maximum Air Flow SCFM (L/Min)	Hose I.D. Size Inch (mm)	Air Inlet Thread	Weight Pound (kg)	Length Inch (mm)	Diameter Inch (mm)
52861	0.3 (224)	1/8"	25,000	76 dB(A)	Rear	20 (566)	1/4 (6)	1/4" NPT	1.1 (.48)	5.66 (144)	1-1/2 (39)
52862	0.3 (224)	3 mm	25,000	76 dB(A)	Rear	20 (566)	1/4 (6)	1/4" NPT	1.1 (.48)	5.66 (144)	1-1/2 (39)
52863	0.3 (224)	1/4"	25,000	76 dB(A)	Rear	20 (566)	1/4 (6)	1/4" NPT	1.1 (.48)	5.66 (144)	1-1/2 (39)
52864	0.3 (224)	6 mm	25,000	76 dB(A)	Rear	20 (566)	1/4 (6)	1/4" NPT	1.1 (.48)	5.66 (144)	1-1/2 (39)

Tune-Up Kit: No. 96174 (page 267) • Additional Specifications: Air Pressure 90 PSIG (6.2 Bar)

## Pencil Grinders

## **Turbine-Driven Air Motor Models**



**COLLET INSERTS** PAGE 51

> DYNAJET **PAGE 224**

**COUPLER/PLUG PAGE 228** 

**ACCESSORIES PAGE 222** 

**FOR USE WITH** 

Carbide Burrs, Rotary Files, **Mounted Points and Discs** 

SEE PAGE 251

## Precision Deburring and Finishing on a Variety of Surfaces

- · High-efficiency air motor has no wearable gears, vanes or blades.
- No lubrication required! Oil-free operation minimizes maintenance time and repair costs.
- Air motor is controlled with patented governor, providing constant tool speed under load.
- · Quality high-speed bearings are included.
- · Housing has "non slip" rubber grip.
- · Tactile safety features on shaft end alert operator to rotating collet area.
- · Includes high-quality flexible air hose.





100,000 RPM Pencil Grinder offers enhanced cut rate.

## **Pencil Grinders**

## **Turbine-Driven Air Motor Models**



COLLET INSERTS
PAGE 51

DYNAJET PAGE 224 COUPLER/PLUG PAGE 228

ACCESSORIES
PAGE 222

FOR USE WITH
Carbide Burrs, Rotary Files,
Mounted Points and Discs
SEE PAGE 251

## Precision Deburring and Finishing on a Variety of Surfaces

35,000 RPM with RED Tool Cap

Model 51706 1/8" Collet

**Model 51756** 1/8" Collet, Extension Model Model 51707
3 mm Collet

Model 51708 6 mm Collet



50,000 RPM with GOLD Tool Cap

Model 51703 1/8" Collet Model 51730

1/8" Collet, Ceramic Bearings

**Model 51753** 

1/8" Collet, Extension Model

**Model 51704** 

3 mm Collet

Model 51732

3 mm Collet, Ceramic Bearings

Model 51705 3/32" Collet



60,000 RPM with TEAL Tool Cap

Model 51700 1/8" Collet

Model 51731

1/8" Collet, Ceramic Bearings

Model 51740

1/8" Collet, Mount Stem

Model 51750

1/8" Collet, Extension Model

Model 51701

3 mm Collet

Model 51733

3 mm Collet, Ceramic Bearings

**Model 51742** 

3 mm Collet, Mount Stem

Model 51702

3/32" Collet

Model 51740

**Mount Stem** for use only on robotic arms and other fixed mount applications.



 Speed of 100,000 RPM offers enhanced cut rate. Ideal for use on metals, alloys, graphite, wood, glass and resin with high glass content.

Model 51810 1/8" Collet

Model 51811 1/16" Collet

Model 51812 3/32" Collet Model 51813 3 mm Collet



Model Number	Motor RPM	Sound Level	Exhaust	Maximum Air Flow SCFM (L/Min)	Air Pressure PSIG (Bar)	Hose I.D. Size Inch (mm)	Air Inlet Thread	Weight Pound (kg)	Length Inch (mm)	Diameter Inch (mm)
51706-51708	35,000	62 dB(A)	Rear	8 (227)	90 (6.2)	1/4 (6)	1/4" NPT	0.8 (0.4)	5-1/4 (132)	1-1/2 (39)
51756	35,000	62 dB(A)	Rear	8 (227)	90 (6.2)	1/4 (6)	1/4" NPT	0.8 (0.4)	6 (152)	1-1/2 (39)
51703-51705	50,000	61 dB(A)	Rear	8 (227)	90 (6.2)	1/4 (6)	1/4" NPT	0.8 (0.4)	5-1/4 (132)	1-1/2 (39)
51730-51732	50,000	66 dB(A)	Rear	8 (227)	90 (6.2)	1/4 (6)	1/4" NPT	0.8 (0.4)	5-1/4 (132)	1-1/2 (39)
51753	50,000	61 dB(A)	Rear	8 (227)	90 (6.2)	1/4 (6)	1/4" NPT	0.8 (0.4)	6 (152)	1-1/2 (39)
51700-51702	60,000	66 dB(A)	Rear	8 (227)	90 (6.2)	1/4 (6)	1/4" NPT	0.8 (0.4)	5-1/4 (132)	1-1/2 (39)
51731/51733	60,000	66 dB(A)	Rear	8 (227)	90 (6.2)	1/4 (6)	1/4" NPT	0.8 (0.4)	5-1/4 (132)	1-1/2 (39)
51740/51742	60,000	66 dB(A)	Rear	8 (227)	90 (6.2)	1/4 (6)	1/4" NPT	0.5 (0.2)	7-3/16 (182)	1-1/2 (39)
51750	60,000	66 dB(A)	Rear	8 (227)	90 (6.2)	1/4 (6)	1/4" NPT	0.8 (0.4)	6 (152)	1-1/2 (39)
51810-51813	100,000	75 dB(A)	Rear	6 (170)	90 (6.2)	1/4 (6)	1/4" NPT	0.84 (0.38)	5-5/16 (135)	1-1/2 (39)

# **Quick-Change Pencil Grinder**

## **Turbine-Driven Air Motor Models**



**COLLET INSERTS PAGE 51** 

> **DYNAJET PAGE 224**

## Precision Deburring in Time-Saving Design!

**FOR USE WITH** Carbide Burrs, Rotary Files, **Mounted Points and Discs** SEE PAGE 251



Model 60051 with TEAL Tool Cap 60,000 RPM, 1/8" Collet

Model 60052 with RED Tool Cap 35,000 RPM, 3/32" Collet

- · High-efficiency turbine-driven air motor has no wearable gears, vanes or blades.
- Oil-free operation minimizes maintenance time and repair costs.
- Air motor controlled by patented governor, providing constant tool speed under load.
- Tool housing has non-slip rubber grip for additional control.
- Tactile cues on shaft end alert operator to rotating collet area.
- Quality high-speed bearings ensure consistent, reliable operation.
- 1/8" and 3/32" Collets are interchangeable within each model.

(1.82 m) in length.

93351 Carbide Burr Kit includes 12 Burrs (1/8"). See page 251.









Quick-Change Pencil Grinder is ideal for use on tooling, dies, jewelry, molds and intricate parts.

Model Number	Motor RPM	Sound Level	Maximum Air Flow SCFM (L/Min)	Air Pressure PSIG (Bar)	Collet Size (Part No.)	Weight Pound (kg)	Length Inch (mm)	Height Inch (mm)
60051	60,000	78 dB(A)	8 (227)	90 (6.2)	1/8" (60118)	1.0 (0.45)	5-5/16 (135)	1-1/2 (38)
60052	35,000	65 dB(A)	8 (227)	90 (6.2)	3/32" (60119)	1.0 (0.45)	5-5/16 (135)	1-1/2 (38)

## **Central Vacuum Pencil Grinder**

## **Turbine-Driven Air Motor Models**



**FOR USE WITH** 

Carbide Burrs, Rotary Files, Mounted Points and Discs

SEE PAGE 251

#### **Precision Deburring with Source Capture!**

- Each model includes urethane Vacuum Shroud, plus high-quality air line and flexible, durable vacuum hose.
- High-efficiency air motor has no wearable gears, vanes or blades.
   Oil-free operation minimizes maintenance time and repair costs.
- Air motor is controlled with patented governor, providing constant tool speed under load.

35,000 RPM with RED Tool Cap

#### Model 51622

#### 1/8" Collet

• Includes 51739 Standard Vacuum Shroud.

#### Model 51623

#### 1/8" Collet, Extension Model

- Includes 51785 Extension Vacuum Shroud.
- Greater shaft length provides additional reach.

#### Model 51624

#### 3 mm Collet

 Includes 51739 Standard Vacuum Shroud.

Model 51631

Includes 51739

Standard Vacuum

3 mm Collet

Shroud.







Model 51632

#### 50,000 RPM with GOLD Tool Cap

#### Model 51629

#### 1/8" Collet

• Includes 51739 Standard Vacuum Shroud.

#### Model 51630

#### 1/8" Collet, Extension Model

- Includes 51785 Extension Vacuum Shroud.
- Greater shaft length provides additional reach.

#### 3 mm Collet

Model 51634

Includes 51739
 Standard Vacuum
 Shroud.

#### 60,000 RPM with TEAL Tool Cap

#### Model 51632

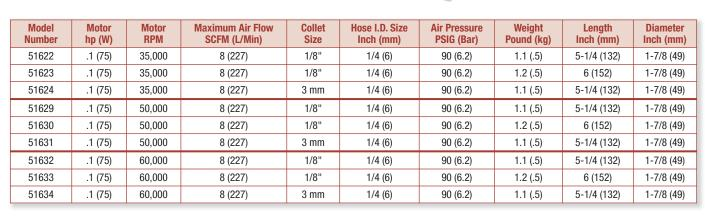
#### 1/8" Collet

• Includes 51739 Standard Vacuum Shroud.

#### Model 51633

#### 1/8" Collet. Extension Model

- Includes 51785 Extension Vacuum Shroud.
- Greater shaft length provides additional reach.



# **Dynabrade Die Grinders**

## The Choice Is Yours! Discover The Dynabrade Difference!

#### **Dvnabrade Die Grinders Offered in a Variety of Configurations**

#### **Geared and Gearless Tool Offerings**

 Geared Tools generally have higher torque levels and broader power range, while gearless tools offer reduced maintenance and downtime.

#### Two Types of Gearing

- Planetary gears are inline speed reduction gears. The greater the reduction, the higher the torque levels.
- Right angle bevel gears turn the spindle of the machine 90° from the motor. Typically there is a speed reduction but not as much as planetary gears.

#### **Gearless Tools**

- Gearless tools have lower vibration levels due to the omission of transmitting power through gears.
- They offer longer tool life with fewer wearable parts, resulting in reduced maintenance and downtime.
- Among tools with the same horsepower rating, gearless tools will generally have lower torque levels than geared tools.
- Look for the gearless icon (right) to quickly identify a gearless model.



## **Exhaust and Muffler Offerings**

 Choose from front exhaust, rear exhaust (with extended muffler), and rear exhaust (with standard muffler).

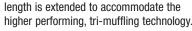
#### Front Exhaust

 Front exhaust tools direct debris away as tool is running, allowing clear view of work surface.



#### Rear Exhaust

 Extended muffler design is ideal for larger hands, as the tool length is extended



 Abbreviated length of standard muffler is ideal for smaller hands.



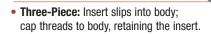
#### Die Grinder Collets and Inserts Dynabrade Die Grinders Feature Precision-Made Collets and Inserts

#### **Terminology**

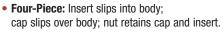
- COLLET: Device used to hold carbide burrs, rotary files, mounted points and wheels, etc.
- **BODY:** The part of the collet that secures to the spindle of the tool and accepts the insert.
- CAP: Secures collet body and retains insert.
- INSERT: The collapsible portion of the collet that retains the shank of the inserted tool.

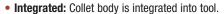


Collet Assembly Types



Two-Piece: Insert threads into body.







TOOL THREAD	Cl	HOOSE COL	LET		THE	N CHOOS	SE COMP	ATIBLE (	OLLET II	NSERT	
Tool Thread	Collet Size	Collet Part Number	Collet Type	1/16"	3/32"	1/8"	1/4"	3/8"	3 mm	6 mm	8 mm
3/8"-24 Male	1/4"	50010	3-Piece			50065	50013	50014		50016	50039
(200 series*)	6 mm	50015	3-Piece			50065	50013‡	50014		50016‡	50039
	1/4"	50020	2-Piece			01647	01644‡		01648	01648	
140 4 14 1	1/4"	50080	3-Piece			01495	01485‡		01496	01497	
M8x1 Male (300 series**)	6 mm	50079	3-Piece			01495	01485		01496	01497‡	
(000 001100 )	1/4"	51124	4-Piece			01495	01485‡		01496	01497	
	6 mm	51125	4-Piece			01495	01485		01496	01497‡	
(200 series*)	3/8"	50018	3-Piece			50065	50013	50014‡		50016	50039
5/16"-24 Male	1/4"	51106	4-Piece			01495	01485‡		01496	01497	
(300 series**)	6 mm	51110	4-Piece			01495	01485		01496	01497‡	
1/2"-20 Male	1/4"	50066	3-Piece			50065	50013‡	50014		50016	50039
(200 series*)	6 mm	50073	3-Piece			50065	50013	50014		50016‡	50039
1/4"-28 Male*	1/4"	50055	2-Piece			50034					
Integrated Collets											
4 hp Rt. Angle Die Grinders**						01495	01485		01496	01497	
Mini-Dynafile® II						01647	01644		01648	01646	
Standard Pencil Grinders				51780	51674	51659			51673		
Quick-Change Pencil Grinders					60119	60118			60120		

Straight-Line, Front and Rear Exhaust

COLLET INSERTS PAGE 51

DYNASWIVEL®
PAGE 223

COUPLER/PLUG PAGE 228

ACCESSORIES PAGE 222

**FOR USE WITH** 

Carbide Burrs, Rotary Files,

## For Use on Metal, Fiberglass, Carbon Fiber, Composites and More!

Dynabrade .4 hp (298 W) Die Grinders offer innovative design for peak efficiency and longer life! Ideal for rapid material removal, deburring, finishing and polishing, these tools represent the FINEST in Dynabrade quality and innovation!

See all models on pages 53-54!





## **Integrated Safety-Lock Throttle Lever**

Included on all models. Contoured shape for operator comfort, with new dowel pin that minimizes lever wear.

#### **Governor-Controlled Motor**

(950 RPM to 30,000 RPM Models)
Maintains consistent motor speed under load and delivers optimal power.

### **Ergonomic Tool Housing**

Oval-shaped housing conforms to natural shape of hand for optimum comfort.

## Lightweight Tool Design

Each model weighs 0.5 oz (15 g) *less* than its previous version!

#### **3-Vane Tool Rotor**

3-vane rotor allows wider offering of tool speeds. Achieves stall-torque and horsepower performance equal to tools with 4-vane rotor.

## **Thermal Isolation Cavity**

MADE IN USA

Pocket of still air between composite housing and housing core thermally isolates operator's hand from temperature extremes within motor.

## **Hardened Tool Cylinder**

Tool cylinder is made of case-hardened material, to retain core toughness and prevent cracking.

## **Full-Length Housing Core**

Housing core runs the full length of tool, serving as "backbone" and providing consistent weight distribution of tool.

## **Comfortable Tactile Grip**

Tool's tactile grip is co-molded to composite housing, providing comfortable non-slip grip.



Straight-Line, Governor-Controlled, Rear Exhaust



COLLET INSERTS
PAGE 51

COUPLER/PLUG PAGE 228

**FOR USE WITH** 

Carbide Burrs, Rotary Files,

## High-Quality Air-Powered Die Grinders

- Governor-control maintains consistent motor speed under load and delivers optimal power.
- Extended muffler design ensures lowest sound level.

#### Model 47200

950 RPM, 1/4" & 6 mm Collets

#### Model 47201

3,200 RPM, 1/4" & 6 mm Collets

#### **Model 47202**

5,500 RPM, 1/4" & 6 mm Collets



Model Number	Motor hp (W)	Motor RPM	Sound Level	Maximum Air Flow SCFM (L/Min)	Collet Insert	Air Pressure PSIG (Bar)	Weight Pound (kg)	Length Inch (mm)	Height Inch (mm)
47200	.4 (298)	950	79 dB(A)	23 (651)	1/4" / 6 mm	90 (6.2)	1.9 (.9)	11 (280)	1.7 (44)
47201	.4 (298)	3,200	75 dB(A)	23 (651)	1/4" / 6 mm	90 (6.2)	1.4 (.6)	9.8 (250)	1.7 (44)
47202	.4 (298)	5,000	78 dB(A)	23 (651)	1/4" / 6 mm	90 (6.2)	1.4 (.6)	9.8 (250)	1.7 (44)

Tune-Up Kit: No. 96541 (page 267) • Additional Specifications: Hose I.D. Size 1/4" (6 mm) • Air Inlet Thread 1/4" NPT

# .4 hp Die Grinders

## Straight-Line, Gearless, Rear Exhaust

# ADD-ONS

Model 48350 COLLET INSERTS
PAGE 51

COUPLER/PLUG PAGE 228

**FOR USE WITH** 

Carbide Burrs, Rotary Files, Mounted Points and Discs

SEE PAGE 251

## High-Quality Air-Powered Die Grinders

- Governor-control maintains consistent motor speed under load and delivers optimal power.
- Gearless motors decrease downtime and lessen repair expense when compared to geared tools.
- Collet design reduces run-out.
- · Extended muffler design ensures lowest sound level.

#### Model 48201

25,000 RPM, 1/4" & 6 mm Collets

#### Model 48203

30,000 RPM, 1/4" & 6 mm Collets

#### Model 48350

35,000 RPM, 1/8" & 3 mm Collets

#### Model 48355

35,000 RPM, 1/4" & 6 mm Collets



See page 69 for

Vacuum Models!



Model Number	Motor hp (W)	Motor RPM	Sound Level	Maximum Air Flow SCFM (L/Min)	Collet Insert	Air Pressure PSIG (Bar)	Weight Pound (kg)	Length Inch (mm)	Height Inch (mm)
48201	.4 (298)	25,000	77 dB(A)	23 (651)	1/4" / 6 mm	90 (6.2)	.9 (.4)	8 (202)	1.7 (44)
48203	.4 (298)	30,000	77 dB(A)	23 (651)	1/4" / 6 mm	90 (6.2)	.9 (.4)	8 (202)	1.7 (44)
48350	.4 (298)	35,000	79 dB(A)	23 (651)	1/8" / 3 mm	90 (6.2)	.9 (.4)	8 (202)	1.7 (44)
48355	.4 (298)	35,000	79 dB(A)	23 (651)	1/4" / 6 mm	90 (6.2)	.9 (.4)	8 (202)	1.7 (44)

Tune-Up Kit: No. 96541 (page 267) • Additional Specifications: Hose I.D. Size 1/4" (6 mm) • Air Inlet Thread 1/4" NPT

## Straight-Line, Gearless, Rear Exhaust



COLLET INSERTS PAGE 51

DYNASWIVEL® PAGE 223 COUPLER/PLUG PAGE 228

ACCESSORIES

PAGE 222

#### High-Quality Air-Powered Die Grinders

- Governor-control maintains consistent motor speed under load and delivers optimal power.
- · Features standard muffler for more compact design.

Model 48360 20,000 RPM, 1/4" & 6 mm Collets

Model 48365 20,000 RPM, 1/8" & 3 mm Collets

• Four-piece collet design.

**Model 48325** 25,000 RPM, 1/4" & 6 mm Collets

Model 48370 25,000 RPM, 1/8" & 3 mm Collets

• Four-piece collet design.

Model 48327 30,000 RPM, 1/4" & 6 mm Collets

Model 48345 30,000 RPM, 1/8" & 3 mm Collets

• Four-piece collet design.

**Model 48341** 

*30,000 RPM, 1/8" & 3 mm Collets* 

• Includes 94994 Overhose Assembly.





Model Number	Motor hp (W)	Motor RPM	Sound Level	Maximum Air Flow SCFM (L/Min)	Collet Insert	Air Pressure PSIG (Bar)	Weight Pound (kg)	Length Inch (mm)	Height Inch (mm)
48325	.4 (298)	25,000	79 dB(A)	23 (651)	1/4" / 6 mm	90 (6.2)	.9 (.4)	6.5 (166)	1.7 (44)
48327	.4 (298)	30,000	76 dB(A)	23 (651)	1/4" / 6 mm	90 (6.2)	.9 (.4)	6.5 (166)	1.7 (44)
48341	.4 (298)	30,000	82 dB(A)	23 (651)	1/8" / 3 mm	90 (6.2)	.9 (.4)	6.5 (166)	1.7 (44)
48345	.4 (298)	30,000	82 dB(A)	23 (651)	1/8" / 3 mm	90 (6.2)	.9 (.4)	6.5 (166)	1.7 (44)
48360	.4 (298)	20,000	76 dB(A)	23 (651)	1/4" / 6 mm	90 (6.2)	.9 (.4)	6.4 (162)	1.7 (44)
48365	.4 (298)	20,000	76 dB(A)	23 (651)	1/8" / 3 mm	90 (6.2)	.9 (.4)	6.4 (162)	1.7 (44)
48370	.4 (298)	25,000	79 dB(A)	23 (651)	1/8" / 3 mm	90 (6.2)	.9 (.4)	6.4 (162)	1.7 (44)

Tune-Up Kit: No. 96541 (page 267) • Additional Specifications: Hose I.D. Size 1/4" (6 mm) • Air Inlet Thread 1/4" NPT

# .4 hp Die Grinders

Straight-Line, Gearless, Front Exhaust



COLLET INSERTS PAGE 51

DYNASWIVEL® PAGE 223

COUPLER/PLUG PAGE 228

ACCESSORIES
PAGE 222

### High-Quality Air-Powered Die Grinders

 Gearless motors decrease downtime and lessen repair expense when compared to geared tools.

**Model 52200** 25,000 RPM, 1/4" & 6 mm Collets Model 52202 30,000 RPM, 1/4" & 6 mm Collets



FOR USE WITH
Carbide Burrs, Rotary Files,
Mounted Points and Discs
SEE PAGE 251





The use of a Filter-Regulator-Lubricator will increase tool performance, extend tool life and lessen repair costs. (See page 224.)





Model Number	Motor hp (W)	Motor RPM	Sound Level	Maximum Air Flow SCFM (L/Min)	Hose I.D. Size Inch (mm)	Air Inlet Thread	Air Pressure PSIG (Bar)	Weight Pound (kg)	Length Inch (mm)	Height Inch (mm)
52200	.4 (298)	25,000	73 dB(A)	20 (566)	1/4 (6)	1/4" NPT	90 (6.2)	0.8 (0.4)	5-1/8 (130)	1-5/8 (41)
52202	.4 (298)	30,000	84 dB(A)	20 (566)	1/4 (6)	1/4" NPT	90 (6.2)	0.8 (0.4)	5-1/8 (130)	1-5/8 (41)

# **Guide to NEW .4 hp Die Grinders**

Overview of NEW Dynabrade .4 hp Die Grinders, and Previous Models Being Replaced

#### **Right Angle Models**

• All include 1/4" and 6 mm Collets.

#### Front Exhaust

NEW Model No.	Motor RPM	Page No.	Previous 1/4" Model	Previous 6 mm Model
47800	12,000	57	51800	51803
47801	15,000	57	51801	51804
47802	20,000	57	51802	51805

#### Rear Exhaust, Extended Muffler

NEW Model No.	Motor RPM	Page No.	Previous 1/4" Model	Previous 6 mm Model
46000	12,000	57	50000	50003
46001	15,000	57	50001	50004
46002	20,000	57	50002	50005

#### Rear Exhaust

NEW Model No.	Motor RPM	Page No.	Previous 1/4" Model	Previous 6 mm Model
49425	3,200	57	53425	N/A
48315	12,000	57	52315	52318
48316	15,000	57	52316	52319
48317	20,000	57	52317	52320

#### **Angle-Head Model**

• 1/4" Collet

#### Rear Exhaust, Extended Muffler

NEW	Motor	Page	Previous	Previous
Model No.	RPM	No.	1/4" Model	6 mm Model
49420	3,200	Below	53420	

#### 7° Offset Models

• All include 1/4" and 6 mm Collets.

#### Rear Exhaust, Extended Muffler

NEW Model No.	Motor RPM	Page No.	Previous 1/4" Model	Previous 6 mm Model	
48205	25,000	58	52205	52251	
48207	30,000	58	52207	N/A	

#### Rear Exhaust

NEW Model No.	Motor RPM	Page No.	Previous 1/4" Model	Previous 6 mm Model	
48335	25,000	58	52335	52331	
48337	30,000	58	52337	52333	

#### Rear Exhaust, Extended Muffler (Slow Speed)

NEW Model No.	Motor RPM	Page No.	Previous 1/4" Model	Previous 6 mm Model	
47211	3,200	58	51211	51214	
47212	47212 5,000		51212	51215	

# .4 hp Die Grinder

**Angle-Head, Planetary Geared, Rear Exhaust** 



COLLET INSERTS PAGE 51

DYNASWIVEL® PAGE 223 COUPLER/PLUG PAGE 228

ACCESSORIES PAGE 222

**FOR USE WITH** 

## High-Quality Air-Powered Die Grinders

Model 49420 3,200 RPM, 1/4" Colle

- Includes 50055 Collet Assembly and extended rear exhaust muffler to reduce noise levels.
- Governor-controlled motor maintains speed under load.
- · Safety-lock lever is included
- · Optional 54585 Side Handle Assembly is available.
- Lightweight thermal-insulated housing reduces color air transmission and vibration to the operator.

Powerea Die Grinaers	Carbide Burrs, Rotary Files, Mounted Points and Discs
00 RPM, 1/4" Collet	NEW!  Model
DYNABRAD	49420
ided.	2.1"
ndle Assembly is available.	(53 mm)
ulated housing reduces cold	₩ 1

Model	Motor	Motor	Sound	Maximum Air Flow	Hose I.D. Size	Air Inlet	Tool	Weight	Length	Diameter
Number	hp (W)	RPM	Level	SCFM (L/Min)	Inch (mm)	Thread	Thread	Pound (kg)	Inch (mm)	Inch (mm)
49420	.4 (298)	3,200	80 dB(A)	26 (736)	1/4 (6)	1/4" NPT	1/4"-28 Female	1.9 (0.8)	11.7 (296)	

## **Right Angle and 7° Offset Models**

See Our Features and Benefits: Discover The Dynabrade Difference!

Available in speeds of 3,200 RPM, 5,000 RPM, 12,000 RPM, 15,000 RPM, 20,000 RPM, 25,000 RPM and 30,000 RPM.

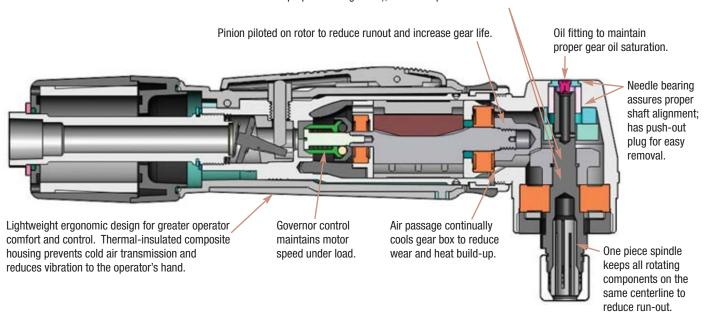
Tools include Kevlar® phenolic vanes for longer life.

Registered trademark of DuPont de Nemours, El, & Co., Inc.

See all models on pages 57-58!



Features dual wick lubrication system, saturated with gear oil for extended gear life (over 700 hours with proper use of gear oil), increased performance and reduced downtime.



#### Features and Advantages

- Kevlar® phenolic vanes for longer life.
- · Lightweight ergonomic design for greater comfort and control.
- One-piece spindle keeps all rotating components on the same centerline for reduced run-out, which means lower vibration levels for enhanced operator comfort.
- Front and rear exhaust models. Air passage to continually cool the gear box gears last longer!
- Pinion piloted on rotor to reduce run-out.
- Needle bearing assures proper shaft alignment.
- Dual wick lubrication system saturated with gear oil for extended gear life – over 700 hours. This helps administer the right amount and keep the gear oil on the metal gears.
- Highest horsepower and torque levels of any similar competitive product.

#### **Benefits**

- Increased performance from higher torque levels. You can really "work" these tools. Stall out torque is the highest in the marketplace.
- We use Gear Oil as opposed to grease. Gear Oil is specially formulated to STICK TO METAL. Grease does not stick and the centrifugal force of the spinning gears throws the grease away from the metal surface.
- Longer gear life means reduced downtime and less costly repairs.
- Front and rear exhaust models user can decide which configuration is right for them. More choice means more control of their purchase.

- Insulated housings provide "warm tools" for the users and helps prevent worker's injuries like "white finger".
- Lower vibration levels help prevent worker injuries such as Carpal Tunnel Syndrome. Machines are easier to use because they do not "buzz" in your hands. Workers can use smooth running machines longer.
- Low profile machines are ideal for "hard-to-reach" areas. A performance plus!
- All machines are perfectly compatible with all Dynabrade Accessories.
   Providing systemized solutions for our customers is a key to Dynabrade's success.

## **COUPLER/PLUG PAGE 228**

**COLLET INSERTS** PAGE 51

**DYNAJET PAGE 224** 

**ACCESSORIES PAGE 222** 

Model 48315

## **Right Angle, Front and Rear Exhaust**

## High-Quality Air-Powered Die Grinders

#### Front Exhaust Models

· Governor-controlled motor maintains speed under load.

#### Model 47800

12,000 RPM, 1/4" & 6 mm Collets

#### Model 47801

15,000 RPM, 1/4" & 6 mm Collets

#### Model 47802

20,000 RPM, 1/4" & 6 mm Collets





Model Number	Motor hp (W)	Motor RPM	Sound Level	Maximum Air Flow SCFM (L/Min)	Hose I.D. Size Inch (mm)	Air Inlet Thread	Air Pressure PSIG (Bar)	Weight Pound (kg)	Length Inch (mm)	Height Inch (mm)
47800	.4 (298)	12,000	84 dB(A)	25 (708)	1/4 (6)	1/4" NPT	90 (6.2)	1.0 (.46)	6 (150)	2.9 (73)
47801	.4 (298)	15,000	86 dB(A)	25 (708)	1/4 (6)	1/4" NPT	90 (6.2)	1.0 (.46)	6 (150)	2.9 (73)
47802	.4 (298)	20,000	85 dB(A)	25 (708)	1/4 (6)	1/4" NPT	90 (6.2)	1.0 (.46)	6 (150)	2.9 (73)

Tune-Up Kit: No. 96541 (page 267)

#### Rear Exhaust Models with Extended Muffler

• Governor-controlled motor maintains speed under load.

#### Model 46000

12,000 RPM, 1/4" & 6 mm Collets

#### Model 46001

15,000 RPM, 1/4" & 6 mm Collets

#### Model 46002

20,000 RPM, 1/4" & 6 mm Collets





Model Number	Motor hp (W)	Motor RPM	Sound Level	Maximum Air Flow SCFM (L/Min)	Hose I.D. Size Inch (mm)	Air Inlet Thread	Air Pressure PSIG (Bar)	Weight Pound (kg)	Length Inch (mm)	Height Inch (mm)
46000	.4 (298)	12,000	78 dB(A)	25 (708)	1/4 (6)	1/4" NPT	90 (6.2)	1.2 (.55)	8 (203)	2.9 (73)
46001	.4 (298)	15,000	75 dB(A)	25 (708)	1/4 (6)	1/4" NPT	90 (6.2)	1.2 (.55)	8 (203)	2.9 (73)
46002	.4 (298)	20,000	78 dB(A)	25 (708)	1/4 (6)	1/4" NPT	90 (6.2)	1.2 (.55)	8 (203)	2.9 (73)

Tune-Up Kit: No. 96541 (page 267)

#### Rear Exhaust Models with Standard Muffler

· Governor-controlled motor maintains speed under load.

#### Model 49425

3,200 RPM, 1/4" & 6 mm Collets

#### Model 48315

12,000 RPM, 1/4" & 6 mm Collets

#### Model 48316

15,000 RPM, 1/4" & 6 mm Collets

#### **Model 48317**

20,000 RPM, 1/4" & 6 mm Collets



l.	
IEWI	
TEVI E	
	The state of the s

Model Number	Motor hp (W)	Motor RPM	Sound Level	Maximum Air Flow SCFM (L/Min)	Hose I.D. Size Inch (mm)	Air Inlet Thread	Air Pressure PSIG (Bar)	Weight Pound (kg)	Length Inch (mm)	Height Inch (mm)
48315	.4 (298)	12,000	81 dB(A)	25 (708)	1/4 (6)	1/4" NPT	90 (6.2)	1 (.47)	6.5 (164)	2.9 (73)
48316	.4 (298)	15,000	79 dB(A)	25 (708)	1/4 (6)	1/4" NPT	90 (6.2)	1 (.47)	6.5 (164)	2.9 (73)
48317	.4 (298)	20,000	83 dB(A)	25 (708)	1/4 (6)	1/4" NPT	90 (6.2)	1 (.47)	6.5 (164)	2.9 (73)
49425	.4 (298)	3,200	81 dB(A)	25 (708)	1/4 (6)	1/4" NPT	90 (6.2)	1.5 (.68)	7.7 (196)	2.9 (73)

## 7° Offset, Front and Rear Exhaust



**COLLET INSERTS PAGE 51** 

**COUPLER/PLUG PAGE 228** 

**DYNAJET PAGE 224** 

**ACCESSORIES PAGE 222** 

## High-Quality Air-Powered Die Grinders

Front Exhaust Models

Model 52204

25,000 RPM, 1/4" & 6 mm Collets

Model 52206

30,000 RPM, 1/4" & 6 mm Collets



**FOR USE WITH** Carbide Burrs, Rotary Files, **Mounted Points and Discs** SEE PAGE 251

48205



Model Number	Motor hp (W)	Motor RPM	Sound Level	Maximum Air Flow SCFM (L/Min)	Hose I.D. Size Inch (mm)	Air Inlet Thread	Air Pressure PSIG (Bar)	Weight Pound (kg)	Length Inch (mm)	Height Inch (mm)
52204	.4 (298)	25,000	70 dB(A)	18 (510)	1/4 (6)	1/4" NPT	90 (6.2)	1.0 (.5)	6 (152)	3-3/4 (94)
52206	.4 (298)	30,000	75 dB(A)	21 (595)	1/4 (6)	1/4" NPT	90 (6.2)	1.0 (.5)	6 (152)	3-3/4 (94)

Tune-Up Kit: No. 96048 (page 267)

Rear Exhaust Models with Extended Muffler

#### Model 48205

25,000 RPM, 1/4" & 6 mm Collets

#### Model 48207

30.000 RPM, 1/4" & 6 mm Collets

See page 69 for Vacuum Models!



C	PER
Gear	rless

Model Number	Motor hp (W)	Motor RPM	Sound Level	Maximum Air Flow SCFM (L/Min)	Hose I.D. Size Inch (mm)	Air Inlet Thread	Air Pressure PSIG (Bar)	Weight Pound (kg)	Length Inch (mm)	Height Inch (mm)
48205	.4 (298)	25,000	71 dB(A)	23 (651)	1/4 (6)	1/4" NPT	90 (6.2)	1.3 (.57)	8.9 (225)	3.8 (97)
48207	.4 (298)	30,000	72 dB(A)	23 (651)	1/4 (6)	1/4" NPT	90 (6.2)	1.3 (.57)	8.9 (225)	3.8 (97)

Tune-Up Kit: No. 96541 (page 267)

Rear Exhaust Models with Standard Muffler

#### Model 48335

25,000 RPM, 1/4" & 6 mm Collets

#### Model 48337

30,000 RPM, 1/4" & 6 mm Collets





Model 47211

Model Number	Motor hp (W)	Motor RPM	Sound Level	Maximum Air Flow SCFM (L/Min)	Hose I.D. Size Inch (mm)	Air Inlet Thread	Air Pressure PSIG (Bar)	Weight Pound (kg)	Length Inch (mm)	Height Inch (mm)
48335	.4 (298)	25,000	73 dB(A)	23 (651)	1/4 (6)	1/4" NPT	90 (6.2)	1 (.47)	7.3 (186)	3.8 (97)
48337	.4 (298)	30,000	74 dB(A)	23 (651)	1/4 (6)	1/4" NPT	90 (6.2)	1 (.47)	7.3 (186)	3.8 (97)

Tune-Up Kit: No. 96541 (page 267)

#### Rear Exhaust Models with Extended Muffler (Slow Speed)

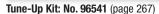
- · Both models are planetary geared.
- Slow speeds allow additional use as buffer/polisher.

#### Model 47211

**Model 47212** 

3,200 RPM, 1/4" & 6 mm Collets 5,000 RPM, 1/4" & 6 mm Collets





Straight-Line, Gearless, Front Exhaust

ADD-ONS

COLLET INSERTS
PAGE 51

DYNASWIVEL® PAGE 223 COUPLER/PLUG PAGE 228

ACCESSORIES PAGE 222

**FOR USE WITH** 

Carbide Burrs, Rotary Files, Mounted Points and Discs

SEE PAGE 251

## High-Quality Air-Powered Die Grinders

Gearless for reduced maintenance and downtime.

Model 51300

15,000 RPM, 1/4" & 6 mm Collets

Model 51301

18,000 RPM, 1/4" & 6 mm Collets

**Model 51302** 

20,000 RPM, 1/4" & 6 mm Collets

**Model 51303** 

24,000 RPM, 1/4" & 6 mm Collets





Model lumber	Motor hp (W)	Motor RPM	Sound Level	Maximum Air Flow SCFM (L/Min)	Hose I.D. Size Inch (mm)	Air Inlet Thread	Tool Thread	Weight Pound (kg)	Length Inch (mm)	Height Inch (mm)
51300	.5 (373)	15,000	78 dB(A)	24 (680)	3/8 (10)	1/4" NPT	3/8"-24 Male	1.5 (0.7)	7 (178)	1-7/8 (48)
51301	.5 (373)	18,000	78 dB(A)	24 (680)	3/8 (10)	1/4" NPT	3/8"-24 Male	1.5 (0.7)	7 (178)	1-7/8 (48)
51302	.5 (373)	20,000	80 dB(A)	25 (708)	3/8 (10)	1/4" NPT	3/8"-24 Male	1.5 (0.7)	7 (178)	1-7/8 (48)
51303	.5 (373)	14,000	83 dB(A)	26 (736)	3/8 (10)	1/4" NPT	3/8"-24 Male	1.5 (0.7)	7 (178)	1-7/8 (48)

Tune-Up Kit: No. 95600 (page 267) • Additional Specifications: Air Pressure 90 PSIG (6.2 Bar)

# .5 hp Die Grinders

Straight-Line, Gearless, Rear Exhaust



COLLET INSERTS
PAGE 51

COUPLER/PLUG PAGE 228 DYNAJET PAGE 224

ACCESSORIES PAGE 222

**FOR USE WITH** 

Carbide Burrs, Rotary Files, Mounted Points and Discs

SEE PAGE 251

## High-Quality Air-Powered Die Grinders

- · Gearless for reduced maintenance and downtime.
- Extended rear exhaust muffler design ensures lowest sound level.

#### Model 51304

15,000 RPM, 1/4" & 6 mm Collets

**Model 51305** 

18,000 RPM, 1/4" & 6 mm Collets

Model 51306

20,000 RPM, 1/4" & 6 mm Collets

Model 51307

24,000 RPM, 1/4" & 6 mm Collets





Model Number	Motor hp (W)	Motor RPM	Sound Level	Maximum Air Flow SCFM (L/Min)	Hose I.D. Size Inch (mm)	Air Inlet Thread	Tool Thread	Weight Pound (kg)	Length Inch (mm)	Height Inch (mm)
51304	.5 (373)	15,000	76 dB(A)	25 (708)	3/8 (10)	1/4" NPT	3/8"-24 Male	1.8 (0.8)	9-1/4 (235)	1-7/8 (48)
51305	.5 (373)	18,000	74 dB(A)	26 (736)	3/8 (10)	1/4" NPT	3/8"-24 Male	1.8 (0.8)	9-1/4 (235)	1-7/8 (48)
51306	.5 (373)	20,000	75 dB(A)	27 (765)	3/8 (10)	1/4" NPT	3/8"-24 Male	1.8 (0.8)	9-1/4 (235)	1-7/8 (48)
51307	.5 (373)	14,000	76 dB(A)	27 (765)	3/8 (10)	1/4" NPT	3/8"-24 Male	1.8 (0.8)	9-1/4 (235)	1-7/8 (48)

Tune-Up Kit: No. 96530 (page 267) • Additional Specifications: Air Pressure 90 PSIG (6.2 Bar)

## Straight-Line, Extension Models, Rear Exhaust



## High-Quality Air-Powered Die Grinders

- Extension Die Grinder with 3" workable reach.
- Extended rear exhaust muffler design ensures lowest sound level.

**FOR USE WITH** Carbide Burrs, Rotary Files, **Mounted Points and Discs** SEE PAGE 251

#### Model 53510

18,000 RPM, 1/4" & 6 mm Collets

#### Model 53511

20,000 RPM, 1/4" & 6 mm Collets



Dynaswivel® air line connector is ideal for use with most air tools. It improves tool maneuverability, minimizes operator fatigue and extends hose life. (See page 223.)



• Extension Die Grinder with 7-1/4" workable reach.

 Extended rear exhaust muffler design ensures lowest sound level.

#### Model 53501 18,000 RPM, 1/4" & 6 mm Collets

#### Model 53502

20,000 RPM, 1/4" & 6 mm Collets



Model Number	Motor hp (W)	Motor RPM	Sound Level	Maximum Air Flow SCFM (L/Min)	Hose I.D. Size Inch (mm)	Air Inlet Thread	Air Pressure PSIG (Bar)	Weight Pound (kg)	Length Inch (mm)	Height Inch (mm)
53501	.5 (373)	18,000	72 dB(A)	30 (850)	3/8 (10)	1/4" NPT	90 (6.2)	3.2 (1.5)	17-7/8 (454)	1-7/8 (48)
53502	.5 (373)	20,000	74 dB(A)	31 (878)	3/8 (10)	1/4" NPT	90 (6.2)	3.2 (1.5)	17-7/8 (454)	1-7/8 (48)
53510	.5 (373)	18,000	72 dB(A)	30 (850)	3/8 (10)	1/4" NPT	90 (6.2)	2.5 (1.1)	12-7/8 (327)	1-7/8 (48)
53511	.5 (373)	20,000	74 dB(A)	31 (878)	3/8 (10)	1/4" NPT	90 (6.2)	2.5 (1.1)	12-7/8 (327)	1-7/8 (48)

Tune-Up Kit: No. 96007 (page 267)

# .5 hp Die Grinders

**Steel Housings, Straight-Line, Front & Rear Exhaust** 



**COLLET INSERTS PAGE 51** 

> **DYNAJET PAGE 224**

**FOR USE WITH** 

Carbide Burrs, Rotary Files, **Mounted Points and Discs** 

SEE PAGE 251

#### Steel Housings for Increased Durability!

Model 53807

Model 53808

Front Exhaust

Rear Exhaust

- 24,000 RPM, 1/4" Collet.
- Ideal for use in foundries, welding operations and shipyards.
- Rubber Grip Housing reduces vibration and cold air transmission.
- · Safety Lock Lever standard on all models.



See .7 hp Steel Housing models on page 64!

Model Number	Motor hp (W)	Motor RPM	Sound Level	Exhaust	Maximum Air Flow SCFM (L/Min)	Air Inlet Thread	Air Pressure PSIG (Bar)	Weight Pound (kg)	Length Inch (mm)	Height Inch (mm)
53807	.5 (373)	24,000	82 dB(A)	Front	30 (850)	1/4" NPT	90 (6.2)	1.9 (0.86)	5-5/8 (143)	1-3/4 (45)
53808	.5 (373)	24,000	77 dB(A)	Rear	29 (821)	1/4" NPT	90 (6.2)	2.1 (0.95)	6-11/16 (170)	1-3/4 (45)

7° Offset, Short Shank, Gearless, Front Exhaust



## High-Quality Air-Powered Die Grinders

Gearless for reduced maintenance and downtime.

Model 52211

18,000 RPM, 1/4" & 6 mm Collets

**Model 52212** 

20,000 RPM, 1/4" & 6 mm Collets

Model 52213

24,000 RPM, 1/4" & 6 mm Collets







Model Number	Motor hp (W)	Motor RPM	Sound Level	Maximum Air Flow SCFM (L/Min)	Hose I.D. Size Inch (mm)	Air Inlet Thread	Air Pressure PSIG (Bar)	Weight Pound (kg)	Length Inch (mm)	Height Inch (mm)
52211	.5 (373)	18,000	74 dB(A)	28 (793)	3/8 (10)	1/4" NPT	90 (6.2)	1.7 (0.8)	6 (152)	4-1/2 (114)
52212	.5 (373)	20,000	74 dB(A)	28 (793)	3/8 (10)	1/4" NPT	90 (6.2)	1.7 (0.8)	6 (152)	4-1/2 (114)
52213	.5 (373)	24,000	79 dB(A)	28 (793)	3/8 (10)	1/4" NPT	90 (6.2)	1.7 (0.8)	6 (152)	4-1/2 (114)

Tune-Up Kit: No. 96044 (page 267)

# .5 hp Die Grinders

7° Offset, Short Shank, Gearless, Rear Exhaust

# **DYNAJET**

**COLLET INSERTS PAGE 51** 

**PAGE 224** 

**FOR USE WITH** 

Carbide Burrs, Rotary Files, **Mounted Points and Discs** SEE PAGE 251

## High-Quality Air-Powered Die Grinders

- Gearless for reduced maintenance and downtime.
- Extended rear exhaust muffler design ensures lowest sound level.

#### Model 52221

18,000 RPM, 1/4" Collet

Model 52222

20,000 RPM, 1/4" Collet

**Model 52223** 

24,000 RPM, 1/4" Collet









Model Number	Motor hp (W)	Motor RPM	Sound Level	Maximum Air Flow SCFM (L/Min)	Hose I.D. Size Inch (mm)	Air Inlet Thread	Air Pressure PSIG (Bar)	Weight Pound (kg)	Length Inch (mm)	Height Inch (mm)
52221	.5 (373)	18,000	73 dB(A)	23 (651)	3/8 (10)	1/4" NPT	90 (6.2)	2.0 (0.9)	8-1/8 (206)	4-1/2 (114)
52222	.5 (373)	20,000	76 dB(A)	25 (708)	3/8 (10)	1/4" NPT	90 (6.2)	2.0 (0.9)	8-1/8 (206)	4-1/2 (114)
52223	.5 (373)	24,000	74 dB(A)	27 (765)	3/8 (10)	1/4" NPT	90 (6.2)	2.0 (0.9)	8-1/8 (206)	4-1/2 (114)

7° Offset, Long Shank, Gearless



**COLLET INSERTS PAGE 51** 

**COUPLER/PLUG PAGE 228** 

**DYNAJET PAGE 224** 

**ACCESSORIES PAGE 222** 

## High-Quality Air-Powered Die Grinders

#### Front Exhaust Models

· Gearless for reduced maintenance and downtime.

Model 52216

15,000 RPM, 1/4" Collet

**Model 52218** 

20.000 RPM. 1/4" Collet



**FOR USE WITH** Carbide Burrs, Rotary Files, **Mounted Points and Discs** SEE PAGE 251



Model Number	Motor hp (W)	Motor RPM	Sound Level	Maximum Air Flow SCFM (L/Min)	Hose I.D. Size Inch (mm)	Air Inlet Thread	Tool Thread	Weight Pound (kg)	Length Inch (mm)	Height Inch (mm)
52216	.5 (373)	15,000	75 dB(A)	26 (736)	3/8 (10)	1/4" NPT	3/8"-24 Male	2.0 (0.9)	6 (152)	5-1/2 (140)
52218	.5 (373)	20,000	74 dB(A)	28 (793)	3/8 (10)	1/4" NPT	3/8"-24 Male	2.0 (0.9)	6 (152)	5-1/2 (140)

Tune-Up Kit: No. 96044 (page 267) • Additional Specifications: Air Pressure 90 PSIG (6.2 Bar)

#### Rear Exhaust Model

#### Model 52267 15,000 RPM, 1/4" Collet

- · Gearless for reduced maintenance and downtime.
- Extended rear exhaust muffler design ensures lowest sound level.





Model	Motor	Motor	Sound	Maximum Air Flow	Hose I.D. Size	Air Inlet	Tool	Weight	Length	Height
Number	hp (W)	RPM	Level	SCFM (L/Min)	Inch (mm)	Thread	Thread	Pound (kg)	Inch (mm)	Inch (mm)
52267	.5 (373)	15,000	72 dB(A)	21 (595)	3/8 (10)	1/4" NPT	3/8"-24 Male	2.0 (0.9)	8-1/8 (207)	

Tune-Up Kit: No. 96044 (page 267) • Additional Specifications: Air Pressure 90 PSIG (6.2 Bar)

# .55 hp Die Grinder

## Right Angle, Gearless, Rear Exhaust



**COLLET INSERTS PAGE 51** 

**DYNASWIVEL® PAGE 223** 

**COUPLER/PLUG PAGE 228** 

**ACCESSORIES PAGE 222** 

## High-Quality Air-Powered Die Grinders

#### Model 52280 15,000 RPM, 1/4" Collet

- · Powerful high-torque air motor.
- · Gearless for reduced maintenance and downtime.
- Optional safety-lock lever available.
- · Extended rear exhaust muffler design ensures lowest sound level.



**FOR USE WITH** Carbide Burrs, Rotary Files, **Mounted Points and Discs** SEE PAGE 251



Model	Motor	Motor	Sound	Maximum Air Flow	Hose I.D. Size	Air Inlet	Tool	Weight	Length	Height
Number	hp (W)	RPM	Level	SCFM (L/Min)	Inch (mm)	Thread	Thread	Pound (kg)	Inch (mm)	Inch (mm)
52280	.5 (373)	15,000	75 dB(A)	33 (934)	1/4 (6)	1/4" NPT	3/8"-24 Male	2.3 (1.0)	8-1/8 (207)	

## Straight-Line, Front Exhaust



COLLET INSERTS PAGE 51

COUPLER/PLUG PAGE 228 DYNAJET PAGE 224

ACCESSORIES PAGE 222

## High-Quality Air-Powered Die Grinders

**Model 52256** 

15,000 RPM, 1/4" & 6 mm Collets

**Model 52257** 

18,000 RPM, 1/4" & 6 mm Collets

Model 52258

20,000 RPM, 1/4" & 6 mm Collets



FOR USE WITH
Carbide Burrs, Rotary Files,
Mounted Points and Discs
SEE PAGE 251

Model Number	Motor hp (W)	Motor RPM	Sound Level	Maximum Air Flow SCFM (L/Min)	Hose I.D. Size Inch (mm)	Air Inlet Thread	Air Pressure PSIG (Bar)	Weight Pound (kg)	Length Inch (mm)	Height Inch (mm)
52256	.7 (522)	15,000	80 dB(A)	31 (878)	3/8 (10)	1/4" NPT	90 (6.2)	1.7 (0.8)	6 (152)	1-7/8 (48)
52257	.7 (522)	18,000	84 dB(A)	33 (935)	3/8 (10)	1/4" NPT	90 (6.2)	1.7 (0.8)	6 (152)	1-7/8 (48)
52258	.7 (522)	20,000	89 dB(A)	34 (963)	3/8 (10)	1/4" NPT	90 (6.2)	1.7 (0.8)	6 (152)	1-7/8 (48)

Tune-Up Kit: No. 96045 (page 267)

# .7 hp Die Grinders

Straight-Line, Rear Exhaust



COLLET INSERTS PAGE 51

DYNASWIVEL® PAGE 223 COUPLER/PLUG PAGE 228

ACCESSORIES PAGE 222

**FOR USE WITH** 

Carbide Burrs, Rotary Files, Mounted Points and Discs SEE PAGE 251

## High-Quality Air-Powered Die Grinders

• Extended rear exhaust muffler design ensures lowest sound level.

#### **Model 52100**

950 RPM, 1/4" & 6 mm Collets

Model 52101

3,400 RPM, 1/4" & 6 mm Collets

**Model 52102** 

4,500 RPM, 1/4" & 6 mm Collets

**Model 52276** 

15,000 RPM, 1/4" & 6 mm Collets

Model 52277

18,000 RPM, 1/4" & 6 mm Collets

**Model 52278** 

20,000 RPM, 1/4" & 6 mm Collets



Model Number	Motor hp (W)	Motor RPM	Sound Level	Maximum Air Flow SCFM (L/Min)	Hose I.D. Size Inch (mm)	Air Inlet Thread	Tool Thread	Weight Pound (kg)	Length Inch (mm)	Height Inch (mm)
52100	.7 (522)	950	81 dB(A)	34 (957)	3/8 (10)	1/4" NPT	1/2"-20 Male	3.6 (1.6)	12-1/2 (318)	1-7/8 (48)
52101	.7 (522)	3,400	79 dB(A)	35 (977)	3/8 (10)	1/4" NPT	1/2"-20 Male	2.7 (1.2)	9-1/2 (241)	1-7/8 (48)
52102	.7 (522)	4,500	79 dB(A)	35 (977)	3/8 (10)	1/4" NPT	1/2"-20 Male	2.7 (1.2)	9-1/2 (241)	1-7/8 (48)
52276	.7 (522)	15,000	77 dB(A)	32 (906)	3/8 (10)	1/4" NPT	-	2.3 (0.7)	8-1/8 (206)	1-7/8 (48)
52277	.7 (522)	18,000	78 dB(A)	34 (957)	3/8 (10)	1/4" NPT	_	2.3 (0.7)	8-1/8 (206)	1-7/8 (48)
52278	.7 (522)	20,000	78 dB(A)	37 (1,048)	3/8 (10)	1/4" NPT	-	2.3 (0.7)	8-1/8 (206)	1-7/8 (48)

## Steel Housings, Straight-Line, Front & Rear Exhaust



**FOR USE WITH** 

Carbide Burrs, Rotary Files, Mounted Points and Discs SEE PAGE 251

#### Steel Housings for Increased Durability!

#### Model 53811

**Model 53812** 

#### Front Exhaust

Rear Exhaust

- 20,000 RPM, 1/4" collet.
- Ideal for use in foundries, welding operations and shipyards.
- Rubber Grip Housing reduces vibration and cold air transmission.
- · Safety-lock lever standard on all models.



See .5 hp Steel Housing models on page 60!



Model

Model Number	Motor hp (W)	Motor RPM	Sound Level	Exhaust	Maximum Air Flow SCFM (L/Min)	Air Inlet Thread	Air Pressure PSIG (Bar)	Weight Pound (kg)	Length Inch (mm)	Height Inch (mm)
53811	.7 (522)	20,000	83 dB(A)	Front	37 (1,048)	1/4" NPT	90 (6.2)	2.2 (1.0)	6-1/8 (156)	1-3/4 (45)
53812	.7 (522)	20,000	79 dB(A)	Rear	38 (1,076)	1/4" NPT	90 (6.2)	2.3 (1.04)	7-1/4 (184)	1-3/4 (45)

Tune-Up Kit: No. 98623 (page 267)

# .7 hp Extension Die Grinder

Steel Housing, Straight-Line, Rear Exhaust

# ADD-ONS CO

COLLET INSERTS
PAGE 51

**DYNAJET**PAGE 224

## Steel Housing for Increased Durability!

#### Model 53781

#### Rear Exhaust

- 20,000 RPM, 1/4" collet.
- Extension model allows operator to extend into work pieces that require a longer reach.
- · Designed for two-hand use with minimal vibration.
- Rubber Grip Housing reduces vibration and cold air transmission to operator.
- · Safety-lock lever standard on all models.



Model Number	Motor hp (W)	Motor RPM	Sound Level	Exhaust	Maximum Air Flow SCFM (L/Min)	Air Inlet Thread	Air Pressure PSIG (Bar)	Weight Pound (kg)	Length Inch (mm)	Height Inch (mm)
53781	.7 (522)	20,000	80 dB(A)	Rear	39 (1,104)	1/4" NPT	90 (6.2)	4 (1.8)	13.6 (346)	1.7 (45)

# COLLET INSERTS PAGE 51 DYNASWIVEL® PAGE 223

## **Composite & Steel Housings, Right Angle, Rear Exhaust**

Dynabrade's NEW .7 hp (522 W) Die Grinders offer rapid material removal, deburring, finishing and polishing. These top-quality tools will provide countless solutions to manufacturing and fabrication industries, foundries, die shops, welding operations, nuclear facilities, shipyards and more!

FOR USE WITH Carbide Burrs, Rotary Files, Mounted Points and Discs SEE PAGE 251

#### **Composite Housing Models**

- All models include 1/4" and 6 mm Collet Insert.
- · Offered in standard and extended tool body lengths.
- Thermal-insulated handle reduces cold air transmission to operator.
- Tools include lightweight aluminum head.
- Safety-lock throttle lever prevents accidental startup of tool.

Model 54343 12,000 RPM

Model 54347
12,000 RPM, Extended

 Allows additional reach of 3-3/8" (86 mm)! **Model 54359** 

18,000 RPM

Model 54363
18,000 RPM, Extended

 Allows additional reach of 3-3/8" (86 mm)!



Model Number	Motor RPM	Motor hp (W)	Sound Level	Maximum Air Flow SCFM (L/Min)	Collets Included	Air Inlet Thread	Hose I.D. Size Inch (mm)	Weight Pound (kg)	Length Inch (mm)	Height Inch (mm)
54343	.7 (522)	12,000	80 dB(A)	38 (1,076)	1/4" & 6 mm	1/4" NPT	3/8 (10)	2.2 (1)	7-7/8 (200)	2-7/8 (73)
54347	.7 (522)	12,000	80 dB(A)	40 (1,133)	1/4" & 6 mm	1/4" NPT	3/8 (10)	3 (1.4)	11-1/4 (287)	2-7/8 (73)
54359	.7 (522)	18,000	79 dB(A)	41 (1,161)	1/4" & 6 mm	1/4" NPT	3/8 (10)	2.2 (1)	7-7/8 (200)	2-7/8 (73)
54363	.7 (522)	18,000	80 dB(A)	41 (1,161)	1/4" & 6 mm	1/4" NPT	3/8 (10)	3 (1.4)	11-1/4 (287)	2-7/8 (73)

Tune-Up Kit: No. 96680; Model 54363 – No. 98623 (page 267) • Additional Specifications: Air Pressure 90 PSIG (6.2 Bar)

#### Steel Housing Models

- All models include 1/4" and 6 mm Collet Insert.
- Rugged steel housing and head for increased durability in abusive environments.
- Offered in standard and extended tool body lengths.
- · Rubber grip housing reduces cold air transmission to operator.
- · Safety-lock throttle lever prevents accidental startup of tool.

Model 54369 12,000 RPM

Model 54374

12,000 RPM, Extended

 Allows additional reach of 3-3/8" (86 mm)! Model 54387 18,000 RPM

Model 54391

18,000 RPM, Extended

 Allows additional reach of 3-3/8" (86 mm)!



Model Number	Motor RPM	Motor hp (W)	Sound Level	Maximum Air Flow SCFM (L/Min)	Collets Included	Air Inlet Thread	Hose I.D. Size Inch (mm)	Weight Pound (kg)	Length Inch (mm)	Height Inch (mm)
54369	.7 (522)	12,000	77 dB(A)	39 (1,104)	1/4" & 6 mm	1/4" NPT	3/8 (10)	3 (1.4)	8 (203)	2-7/8 (73)
54374	.7 (522)	12,000	79 dB(A)	40 (1,133)	1/4" & 6 mm	1/4" NPT	3/8 (10)	3.8 (1.7)	11-3/8 (289)	2-7/8 (73)
54387	.7 (522)	18,000	80 dB(A)	41 (1,161)	1/4" & 6 mm	1/4" NPT	3/8 (10)	3 (1.4)	8 (203)	2-7/8 (73)
54391	.7 (522)	18,000	77 dB(A)	41 (1,161)	1/4" & 6 mm	1/4" NPT	3/8 (10)	3.8 (1.7)	11-3/8 (289)	2-7/8 (73)

Tune-Up Kit: No. 98623; Model 54391 - No. 96045 (page 267) • Additional Specifications: Air Pressure 90 PSIG (6.2 Bar)

7° Offset, Gearless



COLLET INSERTS PAGE 51

DYNASWIVEL® PAGE 223 COUPLER/PLUG PAGE 228

ACCESSORIES PAGE 222

## High-Quality Air-Powered Die Grinders

#### Short Shank, Front Exhaust Models

• Gearless for reduced maintenance and downtime.

Model 52289 18,000 RPM, 1/4" & 6 mm Collets

**Model 52290** 20,000 RPM 1/4" & 6 mm Collets



FOR USE WITH
Carbide Burrs, Rotary Files,
Mounted Points and Discs
SEE PAGE 251



Model Number	Motor hp (W)	Motor RPM	Sound Level	Maximum Air Flow SCFM (L/Min)	Hose I.D. Size Inch (mm)	Air Inlet Thread	Tool Thread	Weight Pound (kg)	Length Inch (mm)	Height Inch (mm)
52289	.7 (522)	18,000	87 dB(A)	35 (991)	3/8 (10)	1/4" NPT	3/8"-24 Male	1.7 (0.8)	6 (152)	5-1/8 (130)
52290	.7 (522)	20,000	84 dB(A)	36 (1,020)	3/8 (10)	1/4" NPT	3/8"-24 Male	1.7 (0.8)	6 (152)	5-1/8 (130)

Tune-Up Kit: No. 96045 (page 267) • Additional Specifications: Air Pressure 90 PSIG (6.2 Bar)

#### Short Shank, Rear Exhaust Models

· Gearless for reduced maintenance and downtime.

Extended rear exhaust muffler design ensures lowest sound level.

#### Model 52293

18,000 RPM, 1/4" & 6 mm Collets

#### Model 52294

20,000 RPM, 1/4" & 6 mm Collets

#### Model 52297

20,000 RPM, 1/4" Collet, with Side Handle



See page 70 for Vacuum Models!



Gearless

Model Number	Motor hp (W)	Motor RPM	Sound Level	Maximum Air Flow SCFM (L/Min)	Hose I.D. Size Inch (mm)	Air Inlet Thread	Air Pressure PSIG (Bar)	Weight Pound (kg)	Length Inch (mm)	Height Inch (mm)
52293	.7 (522)	18,000	77 dB(A)	34 (963)	3/8 (10)	1/4" NPT	90 (6.2)	1.7 (0.8)	6 (152)	5-1/8 (130)
52294	.7 (522)	20,000	74 dB(A)	37 (1,048)	3/8 (10)	1/4" NPT	90 (6.2)	1.7 (0.8)	6 (152)	5-1/8 (130)
52297	.7 (522)	20,000	74 dB(A)	37 (1,048)	3/8 (10)	1/4" NPT	90 (6.2)	1.7 (0.8)	6 (152)	5-1/8 (130)

Tune-Up Kit: No. 96045 (page 267)

#### Long Shank, Front Exhaust Models

· Gearless for reduced maintenance and downtime.

#### **Model 52242**

20,000 RPM, 1/4" & 6 mm Collets



Dynaswivel® air line connector is ideal for use with most air tools. It improves tool maneuverability, minimizes operator fatigue and extends hose life. (See page 223.)







Model	Motor	Motor	Sound	Maximum Air Flow	Hose I.D. Size	Air Inlet	Tool	Weight	Length	Height
Number	hp (W)	RPM	Level	SCFM (L/Min)	Inch (mm)	Thread	Thread	Pound (kg)	Inch (mm)	Inch (mm)
52242	.7 (522)	20,000	80 dB(A)	28 (793)	3/8 (10)	1/4" NPT	3/8"-24 Male	1.7 (0.8)	6 (152)	

## Straight-Line, Rear Exhaust



COLLET INSERTS PAGE 51

COUPLER/PLUG PAGE 228 DYNAJET PAGE 224

ACCESSORIES PAGE 222

# FOR USE WITH Carbide Burrs, Rotary Files, Mounted Points and Discs SEE PAGE 251

## High-Quality Air-Powered Die Grinders

#### **Planetary Geared Models**

- Governor-controlled to maintain RPM under heavy load and deliver optimal power.
- Safety-lock lever is standard on all models.
- Lightweight thermal-insulated housing reduces cold air transmission and vibration to operator.

#### Model 52660

950 RPM, 1/4" & 6 mm Collets

Model 52662

3,400 RPM, 1/4" & 6 mm Collets

Model 52663

4,500 RPM, 1/4" & 6 mm Collets



Model Number	Motor hp (W)	Motor RPM	Sound Level	Maximum Air Flow SCFM (L/Min)	Hose I.D. Size Inch (mm)	Air Inlet Thread	Air Pressure PSIG (Bar)	Weight Pound (kg)	Length Inch (mm)	Height Inch (mm)
52660	1 (744)	950	79 dB(A)	43 (1,218)	3/8 (10)	3/8" NPT	90 (6.2)	3.6 (1.6)	13-3/4 (384)	1-7/8 (48)
52662	1 (744)	3,400	78 dB(A)	43 (1,218)	3/8 (10)	3/8" NPT	90 (6.2)	3.1 (1.4)	12-1/2 (317)	1-7/8 (48)
52663	1 (744)	4,500	78 dB(A)	41 (1,161)	3/8 (10)	3/8" NPT	90 (6.2)	3.1 (1.4)	12-1/2 (317)	1-7/8 (48)

Tune-Up Kit: No. 96532 (page 267)

#### **Gearless Models**

- · Gearless for reduced maintenance and downtime.
- Governor-controlled to maintain RPM under heavy load and deliver optimal power.
- · Safety-lock lever is standard on all models.
- Lightweight thermal-insulated housing reduces cold air transmission and vibration to operator.

#### **Model 52665**

9,000 RPM, 1/4" & 6 mm Collets

#### Model 52666

12,000 RPM, 1/4" & 6 mm Collets

#### Model 52667

15,000 RPM, 1/4" & 6 mm Collets

Model 52668

18,000 RPM, 1/4" & 6 mm Collets

#### Model 52669

20,000 RPM, 1/4" & 6 mm Collets

See page 70 for Vacuum Models!



Use a carbide burr to easily blend weld seams.



Optional 53621 Overhose Assembly may be used to further reduce noise levels by as much as 5 dB(A). Overhose redirects exhaust away from operator and workpiece. Air line sold separately. (See page 247.)

Model Number	Motor hp (W)	Motor RPM	Sound Level	Maximum Air Flow SCFM (L/Min)	Hose I.D. Size Inch (mm)	Air Inlet Thread	Air Pressure PSIG (Bar)	Weight Pound (kg)	Length Inch (mm)	Height Inch (mm)
52665	1 (744)	9,000	80 dB(A)	36 (1,020)	3/8 (10)	3/8" NPT	90 (6.2)	2.1 (1.0)	10 (254)	1-7/8 (48)
52666	1 (744)	12,000	81 dB(A)	38 (1,076)	3/8 (10)	3/8" NPT	90 (6.2)	2.1 (1.0)	10 (254)	1-7/8 (48)
52667	1 (744)	15,000	77 dB(A)	39 (1,104)	3/8 (10)	3/8" NPT	90 (6.2)	2.1 (1.0)	10 (254)	1-7/8 (48)
52668	1 (744)	18,000	78 dB(A)	40 (1,133)	3/8 (10)	3/8" NPT	90 (6.2)	2.1 (1.0)	8-3/4 (221)	1-7/8 (48)
52669	1 (744)	20,000	79 dB(A)	44 (1,256)	3/8 (10)	3/8" NPT	90 (6.2)	2.1 (1.0)	8-3/4 (221)	1-7/8 (48)

## Straight-Line, 6" Extension, Rear Exhaust



COLLET INSERTS PAGE 51

DYNASWIVEL® PAGE 223 COUPLER/PLUG PAGE 228

ACCESSORIES PAGE 222

# FOR USE WITH Carbide Burrs, Rotary Files, Mounted Points and Discs SEE PAGE 251

## High-Quality Air-Powered Die Grinders

#### **Planetary Geared Models**

- Governor-controlled to maintain RPM under heavy load and deliver optimal power.
- · Safety-lock lever is standard on all models.

#### Model 52672

3,400 RPM, 1/4" & 6 mm Collets

**Model 52673** 

4,500 RPM, 1/4" & 6 mm Collets



Motor Tune-Up Kits will extend the life of an air tool when used with a preventative maintenance schedule.



93350 Carbide Burr Kit includes 8 Burrs (1/4"). See page 251.

	100			
	400	,		
	-			<b>1</b> 6
		m K		ALC:
	ь.		1641	80
		<b>411</b>		
S	Con.	-	-	200
		200		
	1000	88		
		-		
	1	- 8		
	_	<b>-</b>		

Model Number	Motor hp (W)	Motor RPM	Sound Level	Maximum Air Flow SCFM (L/Min)	Hose I.D. Size Inch (mm)	Air Inlet Thread	Air Pressure PSIG (Bar)	Weight Pound (kg)	Length Inch (mm)	Height Inch (mm)
52672	1 (744)	3,400	78 dB(A)	44 (1,256)	3/8 (10)	3/8" NPT	90 (6.2)	4.1 (1.9)	16-5/8 (423)	1-7/8 (48)
52673	1 (744)	4,500	78 dB(A)	44 (1,256)	3/8 (10)	3/8" NPT	90 (6.2)	4.1 (1.9)	16-5/8 (423)	1-7/8 (48)

Tune-Up Kit: No. 96532 (page 267)

#### **Gearless Models**

- · Gearless for reduced maintenance and downtime.
- Governor-controlled to maintain RPM under heavy load and deliver optimal power.
- Safety-lock lever is standard on all models.

#### **Model 52675**

9,000 RPM, 1/4" & 6 mm Collets

#### **Model 52676**

12,000 RPM, 1/4" & 6 mm Collets

#### Model 52677

15,000 RPM, 1/4" & 6 mm Collets

#### Model 52678

18,000 RPM, 1/4" & 6 mm Collets

#### Model 52679

20,000 RPM, 1/4" & 6 mm Collets







The use of a Filter-Regulator-Lubricator will increase tool performance, extend tool life and lessen repair costs. (See page 224.)



Model Number	Motor hp (W)	Motor RPM	Sound Level	Maximum Air Flow SCFM (L/Min)	Hose I.D. Size Inch (mm)	Air Inlet Thread	Air Pressure PSIG (Bar)	Weight Pound (kg)	Length Inch (mm)	Height Inch (mm)
52675	1 (744)	9,000	80 dB(A)	36 (1,020)	3/8 (10)	3/8" NPT	90 (6.2)	3.2 (1.5)	14-1/4 (359)	1-7/8 (48)
52676	1 (744)	12,000	81 dB(A)	38 (1,076)	3/8 (10)	3/8" NPT	90 (6.2)	3.2 (1.5)	14-1/4 (359)	1-7/8 (48)
52677	1 (744)	15,000	77 dB(A)	39 (1,104)	3/8 (10)	3/8" NPT	90 (6.2)	3.3 (1.5)	15-3/8 (390)	1-7/8 (48)
52678	1 (744)	18,000	76 dB(A)	40 (1,133)	3/8 (10)	3/8" NPT	90 (6.2)	3.3 (1.5)	15-3/8 (390)	1-7/8 (48)
52679	1 (744)	20,000	78 dB(A)	44 (1,256)	3/8 (10)	3/8" NPT	90 (6.2)	3.3 (1.5)	15-3/8 (390)	1-7/8 (48)

## **Vacuum Die Grinders**

## .4 hp • Connect to Central Vacuum System



COLLET INSERTS PAGE 51

> DYNAJET PAGE 224

FOR USE WITH
Carbide Burrs, Rotary Files,
Mounted Points and Discs
SEE PAGE 251

#### Rapid Material Removal with Source Capture

- .4 hp (298 W) Vacuum Die Grinders are utilized for rapid material removal, precise finishing, polishing, deburring, and removal of parting lines and flash.
- For use on non-metallic materials, such as fiberglass and composites.
- Each model includes urethane Vacuum Shroud for efficient capture of dust, debris and contaminants such as Hexavalent Chromium.
- Also includes Vacuum Sleeve, which can be easily trimmed to accommodate the length of the accessory. Sleeve can be trimmed horizontally or vertically, and is also removable.

#### Right Angle Models

Model 56715

12,000 RPM, 1/4" & 6 mm Collets

Model 56719

20,000 RPM, 1/4" & 6 mm Collets



#### Model 56727

5,000 RPM, 1/4" & 6 mm Collets

Planetary geared.

#### Model 56723

25,000 RPM, 1/4" & 6 mm Collets

Gearless design.



All models includes Conductive
Hose & Cuffs, to shield operator
from electrostatic discharge (ESD).

Vacuum Sleeve can be trimmed, horizontally or vertically, to accommodate accessory or workpiece! (Also removable.)

#### Straight-Line Models

#### Model 56751

5,000 RPM, 1/4" & 6 mm Collets

Planetary geared.

#### Model 56755

25,000 RPM, 1/4" & 6 mm Collets

· Gearless design.



Model Number	Motor hp (W)	Motor RPM	Sound Level	Maximum Air Flow SCFM (L/Min)	Collet Size	Air Inlet Thread	Air Hose I.D. Inch (mm)	Weight Pound (kg)	Length Inch (mm)	Height Inch (mm)
56715	.4 (298)	12,000	81 dB(A)	21 (595)	1/4" / 6 mm	1/4" NPT	1/4 (6)	1.6 (.7)	8.9 (227)	4.9 (125)
56719	.4 (298)	20,000	82 dB(A)	21 (595)	1/4" / 6 mm	1/4" NPT	1/4 (6)	1.6 (.7)	8.9 (227)	4.9 (125)
56723	.4 (298)	25,000	74 dB(A)	24 (680)	1/4" / 6 mm	1/4" NPT	1/4 (6)	1.6 (.7)	9.7 (247)	5.9 (150)
56727	.4 (298)	5,000	79 dB(A)	25 (708)	1/4" / 6 mm	1/4" NPT	1/4 (6)	2.3 (1.0)	10 (254)	8.3 (212)
56751	.4 (298)	5,000	81 dB(A)	25 (708)	1/4" / 6 mm	1/4" NPT	1/4 (6)	2.1 (.9)	13.3 (338)	4.6 (117)
56755	.4 (298)	25,000	80 dB(A)	21 (595)	1/4" / 6 mm	1/4" NPT	1/4 (6)	1.4 (.6)	10.6 (268)	4.6 (117)

Model

56723

Tune-Up Kit: Right Angle: No. 96179; 56727: No. 96174; 56751: No. 96173; 56723, 56755: No. 96049 (page 267)

Additional Specifications: Air Pressure 90 PSIG (6.2 Bar)

## **Vacuum Die Grinders**

## .7 hp & 1 hp • Connect to Central Vacuum System

1-1/4" Dia. Port



COLLET INSERTS
PAGE 51

DYNAJET PAGE 224

> Model 56759

FOR USE WITH
Carbide Burrs, Rotary Files,
Mounted Points and Discs
SEE PAGE 251

### Rapid Material Removal with Source Capture

 .7 hp (522 W) and 1 hp (744 W) Vacuum Die Grinders are utilized for rapid material removal, precise finishing, polishing, deburring, and removal of parting lines and flash.

- For use on non-metallic materials, such as fiberglass, carbon fiber, and composites.
- Each model includes urethane Vacuum Shroud for efficient capture of dust, debris, and contaminants such as Hexavalent Chromium.
- Also includes Vacuum Sleeve, which can be easily trimmed to accommodate the length of the accessory.
   Sleeve can be trimmed horizontally or vertically, and is also removable.




Model 56759

15,000 RPM, 1/4" & 6 mm Collets

7° Offset Model, .7 hp

Model 56739 18,000 RPM, 1/4" & 6 mm Collets





Straight-Line Models, 1 hp

**Model 56743** 

12,000 RPM, 1/4" & 6 mm Collets


Model 56747

20,000 RPM, 1/4" & 6 mm Collets

All models includes Conductive / Hose & Cuffs, to shield operator from electrostatic discharge (ESD).



Model Number	Motor hp (W)	Motor RPM	Sound Level	Maximum Air Flow SCFM (L/Min)	Collet Size	Air Inlet Thread	Air Hose I.D. Inch (mm)	Weight Pound (kg)	Length Inch (mm)	Height Inch (mm)
56739	.7 (522)	18,000	81 dB(A)	32 (906)	1/4" / 6 mm	1/4" NPT	1/4 (6)	2.5 (1.1)	10 (254)	8.1 (206)
56759	.7 (522)	15,000	82 dB(A)	35 (850)	1/4" / 6 mm	1/4" NPT	1/4 (6)	2.6 (1.2)	13.9 (353)	4.6 (118)
56743	1 (744)	12,000	77 dB(A)	38 (1,085)	1/4" / 6 mm	1/4" NPT	1/4 (6)	2.8 (1.3)	14.3 (363)	4.6 (118)
56747	1 (744)	20,000	83 dB(A)	41 (1,161)	1/4" / 6 mm	3/8" NPT	1/4 (6)	2.8 (1.3)	14.3 (363)	4.6 (118)



# DYNABRADE DISC SANDERS

#### **Non-Vacuum Models**

2" Dia. Disc Sanders	72
3" Dia. Disc Sanders	74
3" - 4" Dia. Disc Sanders	75
4" - 5" Dia. Disc Sanders	76
4", 4-1/2" Dia. Disc Sanders	
4-1/2" - 5" Dia. Disc Sanders	79
5", 7" Dia. Disc Sanders	80
7" Dia. Disc Sanders	81
Right Angle Wet Sander	83

#### **Vacuum Models**

2" Dia. Vacuum Disc Sanders	85
3" Dia. Vacuum Disc Sanders	87
5" Dia. Vacuum Disc Sanders	89
7" Dia. Vacuum Disc Sander	90
Systems & Solutions	91



# **2**" Dia. Disc Sanders

## .33 hp and .4 hp Models



DISC PADS PAGE 242

ACCESSORIES PAGE 222

FOR ABRASIVE DISCS 2" (51 mm) diameter SEE PAGE 279

#### High-Quality Air-Powered Disc Sanders

Right Angle, .33 hp, Gearless, Rear Exhaust

#### Model 52590 18,000 RPM

- Includes 51345 Locking-Type Pad (2" diameter).
- · Also accepts 3" diameter disc pads, sold separately.
- Features standard muffler for more compact design.
- Tool combines top efficiency with great value.





#### Important: Speed of tool must not exceed maximum operating speed of accessory.

Model	Motor	Motor	Sound	Maximum Air Flow	Hose I.D. Size	Air Inlet	Tool	Weight	Length	Height
Number	hp (W)	RPM	Level	SCFM (L/Min)	Inch (mm)	Thread	Thread	Pound (kg)	Inch (mm)	Inch (mm)
52590	.33 (246)	15,000	77 dB(A)	20 (567)	1/4 (6)	1/4" NPT	3/8"-24 Female	1.9 (0.9)	4-1/2 (114)	

Tune-Up Kit: No. 96505 (page 267) • Additional Specifications: Air Pressure 90 PSIG (6.2 Bar)

#### Angle-Head, .4 hp, Rear Exhaust

#### Model 49410 3,200 RPM

- Tool has 1/4"-28 female thread. Comes mounted with 54021 Adapter for pads with 1/4"-20 female thread.
- Includes 50107 Pad (2" diameter) for PSA (adhesive backed) abrasive discs.
- · Governor-controlled motor maintains speed under load.
- · Extended rear exhaust muffler; safety-lock lever included.
- Optional 54030 Rotary Sanding Head permits locking-type male thread pad to be mounted.
- Optional 54585 Side Handle available.





The use of a Filter-Regulator-Lubricator will increase tool performance, extend tool life and lessen repair costs. (See page 224.)



Model	Motor	Motor	Sound	Maximum Air Flow	Hose I.D. Size	Air Inlet	Tool	Weight	Length	Height
Number	hp (W)	RPM	Level	SCFM (L/Min)	Inch (mm)	Thread	Thread	Pound (kg)	Inch (mm)	Inch (mm)
49410	.4 (298)	3,200	78 dB(A)	26 (736)	1/4 (6)	1/4" NPT	1/4"-28 Female	1.9 (0.9)	12.5 (319)	2.6 (65)

Tune-Up Kit: No. 96541 (page 267) • Additional Specifications: Air Pressure 90 PSIG (6.2 Bar)

#### 7° Offset, .4 hp, Rear Exhaust

- Includes 51344 Locking-Type Pad (2" diameter).
- Handle is offset 7° for greater operator comfort and control.
- · Gearless for reduced maintenance and down-time.

#### Model 48500 25,000 RPM

• Extended muffler design.

#### Model 48503 25,000 RPM

• Features standard muffler for more compact design.







#### Important: Speed of tool must not exceed maximum operating speed of accessory.

Model Number	Motor hp (W)	Motor RPM	Sound Level	Maximum Air Flow SCFM (L/Min)	Hose I.D. Size Inch (mm)	Air Inlet Thread	Tool Thread	Weight Pound (kg)	Length Inch (mm)	Height Inch (mm)
48500	.4 (298)	25,000	73 dB(A)	23 (650)	1/4 (6)	1/4" NPT	1/4"-20 Male	1.3 (0.6)	8.7 (222)	3.9 (98)
48503	.4 (298)	25,000	73 dB(A)	23 (650)	1/4 (6)	1/4" NPT	1/4"-20 Male	1.1 (.5)	7.2 (183)	3.9 (98)

Tune-Up Kit: No. 96541 (page 267) • Additional Specifications: Air Pressure 90 PSIG (6.2 Bar)

Model 52405

# **2" Dia. Disc Sanders**

# .4 hp and .5 hp Models



DISC PADS PAGE 242

ACCESSORIES
PAGE 222

FOR ABRASIVE DISCS 2" (51 mm) and 3" (76 mm) diameters SEE PAGE 279

Motor Tune-Up Kits will extend the life of an air tool

maintenance schedule.

when used with a preventative

# High-Quality Air-Powered Disc Sanders Right Angle, .4 hp, Front Exhaust

- Includes 51344 Locking-Type Pad (2" diameter).
- Also accepts 3" diameter pads, sold separately.
- · Governor-controlled motor maintains speed under load.

Model 47820 *12,000 RPM*Model 47821 *15,000 RPM*Model 47822 *20,000 RPM* 



Model

47221

Tune-Up Kit: No. 96541 (page 267) • Additional Specifications: Air Pressure 90 PSIG (6.2 Bar)

# Right Angle, .4 hp, Rear Exhaust

- Includes 51344 Locking-Type Pad (2" diameter).
- . Also accepts 3" diameter pads, sold separately.
- · Governor-controlled motor maintains speed under load.

# Model 48520

12,000 RPM, Extended Muffler

### Model 48521

15,000 RPM, Extended Muffler

# Model 48522

20,000 RPM, Extended Muffler

### Model 48540

12,000 RPM, Standard Muffler

### Model 48541

15,000 RPM, Standard Muffler

# Model 48542

20,000 RPM, Standard Muffler



Model Number	Motor hp (W)	Motor RPM	Sound Level	Maximum Air Flow SCFM (L/Min)	Hose I.D. Size Inch (mm)	Air Inlet Thread	Tool Thread	Weight Pound (kg)	Length Inch (mm)	Height Inch (mm)
48520	.4 (298)	12,000	76 dB(A)	27 (765)	1/4 (6)	1/4" NPT	1/4"-20 Male	1.3 (0.6)	8.2 (208)	3.5 (89)
48521	.4 (298)	15,000	79 dB(A)	27 (765)	1/4 (6)	1/4" NPT	1/4"-20 Male	1.3 (0.6)	8.2 (208)	3.5 (89)
48522	.4 (298)	20,000	78 dB(A)	27 (765)	1/4 (6)	1/4" NPT	1/4"-20 Male	1.3 (0.6)	8.2 (208)	3.5 (89)
48540	.4 (298)	12,000	81 dB(A)	27 (765)	1/4 (6)	1/4" NPT	1/4"-20 Male	1.1 (0.5)	4.9 (124)	3.5 (89)
48541	.4 (298)	15,000	83 dB(A)	27 (765)	1/4 (6)	1/4" NPT	1/4"-20 Male	1.1 (0.5)	4.9 (124)	3.5 (89)
48542	.4 (298)	20,000	81 dB(A)	27 (765)	1/4 (6)	1/4" NPT	1/4"-20 Male	1.1 (0.5)	4.9 (124)	3.5 (89)

Tune-Up Kit: No. 96541 (page 267) • Additional Specifications: Air Pressure 90 PSIG (6.2 Bar)

### 7° Offset, .5 hp

- All models include 51344 Locking-Type Pad (2" diameter).
- Also accept 3" diameter pads, sold separately.

Model 52400 15,000 RPM, Front Exhaust Model 52402 20,000 RPM, Front Exhaust

# Model 52405 20,000 RPM, Rear Exhaust

• Extended muffler design.

Model Number	Motor hp (W)	Motor RPM	Sound Level	Maximum Air Flow SCFM (L/Min)	Hose I.D. Size Inch (mm)	Air Inlet Thread	Tool Thread	Weight Pound (kg)	Length Inch (mm)	Height Inch (mm)
52400	.5 (373)	15,000	77 dB(A)	26 (736)	3/8 (10)	1/4" NPT	1/4"-20 Male	1.7 (0.8)	6 (152)	5-1/2 (140)
52402	.5 (373)	20,000	79 dB(A)	28 (793)	3/8 (10)	1/4" NPT	1/4"-20 Male	1.7 (0.8)	6 (152)	5-1/2 (140)
52405	.5 (373)	20,000	76 dB(A)	25 (793)	3/8 (10)	1/4" NPT	1/4"-20 Male	2.3 (1.0)	8-1/8 (206)	5-1/2 (140)

Tune-Up Kit: No. 96044 (page 267) • Additional Specifications: Air Pressure 90 PSIG (6.2 Bar)



# **3" Dia. Disc Sanders**

# .4 hp, .55 hp and .7 hp Models



**DISC PADS PAGE 242** 

**ACCESSORIES** 

**PAGE 222** 

# High-Quality Air-Powered Disc Sanders

# Right Angle, .4 hp, Rear Exhaust

• Includes 51346 Locking-Type Pad (3" diameter).

Extended muffler design.

Model 48530 12,000 RPM

Model 48531 15,000 RPM

Model 48532 20,000 RPM



**FOR ABRASIVE DISCS** 3" (76 mm) diameter SEE PAGE 279



Model Number	Motor hp (W)	Motor RPM	Sound Level	Maximum Air Flow SCFM (L/Min)	Hose I.D. Size Inch (mm)	Air Inlet Thread	Tool Thread	Weight Pound (kg)	Length Inch (mm)	Height Inch (mm)
48530	.4 (298)	12,000	81 dB(A)	21 (595)	1/4 (6)	1/4" NPT	1/4"-20 Male	1.2 (0.5)	7-3/8 (187)	3-1/8 (79)
48531	.4 (298)	15,000	80 dB(A)	21 (595)	1/4 (6)	1/4" NPT	1/4"-20 Male	1.2 (0.5)	7-3/8 (187)	3-1/8 (79)
48532	.4 (298)	20,000	83 dB(A)	21 (595)	1/4 (6)	1/4" NPT	1/4"-20 Male	1.2 (0.5)	7-3/8 (187)	3-1/8 (79)

Tune-Up Kit: No. 96541 (page 267) • Additional Specifications: Air Pressure 90 PSIG (6.2 Bar)

# Right Angle, .55 hp, Gearless, Rear Exhaust

- Includes 51347 Locking-Type Pad (3" diameter).
- · Removable side handle.
- Optional safety-lock lever available.
- Tool combines top efficiency with great value.

Model 52557 15,000 RPM, Extended Muffler **Model 52558** *15,000 RPM, Standard Muffler* 





Model Number	Motor hp (W)	Motor RPM	Sound Level	Maximum Air Flow SCFM (L/Min)	Hose I.D. Size Inch (mm)	Air Inlet Thread	Tool Thread	Weight Pound (kg)	Length Inch (mm)	Height Inch (mm)
52557	.55 (410)	15,000	75 dB(A)	33 (934)	3/8 (10)	1/4" NPT	3/8"-24 Male	1.9 (0.8)	6 (152)	3-7/8 (98)
52558	.55 (410)	15,000	84 dB(A)	33 (934)	3/8 (10)	1/4" NPT	3/8"-24 Male	1.9 (0.8)	4-1/2 (114)	3-7/8 (98)

Tune-Up Kit: No. 96522 (page 267) • Additional Specifications: Air Pressure 90 PSIG (6.2 Bar)

# 7° Offset, .7 hp, Gearless

- Includes 51347 Locking-Type Pad (3" diameter).
- · Removable side handle.

Model 52410 15,000 RPM, Front Exhaust

Model 52412 20,000 RPM, Front Exhaust

Model 52413 15,000 RPM, Rear Exhaust Model 52415 20,000 RPM, Rear Exhaust

• Extended muffler design (52413 and 52415 only).





Model Number	Motor hp (W)	Motor RPM	Sound Level	Maximum Air Flow SCFM (L/Min)	Hose I.D. Size Inch (mm)	Air Inlet Thread	Tool Thread	Weight Pound (kg)	Length Inch (mm)	Height Inch (mm)
52410	.7 (522)	15,000	92 dB(A)	32 (906)	3/8 (10)	1/4" NPT	3/8"-24 Male	2.0 (0.9)	6 (152)	5-1/2 (140)
52412	.7 (522)	20,000	90 dB(A)	36 (1,019)	3/8 (10)	1/4" NPT	3/8"-24 Male	2.0 (0.9)	6 (152)	5-1/2 (140)
52413	.7 (522)	15,000	74 dB(A)	32 (906)	3/8 (10)	1/4" NPT	3/8"-24 Male	2.3 (1.0)	8-1/8 (206)	5-1/2 (140)
52415	.7 (522)	20,000	74 dB(A)	35 (991)	3/8 (10)	1/4" NPT	3/8"-24 Male	2.3 (1.0)	8-1/8 (206)	5-1/2 (140)

Tune-Up Kit: No. 96045 (page 267) • Additional Specifications: Air Pressure 90 PSIG (6.2 Bar)

# **3"-4" Dia. Disc Sanders**

**DISC PADS PAGE 242** 

**ACCESSORIES PAGE 222** 

# .7 hp, Right Angle Models, Rear Exhaust

Ideal for quick weld removal, metal beveling in weld preparation, deburring and deflashing, surface conditioning and paint removal. Ergonomic tools accept locking-type abrasive discs (coated and non-woven nylon).

FOR ABRASIVE DISCS 3" (76 mm) and (102 mm) diameters SEE PAGE 279

Model

54421

3-3/8"

Model

54430

# **Composite Housing Models**

- Offered in standard and extended tool body lengths.
- Thermal-insulated handle reduces cold air transmission to operator.
- Tools include lightweight aluminum head.
- Safety-lock throttle lever prevents accidental startup of tool.

# Model 54400

# 18.000 RPM. 3" Dia.

· Includes 51347 medium density locking-type backup pad, 3" (76 mm) dia.

### **Model 54403**

### 18,000 RPM, 3" Dia., Extended

- Allows additional reach of 3-3/8" (86 mm)!
- Includes 51347 medium density locking-type backup pad, 3" (76 mm) dia.

# Model 54406

# 12.000 RPM. 4" Dia.

 Includes 50192 hard density locking-type backup pad, 4" (102 mm) dia.

# Model 54409

12,000 RPM, 4" Dia., Extended

- Allows additional reach of 3-3/8" (86 mm)!
- Includes 50192 hard density locking-type backup pad, 4" (102 mm) dia.



Model Number	Motor RPM	Motor hp (W)	Sound Level	Maximum Air Flow SCFM (L/Min)	Pad Diameter Inch (mm)	Tool Housing	Air Inlet Thread	Weight Pound (kg)	Length Inch (mm)	Height Inch (mm)
54400	.7 (522)	18,000	83 dB(A)	41 (1,161)	3 (76)	Composite	1/4" NPT	2.3 (1)	8-1/2 (216)	3-1/2 (89)
54403	.7 (522)	18,000	81 dB(A)	41 (1,161)	3 (76)	Composite	1/4" NPT	3.2 (1.4)	12 (302)	3-1/2 (89)
54406	.7 (522)	12,000	79 dB(A)	40 (1,133)	4 (102)	Composite	1/4" NPT	2.4 (1)	9 (229)	3-9/16 (91)
54409	.7 (522)	12,000	81 dB(A)	40 (1,133)	4 (102)	Composite	1/4" NPT	3.3 (1.4)	12-1/2 (316)	3-9/16 (91)

Tune-Up Kit: No. 96680 (page 267) • Spindle Thread 3/8"-24 male; Hose I.D. Size 3/8" (10 mm); Air Pressure 90 PSIG (6.2 Bar)

# Steel Housing Models

- Rugged steel housing and head for increased durability in abusive environments.
- · Offered in standard and extended tool body lengths.
- Thermal-insulated handle reduces cold air transmission to operator.
- Safety-lock throttle lever prevents accidental starting of tool.

### Model 54421

### 18,000 RPM, 3" Dia.

 Includes 51347 medium density locking-type backup pad, 3" (76 mm) dia.

### Model 54424

# 18,000 RPM, 3" Dia., Extended

- . Allows additional reach of 3-3/8" (86 mm)!
- Includes 51347 medium density

### Model 54427

# 12,000 RPM, 4" Dia.

 Includes 50192 hard density locking-type backup pad, 4" (102 mm) dia.

### Model 54430

# 12,000 RPM, 4" Dia., Extended

- Allows additional reach of 3-3/8" (86 mm)!
- Includes 50192 hard density locking-type

locking-t	ype backup	pad, 3" (7	6 mm) dia.	backup pad, 4"	(102 mm) dia.	5 71				
Model Number	Motor RPM	Motor hp (W)	Sound Level	Maximum Air Flow SCFM (L/Min)	Pad Diameter Inch (mm)	Tool Housing	Air Inlet Thread	Weight Pound (kg)	Length Inch (mm)	Height Inch (mm)
54421	.7 (522)	18,000	81 dB(A)	41 (1,161)	3 (76)	Steel	1/4" NPT	3.1 (1.4)	8-3/4 (223)	3-1/2 (89)
54424	.7 (522)	18,000	80 dB(A)	41 (1,161)	3 (76)	Steel	1/4" NPT	3.9 (1.8)	12-1/8 (308)	3-1/2 (89)
54427	.7 (522)	12,000	78 dB(A)	40 (1,133)	4 (102)	Steel	1/4" NPT	3.2 (1.4)	9-1/4 (235)	3-9/16 (91)
54430	.7 (522)	12,000	78 dB(A)	40 (1,133)	4 (102)	Steel	1/4" NPT	3.9 (1.8)	12-5/8 (321)	3-9/16 (91)

# 4"-5" Dia. Disc Sanders

# ADD-ONS

DISC PADS PAGE 242

ACCESSORIES
PAGE 222

FOR ABRASIVE DISCS 4", 4-1/2" and 5" diameters (102 mm. 114 mm. 127 mm)

**SEE PAGES 279-280** 

# 1.3 hp, Right Angle Models

Dynabrade's 1.3 hp (970 W) Right Angle Disc Sanders offer countless material removal solutions to industries such as metal/stainless steel fabrication, composites, masonry, ironwork and general welding. Designed to the Dynabrade standard of excellence, these tools offer a wide array of features to increase efficiency and maximize operator comfort!

Model

**Vibration Dampening Side Handle** 

Specially designed to reduce vibration transfer to operator. Removable for left or right hand use.

# **Rotational Exhaust System**


Rotates a full 360° to ensure that /exhaust is directed away from operator.

**Cast Aluminum Construction** 

Tool housing and handle made of solid cast aluminum.

### Safety-Lock Throttle Lever

Prevents accidental start-up of tool. Lever has no sharp edges or "pinch points."



"Wick Lube" System for Longer Gear Life

Extends gear life with simple lubrication. All models include 95848 Gear Oil and 95541 Gear Oil Gun.



52634 Disc Sander shown with optional 50281 Rubber Molded Backing Pad (see page 242).

# **Insulated Throttle Handle**

Reduces cold air transmission to operator's hand. Handle position is adjustable, increasing comfort and efficiency.

# **Robust 1.3 hp Air Motor**

1.3 hp (970 W) governor-controlled air motor delivers powerful, efficient performance.

# **Convenient Spindle Lock**

Allows quick and easy change of grinding wheel or abrasive disc. Less downtime!



52634 Disc Sander offers efficient material removal on a variety of surfaces.



Dynaswivel® air line connector is ideal for use with most air tools. It improves tool maneuverability, minimizes operator fatigue and extends hose life. (See page 223.)





The use of a Filter-Regulator-Lubricator will increase tool performance, extend tool life and lessen repair costs. (See page 224.)



# 4"-5" Dia. Disc Sanders

# ADD-ONS

DISC PADS PAGE 242

ACCESSORIES PAGE 222

# 1.3 hp, Right Angle Models

Grind Sheet Metal, Fiberglass, Composites, Carbon Fiber
Sand, Deburr Metal Parts • Surface Condition • Remove Mill Finish
Finish Aluminum • Remove Paint and Rust

FOR ABRASIVE DISCS 4", 4-1/2" and 5" diameters (102 mm, 114 mm, 127 mm) SEE PAGES 279-280

# Model 52631

4" (102 mm) Diameter, 12,000 RPM 3/8"-24 Spindle Thread

- Includes 50192 locking-type Backing Pad,
   4" (102 mm) in diameter (see page 242).
- Accepts optional 4" (102 mm) diameter locking-type Abrasive Discs.



Model	Motor	Motor	Sound	Maximum Air Flow	Hose I.D. Size	Air Inlet	Tool	Weight	Length	Height
Number	hp (W)	RPM	Level	SCFM (L/Min)	Inch (mm)	Thread	Thread	Pound (kg)	Inch (mm)	Inch (mm)
52631	1.3 (970)	12,000	79 dB(A)	43 (1,218)	3/8 (10)	3/8" NPT	3/8"-24 Male	4.3 (1.9)	10 (254)	

Tune-Up Kit: No. 96100 (page 267) • Additional Specifications: Air Pressure 90 PSIG (6.2 Bar)

# **Model 52634**

4-1/2" (114 mm) Diameter, 12,000 RPM 5/8"-11 Spindle Thread

- Includes 51148 Backing Pad, 4-1/2" (114 mm) diameter, plus mounting hardware.
- Accepts optional 4-1/2" (114 mm) diameter Abrasive Discs with 7/8" (22 mm) center hole.



Model	Motor	Motor	Sound	Maximum Air Flow	Hose I.D. Size	Air Inlet	Tool	Weight	Length	Height
Number	hp (W)	RPM	Level	SCFM (L/Min)	Inch (mm)	Thread	Thread	Pound (kg)	Inch (mm)	Inch (mm)
52634	1.3 (970)	12,000	79 dB(A)	43 (1,218)	3/8 (10)	3/8" NPT	5/8"-11 Male	4.4 (2)	10 (254)	

Tune-Up Kit: No. 96100 (page 267) • Additional Specifications: Air Pressure 90 PSIG (6.2 Bar)

# **Model 52635**

5" (127 mm) Diameter, 12,000 RPM 5/8"-11 Spindle Thread

- Includes 51150 Backing Pad, 5" (127 mm) diameter, plus mounting hardware.
- Accepts optional 5" (127 mm) diameter Abrasive Discs with 7/8" (22 mm) center hole.



See page 89 for VACUUM Model!



Model	Motor	Motor	Sound	Maximum Air Flow	Hose I.D. Size	Air Inlet	Tool	Weight	Length	Height
Number	hp (W)	RPM	Level	SCFM (L/Min)	Inch (mm)	Thread	Thread	Pound (kg)	Inch (mm)	Inch (mm)
52635	1.3 (970)	12,000	79 dB(A)	43 (1,218)	3/8 (10)	3/8" NPT	5/8"-11 Male	4.4 (2)	10 (254)	3.3 (84)

# 4" & 4-1/2" Dia. Disc Sanders

# .55 hp and .7 hp Models



High-Quality Air-Powered Disc Sanders

# **Model 50324** 11,000 RPM, 4" Diameter, Pistol Grip, .7 hp, Gearless, Rear Exhaust

- Includes 50192 Locking-Type Pad (4" diameter); pad mounts to tool spindle without adapters.
- Governor speed control maintains RPM under load.
- Gearless for reduced maintenance and down-time.
- · Removable side handle.



Model	Motor	Motor	Sound	Maximum Air Flow	Hose I.D. Size	Air Inlet	Tool	Weight	Length	Height
Number	hp (W)	RPM	Level	SCFM (L/Min)	Inch (mm)	Thread	Thread	Pound (kg)	Inch (mm)	Inch (mm)
50324	.7 (522)	11,000	76 dB(A)	32 (906)	3/8 (10)	1/4" NPT	3/8"-24 Male	2.2 (1.0)	6-5/8 (168)	5-5/8 (143)

Tune-Up Kit: No. 96047 (page 267) • Additional Specifications: Air Pressure 90 PSIG (6.2 Bar)

# 4-1/2" Diameter, Right Angle, .55 hp

- .55 hp models are ideal for light duty applications on metal, fiberglass and more.
- · Gearless for reduced maintenance and downtime.
- Disc mount and flange nut included; 7/8" center hole abrasives are flange-mounted. Rear exhaust.
- · Each model combines top efficiency with great value.

# Model 52515 15,000 RPM, 5/8"-11 Thread

• Includes 50267 Disc Pad (4-1/2" diameter).

# Model 52516 15,000 RPM, 5/8"-11 Thread

• Includes 50267 Disc Pad, 07184 Guard and 01462 Safety-Lock Lever.

# Model 52518 15,000 RPM, M14x2 Thread

• Includes 07184 Guard and 01462 Safety-Lock Lever. (Disc Pad not included.)



The use of a Filter-Regulator-Lubricator will increase tool performance, extend tool life and lessen repair costs. (See page 224.)





Model Number	Motor hp (W)	Motor RPM	Sound Level	Maximum Air Flow SCFM (L/Min)	Hose I.D. Size Inch (mm)	Air Inlet Thread	Tool Thread	Weight Pound (kg)	Length Inch (mm)	Height Inch (mm)
52515	.55 (410)	15,000	83 dB(A)	33 (934)	3/8 (10)	1/4" NPT	5/8"-11 Male	1.9 (0.8)	6 (152)	3-7/8 (98)
52516	.55 (410)	15,000	83 dB(A)	33 (934)	3/8 (10)	1/4" NPT	5/8"-11 Male	1.9 (0.8)	6 (152)	3-7/8 (98)
52518	.55 (410)	15,000	83 dB(A)	33 (934)	3/8 (10)	1/4" NPT	M14x2	1.9 (0.8)	6 (152)	3-7/8 (98)

Tune-Up Kit: No. 96522 (page 267) • Additional Specifications: Air Pressure 90 PSIG (6.2 Bar)



Model

50321

# 4-1/2"-5" Dia. Disc Sanders

# .7 hp and 1 hp Models



**FOR ABRASIVE DISCS** 

# High-Quality Air-Powered Disc Sanders

# Pistol Grip, .7 hp, Rear Exhaust

- Each model includes 50267 Disc Pad Assembly for center-hole abrasive discs, 4-1/2" to 5" in diameter.
- · Gearless motor for reduced maintenance and downtime.
- · Governor-controlled to maintain RPM under heavy load.
- Removable side handle.

Model 50320 8.000 RPM Model 50321 11,000 RPM





Dynaswivel® air line connector is ideal for use with most air tools. It improves tool maneuverability, minimizes operator fatigue and extends hose life. (See page 223.)



excess fiberglass.

Model Number	Motor hp (W)	Motor RPM	Sound Level	Maximum Air Flow SCFM (L/Min)	Hose I.D. Size Inch (mm)	Air Inlet Thread	Tool Thread	Weight Pound (kg)	Length Inch (mm)	Height Inch (mm)
50320	.7 (522)	8,000	72 dB(A)	30 (850)	3/8 (10)	1/4" NPT	5/8"-11 Male	2.2 (1.0)	6-5/8 (168)	5-5/8 (143)
50321	.7 (522)	11,000	76 dB(A)	32 (906)	3/8 (10)	1/4" NPT	5/8"-11 Male	2.2 (1.0)	6-5/8 (168)	5-5/8 (143)

Tune-Up Kit: No. 96047 (page 267) • Additional Specifications: Air Pressure 90 PSIG (6.2 Bar)

# Right Angle, 1 hp, Rear Exhaust

- Extended muffler for reduced sound levels.
- · Reversible side handle for left or right hand operation.

### 5/8"-11 Thread Models

# Model 52562 9,000 RPM

- Includes 51150 Disc Pad Assembly.
- 5" diameter.

# Model 52561 11,000 RPM

- Includes 51148 Disc Pad Assembly.
- 4-1/2" diameter.



Model Number	Motor hp (W)	Motor RPM	Sound Level	Maximum Air Flow SCFM (L/Min)	Hose I.D. Size Inch (mm)	Air Inlet Thread	Tool Thread	Weight Pound (kg)	Length Inch (mm)	Height Inch (mm)
52561	1 (744)	11,000	76 dB(A)	41 (1,172)	3/8 (10)	3/8" NPT	5/8"-11 Male	4 (1.8)	11-11/16 (296)	3-3/4 (95)
52562	1 (744)	9,000	77 dB(A)	39 (1,116)	3/8 (10)	3/8" NPT	5/8"-11 Male	4 (1.8)	11-11/16 (296)	3-3/4 (95)
52564	1 (744)	9,000	77 dB(A)	39 (1,116)	3/8 (10)	3/8" NPT	M14x2 Male	4 (1.8)	11-11/16 (296)	3-3/4 (95)
52565	1 (744)	11,000	76 dB(A)	41 (1,172)	3/8 (10)	3/8" NPT	M14x2 Male	4 (1.8)	11-11/16 (296)	3-3/4 (95)

Tune-Up Kit: No. 96532 (page 267) • Additional Specifications: Air Pressure 90 PSIG (6.2 Bar)

# 5" & 7" Dia. Disc Sanders

# 1 hp and 1.2 hp Models



**FOR ABRASIVE DISCS** 

5" (127 mm), (178 mm) diameters SEE PAGE 280

# High-Quality Air-Powered Disc Sanders

# 5" Diameter, Vertical, 1.2 hp, Side Exhaust

• Each model Includes 51150 Disc Pad Assembly (5" diameter).

 Powerful air motor is governor-controlled to maintain RPM under heavy load.

- Safety-lock throttle lever prevents accidental start-up.
- Side handle increases control and reduces hand fatigue.

Model 50304 *8,500 RPM* Model 50307 *11,000 RPM* 





95462 Dynaswivel® air line connector is ideal for use with these tools. Dynaswivel® improves tool maneuverability, minimizes operator fatigue and extends hose life. (See page 223.)



Model Number	Motor hp (W)	Motor RPM	Sound Level	Maximum Air Flow SCFM (L/Min)	Hose I.D. Size Inch (mm)	Air Inlet Thread	Tool Thread	Weight Pound (kg)	Length Inch (mm)	Height Inch (mm)
50304	1.2 (895)	8,500	71 dB(A)	32 (906)	1/2 (13)	1/2" NPT	5/8"-11 Male	4.0 (1.8)	8 (203)	6 (152)
50307	1.2 (895)	11,000	75 dB(A)	36 (1,020)	1/2 (13)	1/2" NPT	5/8"-11 Male	4.0 (1.8)	8 (203)	6 (152)

Tune-Up Kit: No. 96041 (page 267) • Additional Specifications: Air Pressure 90 PSIG (6.2 Bar)

# **Model 52563** 7" Diameter, 1 hp, Right Angle, 6,000 RPM, Rear Exhaust

- Includes 51151 Disc Pad Assembly (7" diameter).
- Air motor is governor-controlled to maintain RPM under heavy load.
- · Lubricated gears increase durability.
- Side handle is reversible for left or right hand operation.
- Safety-lock throttle lever included.



Model	Motor	Motor	Sound	Maximum Air Flow	Hose I.D. Size	Air Inlet	Tool	Weight	Length	Height
Number	hp (W)	RPM	Level	SCFM (L/Min)	Inch (mm)	Thread	Thread	Pound (kg)	Inch (mm)	Inch (mm)
52563	1 (744)	6,000	80 dB(A)	40 (1,127)	3/8 (10)	3/8" NPT	5/8"-11 Male	4.1 (1.8)	11-11/16 (296)	

# **7" Dia. Disc Sanders**

# 1.3 hp Model, Right Angle



DISC PADS PAGE 242

ACCESSORIES PAGE 222

FOR ABRASIVE DISCS 7" (178 mm) diameter SEE PAGE 280

# **Lightweight Tool Delivers BIG Power and Performance**

- ➤ Ideal for grinding sheet metal, composites and carbon fiber. Perfect for large surfaces.
- ➤ Also utilized for sanding and deburring metal parts.
- Great for surface conditioning, plus removing paint, rust and mill finish.
- Includes 51151 Backing Pad, 7" (178 mm) diameter, and flange.
- Tool accepts optional 7" (178 mm) diameter Abrasive Discs with 7/8" (22 mm) center hole.
- Quiet, robust air motor is governor-controlled to maintain consistent RPM under load.
- Convenient Spindle Lock allows quick and easy changing of backing pad or abrasive.
- "Wick Lube" System extends gear life with simple lubrication.
- Vibration dampening side handle is removable for left or right hand use.
- Exhaust system rotates 360° to ensure exhaust is always directed away from operator.
- · Solid cast aluminum construction.
- Insulated throttle handle reduces cold air transmission to hand. Throttle Handle position is adjustable.



# 5/8"-11 Spindle Thread Models

Model 52657 *6,000 RPM*Model 52802 *7,200 RPM*Model 53868 *8,500 RPM* 

M14x2 Spindle Thread Models

Model 52656 *6,000 RPM*Model 53869 *8,500 RPM* 





Model Number	Motor hp (W)	Motor RPM	Sound Level	Maximum Air Flow SCFM (L/Min)	Hose I.D. Size Inch (mm)	Air Inlet Thread	Tool Thread	Weight Pound (kg)	Length Inch (mm)	Height Inch (mm)
52657	1.3 (969)	6,000	76 dB(A)	40 (1,138)	3/8 (10)	3/8" NPT	5/8"-11 Male	4.5 (2.0)	10 (255)	3-9/16 (90)
52802	1.3 (969)	7,200	78 dB(A)	40 (1,138)	3/8 (10)	3/8" NPT	5/8"-11 Male	4.5 (2.0)	10 (255)	3-9/16 (90)
53868	1.3 (969)	8,500	77 dB(A)	40 (1,138)	3/8 (10)	3/8" NPT	5/8"-11 Male	4.5 (2.0)	10 (255)	3-9/16 (90)
52656	1.3 (969)	6,000	76 dB(A)	40 (1,138)	3/8 (10)	3/8" NPT	M14x2	4.5 (2.0)	10 (255)	3-9/16 (90)
53869	1.3 (969)	8,500	79 dB(A)	40 (1,138)	3/8 (10)	3/8" NPT	M14x2	4.5 (2.0)	10 (255)	3-9/16 (90)

# **7" Dia. Disc Sanders**

# 2 hp and 3 hp Vertical Models



DISC PADS PAGE 242

ACCESSORIES PAGE 222

FOR ABRASIVE DISCS 7" (178 mm) diameter SEE PAGE 280

Grind Sheet Metal, Fiberglass, Composites, Carbon Fiber
Sand, Deburr Metal Parts • Surface Condition • Remove Mill Finish
Finish Aluminum • Remove Paint & Rust

- Governor-controlled air motor maintains tool RPM under heavy load.
- · Overspeed shut-off feature ensures maximum operator safety.
- Motor is gearless with less wearable parts, ensuring reduced maintenance and less downtime.
- Insulated tool handle minimizes cold air transmission to the hand.
   Handle position is adjustable for operator comfort.
- · All models include safety-lock throttle lever.

• For peak performance, use of optional 95870 Air Hose (1/2" diameter) is recommended (see page 226).



 Each model includes 50283 Backup Pad, 7" (178 mm) in diameter (see page 242).
 Covers more area in less time!

 Pad accepts 7" (178 mm) diameter abrasive discs with 7/8" center hole, sold separately.

Model 53251

6,000 RPM

**Model 53252** 

7,200 RPM



# 3 hp (2,237 W) Models

- Each model includes 50283 Backup Pad, 7" (178 mm) in diameter (see page 242). Covers more area in less time!
- Pad accepts 7" (178 mm) diameter abrasive discs with 7/8" center hole, sold separately.

**Model 53261** 

**Model 53263** 

**Model 53253** 

8.500 RPM

6,000 RPM

8.500 RPM

Model 53262 7.200 RPM



Model Number	Motor hp (W)	Motor RPM	Sound Level	Maximum Air Flow SCFM (L/Min)	Hose I.D. Size Inch (mm)	Air Inlet Thread	Spindle Thread	Weight Pound (kg)	Length Inch (mm)	Height Inch (mm)
53251	2 (1,491)	6,000	81 dB(A)	80 (2,265)	1/2 (13)	1/2" NPT	5/8"-11 Male	7.9 (3.6)	9.4 (240)	5.8 (148)
53252	2 (1,491)	7,200	81 dB(A)	87 (2,294)	1/2 (13)	1/2" NPT	5/8"-11 Male	7.9 (3.6)	9.4 (240)	5.8 (148)
53253	2 (1,491)	8,500	80 dB(A)	84 (2,379)	1/2 (13)	1/2" NPT	5/8"-11 Male	7.9 (3.6)	9.4 (240)	5.8 (148)
53261	3 (2,237)	6,000	79 dB(A)	89 (2,520)	1/2 (13)	1/2" NPT	5/8"-11 Male	8.6 (3.9)	9.4 (240)	6.3 (160)
53262	3 (2,237)	7,200	82 dB(A)	98 (2,775)	1/2 (13)	1/2" NPT	5/8"-11 Male	8.6 (3.9)	9.4 (240)	6.3 (160)
53263	3 (2,237)	8,500	82 dB(A)	97 (2,747)	1/2 (13)	1/2" NPT	5/8"-11 Male	8.6 (3.9)	9.4 (240)	6.3 (160)

Tune-Up Kit: 2 hp Models - No. 96552; 3 hp Models - No. 96553 (page 267) • Additional Specifications: Air Pressure 90 PSIG (6.2 Bar)

Model

53251

# **Right Angle Wet Sander**

# **Air-Powered Wet Rotary Sander**



DISC PADS PAGE 240

WET TANK PAGE 255

# For Slow-Speed Material Removal

- All models run 5", 6", or 8" diameter polishing pads. Pads sold separately.
- Accepts variety of abrasive products including surface conditioning discs and film-backed discs.
- Water is fed through the center of pad directly to the work surface, providing optimum flushing of work surface and pad. This prevents buildup of sanding residue on the disc, allowing the tool to be used efficiently in any position. Independent water rinse allows flushing of the work surface without starting the tool.
- High torque air motor with variable speed. Rear exhaust muffler reduces noise levels.
- Safety-lock throttle and soft-grip handle (adjusts to left or right hand).

### **Basic Models**

 Includes pre-assembled hook-ups, 95848 Gear Oil (2.5 oz. tube) and 95541 Grease Gun.

Model 51474 *0-2,000 RPM, 5/8"-11 Thread* 

Model 51602 *0-2,000 RPM, M14 Thread* 

Model 51476 *0-3,100 RPM, 5/8"-11 Thread* 

Model 51603 *0-3,100 RPM, M14 Thread* 

# **Deluxe Models**

 Includes pre-assembled hook-ups and overhose assembly to reduce sound level. Also includes 96323 Air Line (3/8"), 95848 Gear Oil (2.5 oz. tube) and 95541 Grease Gun.

Model 51479 *0-2,000 RPM, 5/8"-11 Thread* Model 51604 *0-2,000 RPM, M14 Thread* 

Model 51605 0-3,100 RPM, M14 Thread

After using your wet tool, wipe the tool down with a clean, dry rag and let dry. Then store the tool with the sanding pad face down.





As 51479 is run, water is fed through pad center directly to work surface.

Model Number	Motor hp (W)	Motor RPM	Pad Dia. Inch (mm)	Sound Level	Maximum Air Flow SCFM (L/Min)	Hose I.D. Size Inch (mm)	Air Inlet Thread	Tool Thread	Weight Pound (kg)	Length Inch (mm)	Height Inch (mm)
51474	.7 (522)	0-2,000	6 (152)	82 dB(A)	43 (1,218)	3/8 (10)	1/4" NPT	5/8"-11 Male	4.8 (2.2)	13 (330)	3-1/8 (79)
51476	.7 (522)	0-3,100	6 (152)	80 dB(A)	41 (1,161)	3/8 (10)	1/4" NPT	5/8"-11 Male	4.8 (2.2)	13 (330)	3-1/8 (79)
51479	.7 (522)	0-2,000	6 (152)	81 dB(A)	43 (1,218)	3/8 (10)	1/4" NPT	5/8"-11 Male	4.8 (2.2)	13 (330)	3-1/8 (79)
51602	.7 (522)	0-2,000	6 (152)	82 dB(A)	43 (1,218)	3/8 (10)	1/4" NPT	M14 Male	4.8 (2.2)	13 (330)	3-1/8 (79)
51603	.7 (522)	0-3,100	6 (152)	80 dB(A)	41 (1,161)	3/8 (10)	1/4" NPT	M14 Male	4.8 (2.2)	13 (330)	3-1/8 (79)
51604	.7 (522)	0-2,000	6 (152)	82 dB(A)	43 (1,218)	3/8 (10)	1/4" NPT	M14 Male	4.8 (2.2)	13 (330)	3-1/8 (79)
51605	.7 (522)	0-3,100	6 (152)	80 dB(A)	41 (1,161)	3/8 (10)	1/4" NPT	M14 Male	4.8 (2.2)	13 (330)	3-1/8 (79)

**VAC SHROUDS PAGE 221** 

### **DISC PADS PAGE 242**

# 7° Offset and Right Angle Models

**FOR ABRASIVE DISCS** Dynabrade's Vacuum Disc Sanders offer efficient material removal on non-metallic surfaces such as carbon fiber, composites, fiberglass, painted aluminum, coated parts and more. As tool is sanding, unique Vacuum Shroud captures dust, debris and contaminants (including Hexavalent Chromium) to external vacuum source – ensuring cleaner, safer workplace. An essential tool family for nuclear plants, aerospace, automotive, marine and transportation industries.

2", 3", 5" and 7" diameters (25 mm, 76 mm, 127 mm, 178 mm) **SEE PAGES 279-280** 











# **Customers Tell the Story**

From a fiberglass tank manufacturer:

"We are extremely satisfied with these tools."

# From a vacht manufacturer:

"Our operators are satisfied to the point where their sanding techniques now maximize the capture of contaminants."

From a fiberglass fabricator:

"Testing these tools has yielded excellent results."

# .4 hp, 7° Offset Models, Rear Exhaust



# Material Removal with Source Capture

- Flexible, non-marring Vacuum Shroud is constructed of high-quality clear urethane.
- Vacuum Shroud allows capture of dust, debris and contaminants such as Hexavalent Chromium.
- For use on non-metallic materials, such as fiberglass and composites.
- Shroud angle of 6° ensures ideal surface contact, for maximum dust extraction.
- · Gearless motor design for reduced maintenance and downtime.
- Low profile design tool height of only 3-7/8" (98 mm).
- · Safety-lock throttle lever is standard on all models.

### Self-Generated Vacuum Model

# Model 51235 25,000 RPM

- Includes 51344 Backing Pad, for 2" (51 mm) diameter locking-type abrasive discs.
- Utilizes tool's exhaust to create strong vacuum suction.
- 1" (25 mm) diameter vacuum port ready for connection to optional portable dust-collection system (see page 219).





Dynaswivel® air line connector is ideal for use with most air tools. It improves tool maneuverability, minimizes operator fatigue and extends hose life. (See page 223.)





Model	Motor	Motor	Sound	Maximum Air Flow	Hose I.D. Size	Air Inlet	Tool	Weight	Length	Height
Number	hp (W)	RPM	Level	SCFM (L/Min)	Inch (mm)	Thread	Thread	Pound (kg)	Inch (mm)	Inch (mm)
51235	.4 (298)	25,000	88 dB(A)	20 (556)	1/4 (6)	1/4" NPT	1/4"-20 Male	1.3 (0.6)	9-3/4 (249)	

Tune-Up Kit: No. 96049 (page 267) • Additional Specifications: Air Pressure 90 PSIG (6.2 Bar)

# Central Vacuum Model Model 51236 25,000 RPM Includes 51344 Backing Pad, for 2" (51 mm) diameter locking-type abrasive discs. 1-1/4" (32 mm) diameter vacuum port allows connection to external or central vacuum system. Vacuum Conversion Kits and Shrouds also Sold Separately! See Page 221.

Model	Motor	Motor	Sound	Maximum Air Flow	Hose I.D. Size	Air Inlet	Tool	Weight	Length	Height
Number	hp (W)	RPM	Level	SCFM (L/Min)	Inch (mm)	Thread	Thread	Pound (kg)	Inch (mm)	Inch (mm)
51236	.4 (298)	25,000	78 dB(A)	20 (556)	1/4 (6)	1/4" NPT	1/4"-20 Male	1.7 (0.7)	10-1/4 (261)	



VAC SHROUDS PAGE 221

DISC PADS PAGE 242

Shroud angle

ensures ideal contact of

work surface.

abrasive to

**FOR ABRASIVE DISCS** 

2" (25 mm) diameter SEE PAGE 279

# .4 hp, Right Angle Models, Rear Exhaust

# Material Removal with Source Capture

• Flexible, non-marring Vacuum Shroud is constructed of high-quality clear urethane.

• Vacuum Shroud allows capture of dust, debris and contaminants such as Hexavalent Chromium.

• For use on non-metallic materials, such as fiberglass and composites.

• Low profile design - tool height of only 3-1/2" (89 mm).

· "Wick Lube" system extends gear life with simple lubrication.

• Safety-lock throttle lever is standard on all models.

# Self-Generated Vacuum Models

- Each model includes 51344 Backing Pad, for 2" (51 mm) diameter locking-type abrasive discs.
- Utilizes tool's exhaust to create strong vacuum suction.
- 1" (25 mm) diameter vacuum port ready for connection to optional portable dust-collection system (see page 219).

Model 51225 *12,000 RPM*Model 51226 *15,000 RPM*Model 51227 *20,000 RPM* 



Model Number	Motor hp (W)	Motor RPM	Sound Level	Maximum Air Flow SCFM (L/Min)	Hose I.D. Size Inch (mm)	Air Inlet Thread	Tool Thread	Weight Pound (kg)	Length Inch (mm)	Height Inch (mm)
51225	.4 (298)	12,000	88 dB(A)	20 (556)	1/4 (6)	1/4" NPT	1/4"-20 Male	1.4 (0.6)	9 (228)	3-1/2 (90)
51226	.4 (298)	15,000	89 dB(A)	20 (556)	1/4 (6)	1/4" NPT	1/4"-20 Male	1.4 (0.6)	9 (228)	3-1/2 (90)
51227	.4 (298)	20,000	88 dB(A)	20 (556)	1/4 (6)	1/4" NPT	1/4"-20 Male	1.4 (0.6)	9 (228)	3-1/2 (90)

Tune-Up Kit: No. 96179 (page 267) • Additional Specifications: Air Pressure 90 PSIG (6.2 Bar)

# Central Vacuum Models Each model includes 51344 Backing Pad, for 2" (51 mm) diameter locking-type abrasive discs. 1-1/4" (32 mm) diameter vacuum port allows connection to external or central vacuum system. Model 51230 12,000 RPM Model 51231 15,000 RPM Model 51232 20,000 RPM Model 51232 20,000 RPM

Model Number	Motor hp (W)	Motor RPM	Sound Level	Maximum Air Flow SCFM (L/Min)	Hose I.D. Size Inch (mm)	Air Inlet Thread	Tool Thread	Weight Pound (kg)	Length Inch (mm)	Height Inch (mm)
51230	.4 (298)	12,000	82 dB(A)	20 (556)	1/4 (6)	1/4" NPT	1/4"-20 Male	1.7 (0.7)	9-3/4 (249)	3-1/2 (90)
51231	.4 (298)	15,000	79 dB(A)	20 (556)	1/4 (6)	1/4" NPT	1/4"-20 Male	1.7 (0.7)	9-3/4 (249)	3-1/2 (90)
51232	.4 (298)	20,000	81 dB(A)	20 (556)	1/4 (6)	1/4" NPT	1/4"-20 Male	1.7 (0.7)	9-3/4 (249)	3-1/2 (90)

Tune-Up Kit: No. 96179 (page 267) • Additional Specifications: Air Pressure 90 PSIG (6.2 Bar)

# VAC SHROUDS PAGE 221 DISC PADS PAGE 242

FOR ABRASIVE DISCS


3" (76 mm) diameter SEE PAGE 279

# .4 hp, Right Angle Models, Rear Exhaust

# Material Removal with Source Capture

### Self-Generated Vacuum Models

- Flexible, non-marring Vacuum Shroud allows capture of dust, debris and contaminants (including Hexavalent Chromium).
- Vacuum Shroud constructed of high-quality clear urethane. Unique "view port" allows operator to see edge of sanding disc, and offers optimum view of work surface.
- For use on non-metallic materials, such as fiberglass and composites.
- Utilizes tool's exhaust to create strong vacuum suction. 1" (25 mm) diameter vacuum port ready for connection to optional portable self-contained dust collection system (see page 219).
- Each model includes 51346 Backing Pad, for 3" (76 mm) diameter locking-type abrasive discs.
- "Wick Lube" system extends gear life with simple lubrication.





Self-Generated Vacuum, Trimmed Shroud

# Model 50210 Trimmed Shroud, 15,000 RPM


 Trimmed Shroud height of 1" (25 mm) accommodates 3" (76 mm) diameter locking-type abrasive discs (sold separately).

Model	Motor	Motor	Sound	Maximum Air Flow	Hose I.D. Size	Air Inlet	Tool	Weight	Length	Height
Number	hp (W)	RPM	Level	SCFM (L/Min)	Inch (mm)	Thread	Thread	Pound (kg)	Inch (mm)	Inch (mm)
50210	.4 (298)	15,000	86 dB(A)	21 (595)	1/4 (6)	1/4" NPT	1/4"-20 Male	1.7 (0.7)	9-3/4 (249)	

Tune-Up Kit: No. 96179 (page 267) • Additional Specifications: Air Pressure 90 PSIG (6.2 Bar)

# Model 50570 Standard Shroud, 15,000 RPM

- Standard Shroud height of 1-1/2" (38 mm) accommodates 2" (51 mm) diameter bristle-type discs (sold separately).
- Standard Shroud may also be trimmed for accommodating 3" (76 mm) locking-type coated abrasive and non-woven nylon discs.





Self-Generated Vacuum, Standard Shroud

Model	Motor	Motor	Sound	Maximum Air Flow	Hose I.D. Size	Air Inlet	Tool	Weight	Length	Height
Number	hp (W)	RPM	Level	SCFM (L/Min)	Inch (mm)	Thread	Thread	Pound (kg)	Inch (mm)	Inch (mm)
50570	.4 (298)	15,000	86 dB(A)	21 (595)	1/4 (6)	1/4" NPT	1/4"-20 Male	1.7 (0.7)	9-3/4 (249)	

Tune-Up Kit: No. 96179 (page 267) • Additional Specifications: Air Pressure 90 PSIG (6.2 Bar)



FOR ABRASIVE DISCS

3" (76 mm) diameter SEE PAGE 279

Model

50211

# .4 hp, Right Angle Models, Rear Exhaust

# Material Removal with Source Capture

### Central Vacuum Models

- Flexible, non-marring Vacuum Shroud allows capture of dust, debris and contaminants (including Hexavalent Chromium) for cleaner, safer work environment.
- Vacuum Shroud constructed of high-quality clear urethane. Unique "view port" allows operator to see edge of sanding disc, and offers optimum view of work surface.
- Vacuum Shroud angle ensures ideal surface contact for maximum debris extraction.
- For use on non-metallic materials, such as fiberglass and composites.
- 1-1/4" (32 mm) diameter vacuum port ready for connection to external or central vacuum system.
- Each model includes 51346 Backing Pad, for 3" (76 mm) diameter locking-type abrasive discs.
- "Wick Lube" system extends gear life with simple lubrication.





# Model 50211 Trimmed Shroud, 15,000 RPM

 Trimmed Shroud height of 1" (25 mm) accommodates 3" (76 mm) diameter locking-type abrasive discs (sold separately).

	lodel	Motor	Motor	Sound	Maximum Air Flow	Hose I.D. Size	Air Inlet	Tool	Weight	Length	Height
	ımber	hp (W)	RPM	Level	SCFM (L/Min)	Inch (mm)	Thread	Thread	Pound (kg)	Inch (mm)	Inch (mm)
5	0211	.4 (298)	15,000	83 dB(A)	21 (595)	1/4 (6)	1/4" NPT	1/4"-20 Male	1.7 (0.7)	10-1/2 (266)	3-7/8 (98)

1-1/4"

Port

Tune-Up Kit: No. 96179 (page 267) • Additional Specifications: Air Pressure 90 PSIG (6.2 Bar)

# Model 50561 Standard Shroud, 15,000 RPM

- Standard Shroud height of 1-1/2" (38 mm) accommodates 2" (51 mm) diameter bristle-type discs (sold separately).
- Standard Shroud may also be trimmed for accommodating 3" (76 mm) locking-type coated abrasive and non-woven nylon discs.





Central Vacuum, Standard Shroud

Model	Motor	Motor	Sound	Maximum Air Flow	Hose I.D. Size	Air Inlet	Tool	Weight	Length	Height
Number	hp (W)	RPM	Level	SCFM (L/Min)	Inch (mm)	Thread	Thread	Pound (kg)	Inch (mm)	Inch (mm)
50561	.4 (298)	15,000	83 dB(A)	21 (595)	1/4 (6)	1/4" NPT	1/4"-20 Male	1.7 (0.7)	10-1/2 (266)	

Vacuum Shroud with

unique "View Port'

# **5" Dia. Vacuum Disc Sander**

# VAC SHROUD BELOW DISC PADS PAGE 242

FOR ABRASIVE DISCS

5" (127 mm) diameter

# 1.3 hp, Right Angle Model

# Material Removal with Source Capture

 Flexible, non-marring Vacuum Shroud is constructed of high-quality clear urethane.

 Vacuum Shroud allows capture of dust, debris and contaminants such as Hexavalent Chromium.

· Shroud brush assists in capture of airborne contaminants.

 Ideal for use on non-metallic surfaces such as fiberglass and composites. A vital tool in the marine industry and aftermarket!

# Model 52596

### Central Vacuum, 12,000 RPM, 5/8"-11 Spindle

 Dynabrade 1.3 hp Disc Sander (52635) with 52744 Vacuum Shroud.

 Tool includes 51150 Backing Pad, 5" (127 mm) diameter, plus mounting hardware.

Accepts optional 5" (127 mm) diameter
 Abrasive Discs with 7/8" (22 mm) center hole.

· Robust, governor-controlled 1.3 hp (970 W) air motor.

Tool housing and handle made of solid cast aluminum.

Insulated throttle handle reduces cold air transmission.

 Vacuum Shroud angle ensures ideal surface contact for maximum debris extraction.

· "Wick Lube" system extends gear life with simple lubrication.

- Includes 95848 Gear Oil and 95541 Gear Oil Gun.
- Tool includes vibration-dampening side handle.
- Safety-lock throttle lever is standard.



Mode		Motor	Sound	Maximum Air Flow	Hose I.D. Size	Air Inlet	Tool	Weight	Length	Height
Numb		RPM	Level	SCFM (L/Min)	Inch (mm)	Thread	Thread	Pound (kg)	Inch (mm)	Inch (mm)
5259	6 1.3 (970)	12,000	81 dB(A)	43 (1,218)	3/8 (10)	3/8" NPT	5/8"-11 Male	5.5 (2.5)	16 (410)	4 (100)

SEE this

Disc Sander

at Work!

Tune-Up Kit: No. 96100 (page 267) • Additional Specifications: Air Pressure 90 PSIG (6.2 Bar)



# 1.3 hp, Right Angle Model

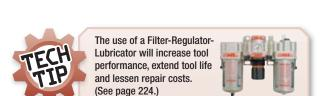


FOR ABRASIVE DISCS

7" (178 mm) diameter SEE PAGE 280

# Material Removal with Source Capture

- ➤ Grind, Sand, Deburr, Finish
- ➤ For use on Non-Metallic Surfaces such as Carbon Fiber, Composites, Fiberglass, Turbine Blades, more
- ➤ Vacuum Shroud Captures Airborne Contaminants such as Hexavalent Chromium





# Central Vacuum, 6,000 RPM, 5/8"-11 Spindle

- An essential tool for nuclear plants, aerospace, wind energy, automotive and marine markets.
- Tool accepts optional 7" (178 mm) diameter Abrasive Discs with 7/8" (22 mm) center hole.
- Includes 51151 Backing Pad, 7" (178 mm) in diameter, and flange.
- Lightweight non-marring Vacuum Shroud is constructed of high-quality clear urethane.
- 3/4" (19 mm) Shroud Brush assists in capture of airborne contaminants.
- Shroud has "View Port" which allows operator to see abrasive disc and work surface.
- · Quiet, robust 1.3 hp air motor is governor-controlled to maintain consistent RPM under load.
- Convenient Spindle Lock allows quick and easy changing of backing pad or abrasive.
- "Wick Lube" System extends gear life with regular lubrication.
- Includes 95848 Gear Oil and 95541 Gear Oil Gun.
- 52747 Vacuum Shroud (7" dia.) is also available separately.

Vacuum Shroud with Unique "View Port"



Model	Motor	Motor	Sound	Maximum Air Flow	Hose I.D. Size	Air Inlet	Tool	Weight	Length	Height
Number	hp (W)	RPM	Level	SCFM (L/Min)	Inch (mm)	Thread	Thread	Pound (kg)	Inch (mm)	Inch (mm)
52597	1.3 (969)	6,000	76 dB(A)	40 (1,138)	3/8 (10)	3/8" NPT	5/8"-11 Male	5.8 (2.6)	14-5/8 (373)	

# **Dynabrade Systems & Solutions**



# For Disc Sanders - Suggested Tool/Accessory Combinations

TOOL	ABRASIVE	ACCES	SSORIES
Disc Sander Model 48503 7° Offset, 25,000 RPM, .4 hp Page 72	2" Diameter Abrasive Discs Locking-Type Page 279	Disc Sanding Pad 51344 Locking-Type Page 242	Overhose Assembly 94994 Page 247
Disc Sander Model 47822 Right Angle, 20,000 RPM, .4 hp Page 73	2" Diameter Abrasive Discs Locking-Type Page 279	Disc Sanding Pad 51344 Locking-Type Page 242	DynaJet Blow Gun 94467 Page 224
Disc Sander Model 48531 Right Angle, 15,000 RPM, .4 hp Page 74	3" Diameter Abrasive Discs Locking-Type Page 279	Disc Sanding Pad 51346 Locking-Type Page 242	Vacuum Shroud Kit 54603 Page 221
Pistol Grip Disc Sander Model 50321 11,000 RPM, .7 hp Page 79	4-1/2" - 5" Diameter Abrasive Discs Center Hole Page 280	Disc Pad Assembly 50267 Page 242	Motor Tune-Up Kit 96047 Page 267
Disc Sander Model 52563 Right Angle, 6,000 RPM, 1 hp Page 80	7" Diameter Abrasive Discs Center Hole Page 280	Disc Sanding Pad 51151 Page 242	<b>Gear Oil 95848</b> Page 254

# **ESSENTIAL ACCESSORIES**



**Metal Capture** 










**Dynaswivel®** 







# DYNABRADE GRINDERS

Non-Va	CIIIIM	Mod	اما	d

2", 3" Dia. Depressed	1
Center Wheel Grind	ers93
3" Dia. Depressed Ce	enter
Wheel Grinders	94
3", 4" Dia. Depressed	d Center
Wheel Grinders	95
4" Dia. Depressed Ce	enter
Wheel Grinders	96
4" - 5" Dia. Depresse	ed Center
Wheel Grinders	97

4-1/2" Dia. Electric Depressed Center Wheel Grinder	99
5" Dia. Depressed Center	
Wheel Grinders	100
7" Dia. Depressed Center	
Wheel Grinders	101
3", 4" Dia. Type 1 Wheel Grinders	103
$6^{\prime\prime}$ Dia. Type 11 Cup Wheel Grinders $$	104
Cone or Plug Wheel Grinders	105
3" Dia. Cut-Off Wheel Tools	107
3" - 4" Dia. Cut-Off Wheel Tools	108
4" Dia Cut-Off Wheel Tools	100

### **Vacuum Models**

3" Dia. Vacuum Cut-Off Wheel Tools110
4-1/2" - 5" Dia. Vacuum Cut-Off
Wheel Tools112
5" Dia. Vacuum Cut-Off Wheel Tool 113
Systems & Solutions114



# Air-Powered Grinders, 2" and 3" Diameter



COUPLER/PLUG PAGE 228

ACCESSORIES PAGE 222

FOR TYPE 27 REINFORCED

For Fast Weld and Stock Removal, Rust and Scale Removal, Heavy Deburring

# 2" Diameter, Right Angle, .4 hp, Rear Exhaust

- Each model includes 90999 Type 27 Reinforced Depressed Center Wheel (24 grit), 2" diameter with 3/8" center hole (maximum wheel width of 3/16").
- · Compact, short muffler design.
- Safety-lock throttle lever, wheel guard and flanges are included.

Model 52710 *12,000 RPM*Model 52711 *15,000 RPM*Model 52712 *20,000 RPM* 





# 3" Diameter, Right Angle, .4 hp, Rear Exhaust

# Model 52705 15,000 RPM

- Accepts optional 3" diameter Type 27 Reinforced Depressed Center Wheel, with 3/8" center hole (wheel width of 1/8" to 1/4").
- "Dual wick" lubrication system saturates gears with oil for increased performance, extended life and reduced downtime (following proper maintenance procedures).
- 15,000 RPM air motor has Kevlar® phenolic vanes for longer life.
- Air passage continually cools gear box to reduce wear and heat buildup.
- · Safety-lock throttle lever, wheel guard and flanges are included.
- Extended rear exhaust muffler design.



# 3" Diameter, Right Angle, .55 hp, Rear Exhaust Model 57127 15.000 RPM

- Accepts optional 3" diameter Type 27 Reinforced Depressed Center Wheel, with 3/8" center hole (maximum wheel width of 1/8").
- Powerful high-torque grinding action; standard muffler for reduced sound levels.
- · Gearless design for reduced maintenance and downtime.
- Removable side handle. Also includes safety-lock throttle lever, plus guard and wheel flange set.





IMPORTANT: Speed of tool must not exceed maximum operating speed of accessory. Never mount non-reinforced grinding wheels. Always wear eye, face & body protection.

Model Number	Motor hp (W)	Motor RPM	Sound Level	Maximum Air Flow SCFM (L/Min)	Hose I.D. Size Inch (mm)	Air Inlet Thread	Tool Thread	Weight Pound (kg)	Length Inch (mm)	Height Inch (mm)
52705	.4 (298)	15,000	77 dB(A)	24 (680)	1/4 (6)	1/4" NPT	3/8"-24 Male	1.6 (0.7)	8-1/4 (210)	2-5/8 (67)
52710	.4 (298)	12,000	83 dB(A)	21 (595)	1/4 (6)	1/4" NPT	3/8"-24 Male	1.1 (0.5)	5-3/4 (146)	3 (76)
52711	.4 (298)	15,000	85 dB(A)	21 (595)	1/4 (6)	1/4" NPT	3/8"-24 Male	1.1 (0.5)	5-3/4 (146)	3 (76)
52712	.4 (298)	20,000	84 dB(A)	21 (595)	1/4 (6)	1/4" NPT	3/8"-24 Male	1.1 (0.5)	5-3/4 (146)	3 (76)
57127	.55 (410)	15,000	84 dB(A)	33 (934)	3/8 (10)	1/4" NPT	3/8"-24 Male	1.9 (0.8)	6 (152)	3-7/8 (98)

Tune-Up Kit: 52705, 52710, 52711, 52712 - No. 96179; 57127 - No. 96522 (page 267) • Additional Specifications: Air Pressure 90 PSIG (6.2 Bar)

# Air-Powered Grinders, 3" Diameter



COUPLER/PLUG PAGE 228

ACCESSORIES PAGE 222

FOR TYPE 27 REINFORCED

DEPRESSED CTR. WHEELS 3" (76 mm) Diameter

SEE PAGE 281

# For Fast Weld and Stock Removal, Rust and Scale Removal, Heavy Deburring

and 95541 Gear Oil Gun.

 Models accepts optional 3" diameter Type 27 reinforced Depressed Center Wheels, with 3/8" center hole (wheel width of 1/8" to 1/4").

 "Dual-wick" lubrication system saturates gears with oil for increased performance, extended life and reduced downtime.

Adjustable wheel guard provides maximum operator protection.

• Safety-lock lever is included.

# **Composite Housing Models**

# Right Angle, .7 hp, Rear Exhaust

· Models include aluminum right angle housing.

# Model 54767 18,000 RPM

• Includes side handle for left or right-hand use.

# Model 54769 18,000 RPM, Extended

• Extension design allows longer reach on work piece, and two-hand control for added comfort.



# Steel Housing Models

### Right Angle,

### .7 hp, Rear Exhaust

- · Steel housings offer increased durability!
- Models include steel right angle housing.

# Model 54783 18,000 RPM

• Includes side handle for left or right-hand use.

# Model 54785 18,000 RPM, Extended

 Extension design allows longer reach on work piece, and two-hand control for added comfort.



### IMPORTANT: Speed of tool must not exceed maximum operating speed of accessory. Never mount non-reinforced grinding wheels. Always wear eye, face & body protection.

Model Number	Motor hp (W)	Motor RPM	Sound Level	Maximum Air Flow SCFM (L/Min)	Hose I.D. Size Inch (mm)	Air Inlet Thread	Tool Thread	Weight Pound (kg)	Length Inch (mm)	Height Inch (mm)
54767	.7 (522)	18,000	81 dB(A)	41 (1,161)	3/8 (10)	1/4" NPT	3/8"-24 Male	2.8 (1.3)	8 (202)	3 (76)
54769	.7 (522)	18,000	82 dB(A)	41 (1,161)	3/8 (10)	1/4" NPT	3/8"-24 Male	3.4 (1.5)	11-3/8 (288)	3 (76)
54783	.7 (522)	18,000	80 dB(A)	41 (1,161)	3/8 (10)	1/4" NPT	3/8"-24 Male	3.6 (1.6)	8-1/16 (204)	3 (76)
54785	.7 (522)	18,000	80 dB(A)	41 (1,161)	3/8 (10)	1/4" NPT	3/8"-24 Male	4.0 (1.8)	11-7/16 (290)	3 (76)

Tune-Up Kit: Composite - No. 96680; Steel - No. 98623 (page 267) Additional Specifications: Air Pressure 90 PSIG (6.2 Bar)

# Air-Powered Grinders, 3" and 4" Diameter



DYNASWIVEL® PAGE 223

COUPLER/PLUG PAGE 228

For Fast Weld and Stock Removal, Rust and Scale Removal, Heavy Deburring

FOR TYPE 27 REINFORCED DEPRESSED CTR. WHEELS 3", 4" Dia. (76 mm, 102 mm) SEE PAGE 281

# 3" Diameter, 7° Offset, .7 hp, Front Exhaust

# Model 52700 18,000 RPM

- Accepts optional 3" diameter Type 27 Reinforced Depressed Center Wheels, with 3/8" center hole (wheel width of 1/8" to 1/4").
- · Powerful high-torque grinding action.
- · Gearless design for reduced maintenance and downtime.
- Handle is offset 7° for enhanced operator comfort.
- Removable side handle; guard and wheel flange set included.
- Easily converts to 1/4" Die Grinder (with optional 50010 Collet), or Drill (with optional 53032 Chuck).





# 4" Diameter, Right Angle, .4 hp, Rear Exhaust

# Model 52706 12,000 RPM

- Accepts optional 4" diameter Type 27 Reinforced Depressed Center Grinding Wheel, with 5/8" center hole (wheel width of 1/8" to 1/4").
- "Dual wick" lubrication system saturates gears with oil for increased performance, extended life and reduced downtime. Tool includes 95848 Gear Oil and 95541 Gear Oil Gun.
- 12,000 RPM air motor has Kevlar® phenolic vanes for longer life.
- Air passage continually cools gear box to reduce wear and heat buildup.
- · Safety-lock throttle lever, wheel guard and flanges are included.
- · Extended rear exhaust muffler design.

# Model 52706 Wheel Sold Separately

# 4" Diameter, Right Angle, 1 hp, Rear Exhaust

# Model 50302 12,000 RPM

- Accepts optional 4" diameter Type 27 Reinforced Depressed Center Wheel, with 5/8" center hole (wheel width of 1/8" to 1/4").
- Powerful high-torque grinding action; extended rear muffler ensures lowest sound level.
- · Reversible side handle for left or right hand operation.





### IMPORTANT: Speed of tool must not exceed maximum operating speed of accessory. Never mount non-reinforced grinding wheels. Always wear eye, face & body protection.

Model Number	Motor hp (W)	Motor RPM	Sound Level	Maximum Air Flow SCFM (L/Min)	Hose I.D. Size Inch (mm)	Air Inlet Thread	Tool Thread	Weight Pound (kg)	Length Inch (mm)	Height Inch (mm)
50302	1 (744)	12,000	76 dB(A)	40 (1,138)	3/8 (10)	3/8" NPT	3/8"-24 Male	4.5 (2.0)	11-3/4 (299)	3-5/8 (92)
52700	.7 (522)	18,000	83 dB(A)	32 (906)	3/8 (10)	1/4" NPT	3/8"-24 Male	2.2 (1.0)	7-1/4 (184)	4-1/2 (114)
52706	.4 (298)	12,000	78 dB(A)	23 (651)	1/4 (6)	1/4" NPT	3/8"-24 Male	1.7 (0.8)	7-1/2 (189)	3 (76)

# Air-Powered Grinders, 4" Diameter



DYNASWIVEL® PAGE 223

COUPLER/PLUG PAGE 228

For Fast Weld and Stock Removal, Rust and Scale Removal, Heavy Deburring

FOR TYPE 27 REINFORCED DEPRESSED CTR. WHEELS 4" (102 mm) Diameter

SEE PAGE 281

- Models accepts optional 4" diameter Type 27 reinforced Depressed Center Wheels, with 3/8" center hole (wheel width of 1/8" to 1/4").
- "Dual-wick" lubrication system saturates gears with oil for increased performance, extended life and reduced downtime.
- Adjustable wheel guard provides maximum operator protection.
- · Safety-lock lever is included.

# Composite Housing Models

# Right Angle, .7 hp, Rear Exhaust

· Models include aluminum right angle housing.

Model 54771 *12,000 RPM* Model 54775 *13,500 RPM* 

• Each model includes side handle for left or right-hand use.

# Model 54773 *12,000 RPM, Extended* Model 54777 *13,500 RPM, Extended*

 Extension design allows longer reach on work piece, and two-hand control for added comfort.

# 採

# Steel Housing Models

# Right Angle, .7 hp, Rear Exhaust

- · Steel housings offer increased durability!
- · Models include steel right angle housing.

Model 54787 *12,000 RPM* Model 54791 *13.500 RPM* 

• Each model includes side handle for left or right-hand use.

# Model 54789 *12,000 RPM, Extended* Model 54793 *13,500 RPM, Extended*

 Extension design allows longer reach on work piece, and two-hand control for added comfort.



Wheel Sold Separately

# IMPORTANT: Speed of tool must not exceed maximum operating speed of accessory. Never mount non-reinforced grinding wheels. Always wear eye, face & body protection.

Model Number	Motor hp (W)	Motor RPM	Sound Level	Maximum Air Flow SCFM (L/Min)	Hose I.D. Size Inch (mm)	Air Inlet Thread	Tool Thread	Weight Pound (kg)	Length Inch (mm)	Height Inch (mm)
54771	.7 (522)	12,000	83 dB(A)	40 (1,133)	3/8 (10)	1/4" NPT	3/8"-24 Male	2.9 (1.3)	8 (202)	3-1/16 (78)
54773	.7 (522)	12,000	81 dB(A)	40 (1,133)	3/8 (10)	1/4" NPT	3/8"-24 Male	3.5 (1.6)	11-3/8 (288)	3-1/16 (78)
54775	.7 (522)	13,500	83 dB(A)	40 (1,133)	3/8 (10)	1/4" NPT	3/8"-24 Male	2.9 (1.3)	8 (202)	3-1/16 (78)
54777	.7 (522)	13,500	80 dB(A)	40 (1,133)	3/8 (10)	1/4" NPT	3/8"-24 Male	3.5 (1.6)	11-3/8 (288)	3-1/16 (78)
54787	.7 (522)	12,000	83 dB(A)	40 (1,133)	3/8 (10)	1/4" NPT	3/8"-24 Male	3.7 (1.7)	8-1/16 (204)	3-1/16 (78)
54789	.7 (522)	12,000	79 dB(A)	40 (1,133)	3/8 (10)	1/4" NPT	3/8"-24 Male	4.2 (1.9)	11-7/16 (290)	3-1/16 (78)
54791	.7 (522)	13,500	84 dB(A)	40 (1,133)	3/8 (10)	1/4" NPT	3/8"-24 Male	3.7 (1.7)	8-1/16 (204)	3-1/16 (78)
54793	.7 (522)	13,500	80 dB(A)	40 (1,133)	3/8 (10)	1/4" NPT	3/8"-24 Male	4.2 (1.9)	11-7/16 (290)	3-1/16 (78)

Tune-Up Kit: Composite - No. 96680; Steel - No. 98623 (page 267) • Additional Specifications: Air Pressure 90 PSIG (6.2 Bar)

ADD-ONS

COUPLER/PLUG PAGE 228

ACCESSORIES
PAGE 222

# 1.3 hp, Right Angle, 4"-5" Diameter

Dynabrade's 1.3 hp (970 W) Right Angle Depressed Center Wheel Grinders offer countless grinding solutions to industries such as metal/stainless steel fabrication, composites, masonry, ironwork and general welding. Designed to the Dynabrade standard of excellence, these tools offer a wide array of features to increase efficiency and maximize operator comfort!

FOR TYPE 27 REINFORCED DEPRESSED CTR. WHEELS 4"-5" Dia. (102 mm-127 mm) SEE PAGE 281

# **Vibration Dampening Side Handle**


Specially designed to reduce vibration transfer to operator. Removable for left or right hand use.

# **Rotational Exhaust System**

Rotates a full 360° to ensure that exhaust is directed away from operator.

# Safety-Lock Throttle Lever

Prevents accidental start-up of tool. Lever has no sharp edges or "pinch points."



# **Insulated Throttle Handle**

Reduces cold air transmission to operator's hand. Handle position is adjustable, increasing comfort and efficiency.

# **Robust 1.3 hp Air Motor**

1.3 hp (970 W) governor-controlled air motor delivers powerful, efficient performance.

# **Convenient Spindle Lock**

Allows quick and easy change of grinding wheel or abrasive disc. Less downtime!



52632 Depressed Center Wheel Grinder also powers optional Abrasive Flap Discs.



Type 27 Wheel

Sold Separately

Ergonomic design of tool offers the best in operator comfort.



All models include powerful 1.3 hp air motor running at 12,000 or 13,500 RPM.

# 1.3 hp, Right Angle, 4"-5" Diameter



DYNASWIVEL® PAGE 223

COUPLER/PLUG PAGE 228

For Fast Weld and Stock Removal, Rust and Scale Removal, Heavy Deburring

FOR TYPE 27 REINFORCED DEPRESSED CTR. WHEELS 4"-5" Dia. (102 mm-127 mm)

SEE PAGE 281

4" (102 mm) Diameter, 13,500 RPM Model

### Model 52630

# 13,500 RPM, 3/8"-24 Spindle Thread

 Tool accepts optional 4" (102 mm) diameter Type 27 Reinforced Depressed Center Wheels with 5/8" (16 mm) center hole (wheel width of 1/8" to 1/4").



# 4-1/2" (114 mm) Diameter, 12,000 RPM Models

- Tool accepts optional 4-1/2" (114 mm) diameter Type 27 Reinforced Depressed Center Wheels with 7/8" (22 mm) center hole (wheel width of 1/8" to 1/4").
- Tool also accepts optional 4-1/2" (114 mm) diameter Abrasive Flap Discs (flanging sold separately).

Model 52632 *5/8"-11 Spindle Thread* Model 52638 *M14x2 Spindle Thread* 



### 5" (127 mm) Diameter, 12,000 RPM Models

- Tool accepts optional 5" (127 mm) diameter Type 27 Reinforced Depressed Center Wheels with 7/8" (22 mm) center hole (wheel width of 1/8" to 1/4").
- Tool also accepts optional 5" (127 mm) diameter Abrasive Flap Discs (flanging sold separately).

Model 52633 5/8"-11 Spindle Thread Model 52639 M14x2 Spindle Thread



### IMPORTANT: Speed of tool must not exceed maximum operating speed of accessory. Never mount non-reinforced grinding wheels. Always wear eye, face & body protection.

Model Number	Motor hp (W)	Motor RPM	Sound Level	Maximum Air Flow SCFM (L/Min)	Hose I.D. Size Inch (mm)	Air Inlet Thread	Tool Thread	Weight Pound (kg)	Length Inch (mm)	Height Inch (mm)
52630	1.3 (970)	13,500	81 dB(A)	43 (1,218)	3/8 (10)	3/8" NPT	3/8"-24 Male	4.8 (2.2)	10 (254)	3.4 (86)
52632	1.3 (970)	12,000	79 dB(A)	43 (1,218)	3/8 (10)	3/8" NPT	5/8"-11 Male	5.1 (2.3)	10 (254)	3.8 (96)
52633	1.3 (970)	12,000	79 dB(A)	43 (1,218)	3/8 (10)	3/8" NPT	5/8"-11 Male	5.4 (2.5)	10 (254)	3.8 (96)
52638	1.3 (970)	12,000	80 dB(A)	43 (1,218)	3/8 (10)	3/8" NPT	M14x2 Male	5.1 (2.3)	10 (254)	3.8 (96)
52639	1.3 (970)	12,000	80 dB(A)	43 (1,218)	3/8 (10)	3/8" NPT	M14x2 Male	5.4 (2.5)	10 (254)	3.8 (96)

Tune-Up Kit: No. 96100 (page 267) • Additional Specifications: Air Pressure 90 PSIG (6.2 Bar)

# **Electric Depressed Center Wheel Grinder**



ABRASIVE FLAP DISCS **PAGE 280** 

> **SIDE HANDLE PAGE 253**

**FOR TYPE 27 REINFORCED** 

For 4-1/2" (114 mm) Dia. Grinding Wheels and Abrasive Flap Discs

**DEPRESSED CTR. WHEELS** 4-1/2" (114 mm) Diameter SEE PAGE 281

- ➤ Industrial-Quality Electric Motor
- Ouick Weld & Stock Removal
- ➤ General Deburring
- > Rust & Scale Removal

# Model 40260 11,000 RPM

- · Offers countless grinding and material removal solutions to industries such as metal fabrication, general welding, masonry, concrete, composites, ornamental ironwork and maintenance/repair facilities.
- 5/8"-11 spindle thread accepts optional Type 27 Depressed Center Wheels and Abrasive Flap Discs, 4-1/2" (114 mm) diameter with 7/8" (22 mm) center hole.
- Industrial-quality electric motor rated at 6 amps.
- · Easily accessible brush holders allow quick brush replacement (recommended every 150 hours).
- · Convenient spindle lock offers fast change of accessory.
- · Press-fit design keeps gear in place, for optimum gear life.
- · Locking power switch allows extended use with less operator fatigue.
- · Repositioning side handle for left or right hand operation.
- · All ball-bearing and needle-bearing construction ensures longer tool durability.





40260 Depressed Center Wheel Grinder offers countless grinding and material removal solutions to a wide variety of industries.

### IMPORTANT: Speed of tool must not exceed maximum operating speed of accessory. Never mount non-reinforced grinding wheels. Always wear eye, face & body protection.

Model Number	Maximum Watts Out	Motor RPM	Voltage (AC)	Current Amps	Phase	Frequency	Weight* Pound (kg)	Length Inch (mm)	Height Inch (mm)
40260	680	11,000	120	6	1	60 Hz	4.6 (2.1)	12 (305)	4-1/4 (108)

\*Weight includes flanges, side handle and wheel guard, with no wheel attached.

# Dynabrade.com

# Now Available in FIVE Languages!

> English

- > German (Deutsch)
- > Spanish (Español)
- > Simplified Chinese
- > Portuguese (Português)
- (简体中文)



# Air-Powered Grinders, 5" Diameter



**COUPLER/PLUG PAGE 228** 

**ACCESSORIES** 

**PAGE 222** 

For Fast Weld and Stock Removal, Rust and Scale Removal, Heavy Deburring

FOR TYPE 27 REINFORCED DEPRESSED CTR. WHEELS 5" Dia. (127 mm) SEE PAGE 281

# 5" Diameter, Pistol Grip, .7 hp, Rear Exhaust

# Model 50340 11.000 RPM

- Accepts optional Type 27 Reinforced Depressed Center Wheel, 5" diameter, with 7/8" center hole. (Wheel width of 1/8" to 1/4".)
- · Governor controlled motor to maintain RPM under heavy load.
- · Gearless design for reduced maintenance and downtime.
- Removable side handle, guard and wheel flange set included.





# 5" Diameter, Vertical, 1.2 hp, Side Exhaust

# Model 50303 12,000 RPM

• Accepts optional Type 27 Reinforced Depressed Center Wheel, 5" diameter, with 7/8" center hole. (Wheel width of 1/8" to 1/4").

· Powerful air motor is governor-controlled to maintain RPM under heavy load.

- · Gearless for reduced maintenance and downtime.
- · Safety-lock throttle lever prevents accidental startup. Side handle increases safety and reduces hand fatigue.
- · Guard and wheel flange set included.



### IMPORTANT: Speed of tool must not exceed maximum operating speed of accessory. Never mount non-reinforced grinding wheels. Always wear eye, face & body protection.

Model Number	Motor hp (W)	Motor RPM	Sound Level	Maximum Air Flow SCFM (L/Min)	Hose I.D. Size Inch (mm)	Air Inlet Thread	Tool Thread	Weight Pound (kg)	Length Inch (mm)	Height Inch (mm)
50303	1.2 (895)	12,000	81 dB(A)	38 (1,076)	1/2 (13)	1/2" NPT	5/8"-11 Male	5.4 (2.4)	8 (203)	6-5/8 (168)
50340	.7 (522)	11,000	76 dB(A)	32 (906)	3/8 (10)	1/4" NPT	5/8"-11 Male	4.6 (2.1)	8 (203)	6-5/8 (168)

# Air-Powered Grinders, 7" Diameter



1/2" AIR LINE PAGE 226

COUPLER/PLUG PAGE 228

> Wheel Not Included

For Fast Weld and Stock Removal, Rust and Scale Removal, Heavy Deburring

FOR TYPE 27 REINFORCED DEPRESSED CTR. WHEELS 7" (178 mm) Diameter NOT INCLUDED

7" Diameter, Right Angle, 1.2 hp, Side Exhaust

# Model 50350 6,000 RPM

- Accepts optional 7" diameter Type 27 Reinforced Depressed Center Wheel, with 7/8" center hole (wheel width of 1/8" to 1/4").
- Includes 11399 Type 27 Wheel Mounting Adapter Kit, with front and rear flange plus hex wrench.





# Model 50348 6.000 RPM

- Accepts optional 7" diameter Type 27 Reinforced Depressed Center Wheel, with 7/8" center hole (wheel width of 1/8" to 1/4").
- Includes 11399 Type 27 Wheel Mounting Adapter Kit, with front and rear flange plus hex wrench.
- Powerful air motor is governor-controlled to maintain RPM under heavy load, and to insure smooth operation. Lubricated gears increase durability.
- Safety-lock throttle lever prevents accidental startup.
   Side handle enhances operator control. Rubber insulated grip reduces cold on operator's hand.
- Optional 52190 Guard is available, for left hand operation.





Model 50350

Included

### IMPORTANT: Speed of tool must not exceed maximum operating speed of accessory. Never mount non-reinforced grinding wheels. Always wear eye, face & body protection.

Model Number	Motor hp (W)	Motor RPM	Sound Level	Maximum Air Flow SCFM (L/Min)	Hose I.D. Size Inch (mm)	Air Inlet Thread	Tool Thread	Weight Pound (kg)	Length Inch (mm)	Height Inch (mm)
50348	2.0 (1,491)	6,000	83 dB(A)	64 (1,812)	1/2 (13)	1/2" NPT	5/8"-11 Male	8.6 (3.9)	13-3/4 (349)	5-1/4 (132)
50350	1.2 (893)	6,000	79 dB(A)	43 (1,218)	1/2 (13)	1/2" NPT	5/8"-11 Male	6.8 (3.1)	11-3/4 (298)	4-5/8 (118)

# **Air-Powered Vertical Grinders, 7" Diameter**



1/2" AIR LINE **PAGE 226** 

**ACCESSORIES** 

**PAGE 222** 

# For Fast Weld and Stock Removal, Rust and Scale Removal, Heavy Deburring

• Governor-controlled air motor maintains tool RPM under heavy load.

· Overspeed shut-off feature ensures maximum operator safety.

· Motor is gearless with less wearable parts, ensuring reduced maintenance and less downtime.

· Insulated tool handle minimizes cold air transmission to the hand. Handle position is adjustable for operator comfort.

· All models include safety-lock throttle lever.

• For peak performance, use of optional 95870 Air Hose (1/2" diameter) is recommended (see page 226).

# 2 hp (1,491 W) Models

 Each model accepts optional Type 27 reinforced Depressed Center Wheels, 7" (178 mm) diameter. (Wheel width of 1/8" to 1/4".) Covers more area in less time!

Model 53232 6,000 RPM

Model 53234

7,200 RPM

Model 53235 8,500 RPM







Model

53242

# 3 hp (2,237 W) Models

 Each model accepts optional Type 27 reinforced Depressed Center Wheels, 7" (178 mm) diameter. (Wheel width of 1/8" to 1/4".) Covers more area in less time!

Model 53242 6,000 RPM

Model 53244

7,200 RPM

Model 53245

8,500 RPM





IMPORTANT: Speed of tool must not exceed maximum operating speed of accessory. Never mount non-reinforced grinding wheels. Always wear eye, face & body protection.

Model Number	Motor hp (W)	Motor RPM	Sound Level	Maximum Air Flow SCFM (L/Min)	Hose I.D. Size Inch (mm)	Air Inlet Thread	Spindle Thread	Weight Pound (kg)	Length Inch (mm)	Height Inch (mm)
53232	2 (1,491)	6,000	84 dB(A)	80 (2,265)	1/2 (13)	1/2" NPT	5/8"-11 Male	9.2 (4.2)	9.5 (241)	6.5 (166)
53234	2 (1,491)	7,200	81 dB(A)	87 (2,464)	1/2 (13)	1/2" NPT	5/8"-11 Male	9.2 (4.2)	9.5 (241)	6.5 (166)
53235	2 (1,491)	8,500	81 dB(A)	84 (2,379)	1/2 (13)	1/2" NPT	5/8"-11 Male	9.2 (4.2)	9.5 (241)	6.5 (166)
53242	3 (2,237)	6,000	83 dB(A)	89 (2,520)	1/2 (13)	1/2" NPT	5/8"-11 Male	9.8 (4.4)	9.5 (241)	7 (179)
53244	3 (2,237)	7,200	86 dB(A)	98 (2,775)	1/2 (13)	1/2" NPT	5/8"-11 Male	9.8 (4.4)	9.5 (241)	7 (179)
53245	3 (2,237)	8,500	85 dB(A)	97 (2,747)	1/2 (13)	1/2" NPT	5/8"-11 Male	9.8 (4.4)	9.5 (241)	7 (179)

Tune-Up Kit: 2 hp Models - No. 96552; 3 hp Models - No. 96553 (page 267) • Additional Specifications: Air Pressure 90 PSIG (6.2 Bar)

# **Type 1 Wheel Grinders**

# Air-Powered Grinders, 3" and 4" Diameter



Clean Metal, Grind and Smooth Weld Seams, Remove Imperfections Prior to Painting

# 3" Diameter, Straight Line, 1 hp, 6" Extension

- Each model accepts optional 3" diameter Type 1 Reinforced Wheel, with 3/8" center hole (maximum wheel width of 1/2").
- Governor-controlled motor maintains RPM under heavy load; rear exhaust.
- · Safety-lock lever is included on all models.
- Standard cushioned grip enhances operator comfort and control.

Model 52376 *12,000 RPM*Model 52377 *15,000 RPM*Model 52378 *18,000 RPM* 



# 4" Diameter, Straight Line, 1 hp

- Each model accepts optional 4" diameter Type 1 Reinforced Wheel, with 3/8" center hole (maximum wheel width of 1/4").
- Governor-controlled motor maintains RPM under heavy load; rear exhaust.
- · Safety-lock lever is included on all models.

Model 52373 *12,000 RPM* Model 52374 *15,000 RPM* 



# 4" Diameter, Straight Line, 1 hp, 6" Extension

- Each model accepts optional 4" diameter Type 1 Reinforced Wheel, with 3/8" center hole (maximum wheel width of 1/4").
- Governor-controlled motor maintains RPM under heavy load; rear exhaust.
- Safety-lock lever is included on all models.
- Standard cushioned grip enhances operator comfort and allows additional control.

Model 52379 *12,000 RPM* Model 52380 *15,000 RPM* 



IMPORTANT: Speed of tool must not exceed maximum operating speed of accessory. Never mount non-reinforced grinding wheels. Always wear eye, face & body protection.

Model Number	Motor hp (W)	Motor RPM	Sound Level	Maximum Air Flow SCFM (L/Min)	Hose I.D. Size Inch (mm)	Air Inlet Thread	Tool Thread	Weight Pound (kg)	Length Inch (mm)	Height Inch (mm)
52373	1.0 (744)	12,000	81 dB(A)	38 (1,076)	3/8 (10)	3/8" NPT	3/8"-24 Male	2.7 (1.2)	8-5/8 (218)	4-1/2 (113)
52374	1.0 (744)	15,000	77 dB(A)	39 (1,104)	3/8 (10)	3/8" NPT	3/8"-24 Male	2.8 (1.3)	9-3/4 (248)	4-1/2 (113)
52376	1.0 (744)	12,000	81 dB(A)	38 (1,076)	3/8 (10)	3/8" NPT	3/8"-24 Male	3.9 (1.8)	14-1/4 (362)	3-1/2 (89)
52377	1.0 (744)	15,000	77 dB(A)	39 (1,104)	3/8 (10)	3/8" NPT	3/8"-24 Male	3.9 (1.8)	14-1/4 (362)	3-1/2 (89)
52378	1.0 (744)	18,000	78 dB(A)	40 (1,133)	3/8 (10)	3/8" NPT	3/8"-24 Male	3.9 (1.8)	14-1/4 (362)	3-1/2 (89)
52379	1.0 (744)	12,000	81 dB(A)	38 (1,076)	3/8 (10)	3/8" NPT	3/8"-24 Male	3.9 (1.8)	14-1/4 (362)	4-1/2 (113)
52380	1.0 (744)	15,000	77 dB(A)	39 (1,104)	3/8 (10)	3/8" NPT	3/8"-24 Male	3.9 (1.8)	14-1/4 (362)	4-1/2 (113)

Tune-Up Kit: No. 96532 (page 267) • Additional Specifications: Air Pressure 90 PSIG (6.2 Bar)

# **Type 11 Cup Wheel Grinders**

# **Air-Powered Vertical Grinders, 6" Diameter**



**FOR TYPE 11 CUP WHEELS** 

AND WIRE BRUSHES 6" (152 mm) diameter

NOT INCLUDED

For Fast Weld and Stock Removal, Rust and Scale Removal, Heavy Deburring

 Each model accepts optional Type 11 Cup Wheels, 6" (152 mm) diameter. Covers more area in less time!

 Governor-controlled air motor maintains tool RPM under heavy load.

- Overspeed shut-off feature ensures maximum operator safety.
- Motor is gearless with less wearable parts, ensuring reduced maintenance and less downtime.

 Insulated tool handle minimizes cold air transmission to the hand. Handle position is adjustable for operator comfort.

· All models include safety-lock throttle lever.

 For peak performance, use of optional
 95870 Air Hose
 (1/2" diameter)
 is recommended
 (see page 226).

**Model 53233**2 hp (1,491 W),
6.000 RPM

Model 53243 3 hp (2,237 W), 6,000 RPM



Model 53233 shown powering 6" dia. Type 11 Cup Wheel. Tool also accepts Wire Brushes.



IMPORTANT: Speed of tool must not exceed maximum operating speed of accessory. Always wear eye, face & body protection.

Model Number	Motor hp (W)	Motor RPM	Sound Level	Maximum Air Flow SCFM (L/Min)	Hose I.D. Size Inch (mm)	Air Inlet Thread	Spindle Thread	Weight Pound (kg)	Length Inch (mm)	Height Inch (mm)
53233	2 (1,491)	6,000	83 dB(A)	80 (2,265)	1/2 (13)	1/2" NPT	5/8"-11 Male	10.5 (4.7)	9.5 (241)	7 (178)
53243	3 (2,237)	6,000	82 dB(A)	89 (2,520)	1/2 (13)	1/2" NPT	5/8"-11 Male	11.1 (5)	9.5 (241)	7.5 (190)

Tune-Up Kit: 53233 - No. 96552; 53243 - No. 96553 (page 267) • Additional Specifications: Air Pressure 90 PSIG (6.2 Bar)

# Safety Procedures for Grinding Wheels

# **Operator Should Comply with OSHA and ANSI B7.1 Safety Regulations**

- DO check all wheels for cracks or other damage before mounting.
- D0 check machine speed against the established maximum safe operating speed marked on wheel.
- DO use mounting blotters when supplied with wheels.
- D0 be sure wheel hole, threaded or unthreaded, fits machine arbor properly and that flanges are clean, flat and of the proper type for the wheel you are mounting.
- D0 always run wheel in a protected area at least one minute before grinding.
- DO use wheel guard furnished with machine.
- D0 always wear protective safety glasses and additional eye and face protection if required.
- D0 employ dust controls and/or protective measures appropriate to the material being ground.

- D0 N0T use wheels which have been dropped or otherwise damaged.
- DO NOT use a grinding wheel that has rated speed less than the speed of the grinder
- **DO NOT** use excessive pressure when mounting wheel between flanges. Tighten nut only enough to hold wheel firmly.
- DO NOT use heavy side grinding pressure on any Type 1 straight wheel or thin Type 27 wheel.
- DO NOT handle machine carelessly. Stop wheel on work and use racks or hooks to support machine when not in use.
- DO NOT use relieved or recessed flanges with threaded hole cup wheels, cones or plugs.
- DO NOT mount more than one wheel on a single arbor.

Permission for reprint of form 4968T granted by UAMA

# **Cone or Plug Wheel Grinders**

# **Air-Powered Grinders**



# Clean Metal, Grind and Smooth Weld Seams, Remove Imperfections Prior to Painting

### FOR CONE OR PLUG WHEELS 1-1/2" (38 mm) diameter NOT INCLUDED

### Straight Line, 1 hp, Rear Exhaust

- Each model accepts optional Abrasive Cone or Plug Wheel, maximum 1-1/2" diameter, with 3/8"-24 threaded insert.
- · Governor-controlled motor maintains RPM under heavy load.
- Safety-lock lever is included on all models.
- Industrial applications in fabrication plants, welding shops, foundries, steel mills and shipyards.

Model 52715 *12,000 RPM*Model 52716 *15,000 RPM*Model 52717 *18,000 RPM*Model 52718 *20,000 RPM* 



# Straight Line, 1 hp, Rear Exhaust, 6" Extension

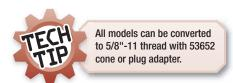
- Each model accepts optional Abrasive Cone or Plug Wheel, maximum 1-1/2" diameter, with 3/8"-24 threaded insert.
- Governor-controlled motor maintains RPM under heavy load.
- Safety-lock lever is included on all models.
- Standard cushioned grip enhances operator comfort and offers additional control.
- Industrial applications in fabrication plants, welding shops, foundries, steel mills and shipyards.

Model 52719 *12,000 RPM*Model 52720 *15,000 RPM*Model 52721 *18,000 RPM*Model 52722 *20,000 RPM* 





Optional 53621 Overhose Assembly may be used to further reduce noise levels by as much as 5 dB(A). Overhose redirects exhaust away from operator and workpiece. Air line sold separately. (See page 247.)



### IMPORTANT: Speed of tool must not exceed maximum operating speed of accessory. Never mount non-reinforced grinding wheels. Always wear eye, face & body protection.

Not Included

Model Number	Motor hp (W)	Motor RPM	Sound Level	Maximum Air Flow SCFM (L/Min)	Hose I.D. Size Inch (mm)	Air Inlet Thread	Tool Thread	Weight Pound (kg)	Length Inch (mm)	Height Inch (mm)
52715	1.0 (744)	12,000	81 dB(A)	38 (1,076)	3/8 (10)	3/8" NPT	3/8"-24 Male	2.0 (198)	7-3/4 (198)	1-7/8 (48)
52716	1.0 (744)	15,000	77 dB(A)	39 (1,104)	3/8 (10)	3/8" NPT	3/8"-24 Male	2.0 (198)	8-7/8 (225)	1-7/8 (48)
52717	1.0 (744)	18,000	78 dB(A)	40 (1,133)	3/8 (10)	3/8" NPT	3/8"-24 Male	2.0 (198)	8-7/8 (225)	1-7/8 (48)
52718	1.0 (744)	20,000	78 dB(A)	44 (1,256)	3/8 (10)	3/8" NPT	3/8"-24 Male	2.0 (198)	8-7/8 (225)	1-7/8 (48)
52719	1.0 (744)	12,000	81 dB(A)	38 (1,076)	3/8 (10)	3/8" NPT	3/8"-24 Male	3.3 (1.5)	13-1/4 (335)	1-7/8 (48)
52720	1.0 (744)	15,000	77 dB(A)	39 (1,104)	3/8 (10)	3/8" NPT	3/8"-24 Male	3.3 (1.5)	14-3/8 (365)	1-7/8 (48)
52721	1.0 (744)	18,000	78 dB(A)	40 (1,133)	3/8 (10)	3/8" NPT	3/8"-24 Male	3.3 (1.5)	14-3/8 (365)	1-7/8 (48)
52722	1.0 (744)	20,000	78 dB(A)	44 (1,256)	3/8 (10)	3/8" NPT	3/8"-24 Male	3.3 (1.5)	14-3/8 (365)	1-7/8 (48)

# **Extension Cone or Plug Wheel Grinders**

Model

53531

# **Straight-Line, Rear Exhaust Models**



Model

53532

COLLET INSERTS PAGE 51

CARBIDE BURRS
PAGE 251

# Allows Efficient Work Within Long Pipes, Castings and More

FOR CONE OR PLUG WHEELS 1-1/2" (38 mm) diameter NOT INCLUDED

Model 53533

Model

All models have

1-3/8" outside diameter.

Plug Wheels Not Included

• Each model accepts optional Abrasive Cone or Plug Wheel, maximum 1-1/2" diameter, with 3/8"-24 threaded insert.

 Extension Grinders allow operator to extend into work pieces and reach lengthy distances.

• Extension length allows longer reach than competitive models!

• Extensions are constructed of steel for maximum durability.

 Designed for minimal vibration. Extensions do not spin during tool use, so continuous tightening is not needed (as with some one-piece shaft-type extensions).

 Tools can also be fitted with optional collets and inserts.

# Composite Housing Models 18,000 RPM

Model 53531 18-3/8" Length

Model 53532 26-3/4" Length

Model 53533 35-1/8" Length

# Composite Housing Models 3,400 RPM

 Slower speed is ideal for buffing and polishing. Tools can be fitted with optional buffing pads.

Model 53521 19-3/4" Length Model 53522 28-1/8" Length

Model 53523 36-1/2" Length

# Model 53533

				ns and shipyards.		hard-to-rea	och places by ch	oosing the su	itable extensio	n for the job
Model Number	Motor hp (W)	Motor RPM	Sound Level	Maximum Air Flow SCFM (L/Min)	Hose I.D. Size Inch (mm)	Air Inlet Thread	Tool Thread	Weight Pound (kg)	Length Inch (mm)	Height Inch (mm)
53521	1.0 (744)	3,400	79 dB(A)	41 (1,161)	3/8 (10)	3/8" NPT	1/2"-20 Male	5.5 (2.5)	19-3/4 (502)	1-7/8 (48)
53522	1.0 (744)	3,400	79 dB(A)	41 (1,161)	3/8 (10)	3/8" NPT	1/2"-20 Male	7.6 (3.5)	28-1/8 (714)	1-7/8 (48)
53523	1.0 (744)	3,400	79 dB(A)	41 (1,161)	3/8 (10)	3/8" NPT	1/2"-20 Male	9.75 (4.4)	36-1/2 (927)	1-7/8 (48)
53531	1.0 (744)	18,000	75 dB(A)	41 (1,161)	3/8 (10)	3/8" NPT	3/8"-24 Male	4.8 (2.2)	18-3/8 (467)	1-7/8 (48)
53532	1.0 (744)	18,000	75 dB(A)	41 (1,161)	3/8 (10)	3/8" NPT	3/8"-24 Male	6.9 (3.1)	26-3/4 (679)	1-7/8 (48)
53533	1.0 (744)	18.000	75 dB(A)	41 (1.161)	3/8 (10)	3/8" NPT	3/8"-24 Male	8.9 (4.0)	35-1/8 (892)	1-7/8 (48)

### Tune-Up Kit: No. 96532 (page 267) • Additional Specifications: Air Pressure 90 PSIG (6.2 Bar)

39 (1,104)

80 dB(A)

# Steel Housing Model

53783

# **Model 53783** *20,000 RPM 12-3/4" Length*

0.7 (522)

20,000

- Steel housing offers increased durability.
- Rubber Grip Housing reduces vibration and cold air transmission.

1/4 (6)

1/4" NPT

3/8"-24 Male

3.9 (1.7)

12.7 (322)

1.7 (45)

# **Cut-Off Wheel Tools**

# **Air-Powered Cutting Tools, 3" Diameter**



**DYNASWIVEL® PAGE 223** 

**COUPLER/PLUG PAGE 228** 

FOR REINFORCED **CUT-OFF WHEELS** 3" (76 mm) diameter SEE PAGES 281. 293

# For Efficient Cutting of Sheet Metal, Frame Rails, Clamps, Bolts, etc.

# 3" Diameter, Straight Line, .5 hp, 20,000 RPM

- Each model accepts optional 3" diameter reinforced Type 41 Cut-Off Wheels with 3/8" center hole.
- · Gearless motor design for reduced maintenance and downtime.
- Safety-lock lever is included.

Model 52434 Front Exhaust Model 52435 Rear Exhaust





# 3" Diameter, 7º Offset, .5 hp, 20,000 RPM

# Model 52420 Front Exhaust

- · Accepts optional 3" diameter reinforced Type 41 Cut-Off Wheels with 3/8" center hole.
- · Gearless motor design for reduced maintenance and downtime.
- · Safety-lock lever is included.







# 3" Diameter, Straight Line, 1 hp, 6" Extension

- Each model accepts optional 3" diameter reinforced Type 41 Cut-Off Wheels with 3/8" center hole.
- · Gearless motor design for reduced maintenance and downtime.
- · Governor-controlled motor maintains RPM under heavy load.
- · Safety-lock lever is included; rear exhaust.

Model 52576 15,000 RPM Model 52577 18,000 RPM Model 52578 20,000 RPM





# 3" Diameter, Right Angle, .4 hp, Diamond Cut-Off Wheel Model 52439 12.000 RPM

- · Accepts optional 3" diameter Diamond Cut-Off Wheels with 3/8" center hole (see page 293).
- Ideal for cutting thick fiberglass over-wrap and fiber spray.
- "Dual wick" lubrication system saturates gears with oil for increased performance, extended life and reduced downtime. Tool includes 95848 Gear Oil and 95541 Gear Oil Gun.
- · Safety-lock lever is included; rear exhaust.



IMPORTANT: Speed of tool must not exceed maximum operating speed of accessory. Never mount non-reinforced grinding wheels. Always wear eye, face & body protection.

Model Number	Motor hp (W)	Motor RPM	Sound Level	Maximum Air Flow SCFM (L/Min)	Hose I.D. Size Inch (mm)	Air Inlet Thread	Tool Thread	Weight Pound (kg)	Length Inch (mm)	Height Inch (mm)
52420	0.5 (373)	20,000	82 dB(A)	28 (793)	3/8 (10)	1/4" NPT	3/8"-24 Male	2.2 (1.0)	6 (152)	5-1/2 (140)
52434	0.5 (373)	20,000	81 dB(A)	27 (765)	3/8 (10)	1/4" NPT	3/8"-24 Male	2.0 (0.9)	6-3/8 (162)	3-1/8 (79)
52435	0.5 (373)	20,000	77 dB(A)	27 (765)	3/8 (10)	1/4" NPT	3/8"-24 Male	2.3 (1.0)	8-1/2 (126)	3-1/8 (79)
52439	0.4 (306)	12,000	83 dB(A)	21 (595)	1/4 (6)	1/4" NPT	3/8"-24 Male	1.6 (0.7)	8-1/2 (126)	3-1/8 (79)
52576	1 (744)	15,000	77 dB(A)	39 (1,104)	3/8 (10)	3/8" NPT	3/8"-24 Male	4.0 (1.8)	14-7/8 (379)	3-1/8 (79)
52577	1 (744)	18,000	78 dB(A)	40 (1,133)	3/8 (10)	3/8" NPT	3/8"-24 Male	4.0 (1.8)	14-7/8 (379)	3-1/8 (79)
52578	1 (744)	20,000	78 dB(A)	44 (1,256)	3/8 (10)	3/8" NPT	3/8"-24 Male	4.0 (1.8)	14-7/8 (379)	3-1/8 (79)

# **Cut-Off Wheel Tools**

# Air-Powered Cutting Tools, 3" and 4" Diameter



DYNASWIVEL® PAGE 223

COUPLER/PLUG PAGE 228

TYPE 41 REINFORCED CUT-OFF WHEELS

' and 4" Dia. (76 mm and 102 mm)

SEE PAGE 281

For Efficient Cutting of Sheet Metal, Frame Rails, Clamps, Bolts, etc.

 Models accepts optional 3" or 4" diameter Type 41 reinforced Cut-Off Wheels, with 3/8" center hole.

 "Dual-wick" lubrication system saturates gears with oil for increased performance, extended life and reduced downtime.

· Adjustable wheel guard provides maximum operator protection.

· Safety-lock lever is included.

# **Composite Housing Models**

# Right Angle, .7 hp, Rear Exhaust

· Models include aluminum right angle housing.

Model 54730 3" Diameter Model 54734 4" Diameter

 Each model includes side handle for left or right-hand use.

Model 54732 3" Diameter, Extended Model 54736 4" Diameter, Extended

 Extension design allows longer reach on work piece, and two-hand control for added comfort.

# Steel Housing Models

# Right Angle,

- .7 hp, Rear Exhaust
- Steel housings offer increased durability!
- · Models include steel right angle housing.

Model 54740 3" Diameter Model 54744 4" Diameter

 Each model includes side handle for left or right-hand use.

Model 54742 3" Diameter, Extended Model 54746 4" Diameter, Extended

 Extension design allows longer reach on work piece, and two-hand control for added comfort.



### IMPORTANT: Speed of tool must not exceed maximum operating speed of accessory. Never mount non-reinforced grinding wheels. Always wear eye, face & body protection.

Model Number	Motor hp (W)	Motor RPM	Sound Level	Maximum Air Flow SCFM (L/Min)	Hose I.D. Size Inch (mm)	Air Inlet Thread	Tool Thread	Weight Pound (kg)	Length Inch (mm)	Height Inch (mm)
54730	0.7 (522)	18,000	83 dB(A)	41 (1,161)	3/8 (10)	1/4" NPT	3/8"-24 Male	3 (1.3)	8 (202)	3-1/8 (79)
54732	0.7 (522)	18,000	82 dB(A)	41 (1,161)	3/8 (10)	1/4" NPT	3/8"-24 Male	3.5 (1.6)	11-3/8 (288)	3-1/8 (79)
54734	0.7 (522)	13,500	83 dB(A)	40 (1,133)	3/8 (10)	1/4" NPT	3/8"-24 Male	3.2 (1.4)	8 (202)	3-1/16 (78)
54736	0.7 (522)	13,500	83 dB(A)	40 (1,133)	3/8 (10)	1/4" NPT	3/8"-24 Male	3.7 (1.7)	11-3/8 (288)	3-1/16 (78)
54740	0.7 (522)	18,000	82 dB(A)	41 (1,161)	3/8 (10)	1/4" NPT	3/8"-24 Male	3.8 (1.7)	8-1/16 (204)	3-1/8 (79)
54742	0.7 (522)	18,000	79 dB(A)	41 (1,161)	3/8 (10)	1/4" NPT	3/8"-24 Male	4.2 (1.9)	11-7/16 (290)	3-1/8 (79)
54744	0.7 (522)	13,500	81 dB(A)	40 (1,133)	3/8 (10)	1/4" NPT	3/8"-24 Male	4 (1.8)	8-1/16 (204)	3-1/16 (78)
54746	0.7 (522)	13,500	81 dB(A)	40 (1,133)	3/8 (10)	1/4" NPT	3/8"-24 Male	4.4 (2)	11-7/16 (290)	3-1/16 (78)

Tune-Up Kit: Composite - No. 96680; Steel - No. 98623 (page 267) • Additional Specifications: Air Pressure 90 PSIG (6.2 Bar)

## **Cut-Off Wheel Tools**

## **Air-Powered Cutting Tools, 4" Diameter**



FOR TYPE 41 REINFORCED

**CUT-OFF WHEELS** 4" (102 mm) diameter



## 4" Diameter, 7º Offset, .7 hp, Front Exhaust

- Each model accepts optional 4" diameter reinforced Type 41 Cut-Off Wheels with 3/8" center hole. (Wheel width of 1/32" - 1/8".)
- · Gearless motor design for reduced maintenance and downtime.
- Tool handle is offset 7° for greater operator comfort.
- Safety-lock lever is included; rear exhaust.

Model 52430 15.000 RPM

**Model 52431** 20.000 RPM







### 4" Diameter, Straight Line, 1 hp, Rear Exhaust

- · Each model accepts optional 4" diameter reinforced Type 41 Cut-Off Wheels with 3/8" center hole. (Wheel width of 1/32" - 1/8".)
- · Governor controlled motor to maintain RPM under heavy load.
- · Safety-lock lever is included.

Model 52573 15.000 RPM

Model 52574 18,000 RPM



### 4" Diameter, Straight Line, 1 hp, 6" Extension

- Each model accepts optional 4" diameter reinforced Type 41 Cut-Off Wheels with 3/8" center hole. (Wheel width of 1/32" - 1/8".)
- · Governor controlled motor to maintain RPM under heavy load.
- · Safety-lock lever is included; rear exhaust.

Model 52579 15,000 RPM Model 52580

18,000 RPM



Always use required wheel guard. Never remove a guard that is specified for a tool.



#### IMPORTANT: Speed of tool must not exceed maximum operating speed of accessory. Never mount non-reinforced grinding wheels. Always wear eye, face & body protection.

Model Number	Motor hp (W)	Motor RPM	Sound Level	Maximum Air Flow SCFM (L/Min)	Hose I.D. Size Inch (mm)	Air Inlet Thread	Tool Thread	Weight Pound (kg)	Length Inch (mm)	Height Inch (mm)
52430	0.7 (522)	15,000	89 dB(A)	32 (906)	1/4 (6)	1/4" NPT	3/8"-24 Male	2.7 (1.2)	7-3/8 (187)	4-3/4 (121)
52431	0.7 (522)	20,000	88 dB(A)	36 (1,020)	1/4 (6)	1/4" NPT	3/8"-24 Male	2.7 (1.2)	7-3/8 (187)	4-3/4 (121)
52573	1 (744)	15,000	77 dB(A)	39 (1,104)	3/8 (10)	3/8" NPT	3/8"-24 Male	2.5 (1.1)	9-3/8 (238)	4-1/2 (113)
52574	1 (744)	18,000	78 dB(A)	40 (1,133)	3/8 (10)	3/8" NPT	3/8"-24 Male	2.5 (1.1)	9-3/8 (238)	4-1/2 (113)
52579	1 (744)	15,000	77 dB(A)	39 (1,104)	3/8 (10)	3/8" NPT	3/8"-24 Male	4.1 (1.8)	14-7/8 (379)	4-1/2 (113)
52580	1 (744)	18,000	78 dB(A)	40 (1,133)	3/8 (10)	3/8" NPT	3/8"-24 Male	4.1 (1.8)	14-7/8 (379)	4-1/2 (113)

## **Vacuum Cut-Off Wheel Tools**

## **Air-Powered Cutting Tools, 3" Diameter**



For Efficient Cutting with Capture of Dust and Debris. Ideal for use on Fiberglass and Composites.

FOR DIAMOND CUT-OFF WHEELS 3" (76 mm) Diameter SEE PAGE 293

3" Diameter, Right Angle, .4 hp, 12,000 RPM

#### Model 52538 Rear Exhaust

- Ideal for use with optional 3" diameter Diamond Cut-Off Wheels with 3/8" center hole.
- Adjustable wheel guard has vacuum port (1" outside diameter) that diverts airborne dust and debris to optional vacuum source.
- Non-marring composite base is removable to utilize maximum blade depth of 11/16". Optional 52646 composite base is available for gel coat notching.
- "Dual wick" lubrication system saturates gears with oil for increased performance, extended life and reduced downtime. Tool includes 95848 Gear Oil and 95541 Gear Oil Gun.
- · Safety-lock lever is included.



### 3" Diameter, Extended Straight-Line, 1 hp, 18,000 RPM

#### Model 52537 Rear Exhaust

- For use with optional 3" diameter Diamond Cut-Off Wheels with 3/8" center hole.
- Vacuum shroud diverts airborne dust and debris, through 1" outside diameter port to optional external vacuum source.
- Vacuum shroud cover may also be used as a trim guide, for cutting as close as 5/32" (4 mm).
- Extension design is ideal for two-hand use, offering enhanced comfort and control.
- Blade guide allows exposure of 9/16" (14 mm) depth of Cut-Off Wheel.
- Cut-Off Wheel is changed quickly and easily, without removal of shroud cover plate.
- · Safety-lock throttle lever is included.







Vacuum shroud cover may be used as a trim guide, for cutting as close as 5/32" (4 mm).

IMPORTANT: Speed of tool must not exceed maximum operating speed of accessory. Never mount saw blades or non-reinforced grinding wheels.

Always wear eye, face & body protection.

Model Number	Motor hp (W)	Motor RPM	Sound Level	Maximum Air Flow SCFM (L/Min)	Hose I.D. Size Inch (mm)	Air Inlet Thread	Tool Thread	Weight Pound (kg)	Length Inch (mm)	Height Inch (mm)
52538	0.4 (298)	12,000	83 dB(A)	21 (595)	3/8 (10)	1/4" NPT	3/8"-24 Male	2 (.97)	8-5/8 (219)	4-3/8 (111)
52537	1.0 (746)	18,000	79 dB(A)	41 (1,161)	3/8 (10)	3/8" NPT	3/8"-24 Male	3.75 (1.7)	14-5/8 (371)	4-1/2 (114)

## **Vacuum Cut-Off Wheel Tool**

## **Air-Powered Cutting Tool, 3" Diameter**



**FOR DIAMOND** 

CUT-OFF WHEELS 3" (76 mm) Diameter

SEE PAGE 293

Unique Shroud and Flange Design Adds Versatility! Ideal for use on Fiberglass and Composites.

3" Diameter, Straight-Line, .7 hp, 20,000 RPM

#### Model 52418 Rear Exhaust

- Accepts optional 3" (76 mm) diameter Diamond Cut-Off Wheels with 3/8" diameter mandrel.
- Unique cutaway shroud design allows 1" (25 mm) wheel depth exposure.
- Vacuum shroud diverts dust and debris through 1" outside diameter port, to optional vacuum source.
- Non-marring plastic flange protects work surface while cutting.
- Adjustable cutting height, from flush to 5/8" (16 mm) above work surface, is achieved by inserting wheel mandrel deeper into collet.
- Operating tool in horizontal position allows flush-cut trimming of edges.
- An essential tool for boat builders, pool, spa and shower manufacturers, and composite industries.
- · Safety-lock lever is included.





Place this edge against workpiece for consistent cut!

Ideal for both vertical and horizontal operation

Unique cutaway shroud allows 1" (25 mm) wheel depth exposure

Non-marring plastic flange protects work surface

IMPORTANT: Speed of tool must not exceed maximum operating speed of accessory. Never mount saw blades or non-reinforced grinding wheels.

Always wear eye, face & body protection.

Model	Motor	Motor	Sound	Maximum Air Flow	Hose I.D. Size	Air Inlet	Collet	Weight	Length	Height
Number	hp (W)	RPM	Level	SCFM (L/Min)	Inch (mm)	Thread	Size	Pound (kg)	Inch (mm)	Inch (mm)
52418	0.7 (522)	20,000	79 dB(A)	37 (1,048)	3/8 (10)	1/4" NPT	3/8"	3 (1.3)	10-15/16 (265)	

## **Vacuum Cut-Off Wheel Tools**

## Air-Powered Cutting Tools, 4-1/2"-5" Diameter



DYNAJET PAGE 224

COUPLER/PLUG PAGE 228

For Efficient Cutting with Capture of Dust and Debris. Ideal for use on Fiberglass and Composites.

4-1/2" Diameter, 7° Offset, .7 hp, 20,000 RPM

#### Model 52436 Rear Exhaust

- For use with optional 94912 Diamond Cut-Off Wheel, 4-1/2" (114 mm) diameter with 3/8" center hole, slotted for cooler running and longer life.
- Adjustable wheel guard has vacuum port, 1" (25 mm) outside diameter, that diverts airborne dust and debris to optional vacuum source.
- Blade depth exposure of 1-3/16" (30 mm).
- Tool includes cushioned, soft-grip side handle.
- Handle is offset 7° for greater operator comfort and control.
- Safety-lock lever is included.



Dynaswivel® air line connector is ideal for use with most air tools. It improves tool maneuverability, minimizes operator fatigue and extends hose life. (See page 223.)





The use of a Filter-Regulator-Lubricator will increase tool performance, extend tool life and lessen repair costs. (See page 224.)





#### 5" Diameter, Right Angle, 1 hp, 12,000 RPM

### Model 52438 Rear Exhaust

- For use with optional 5" (127 mm) diameter Diamond Cut-Off Wheel with 3/4" center hole.
- Adjustable wheel guard has vacuum port, 1-1/4" (32 mm) outside diameter, that diverts airborne dust and debris to optional vacuum source.
- Powerful, high-quality air motor is effective for cutting through thick fiberglass over-wrap and fiber spray.
- Blade guide allows controlled cutting depth. Operator may expose up to 1-1/8" (28 mm) depth of Cut-Off Wheel if required.
- · Safety-lock lever is included.



## IMPORTANT: Speed of tool must not exceed maximum operating speed of accessory. Never mount saw blades or non-reinforced grinding wheels. Always wear eye, face & body protection.

Model Number	Motor hp (W)	Motor RPM	Sound Level	Maximum Air Flow SCFM (L/Min)	Hose I.D. Size Inch (mm)	Air Inlet Thread	Tool Thread	Weight Pound (kg)	Length Inch (mm)	Height Inch (mm)
52436	0.7 (522)	20,000	90 dB(A)	32 (906)	3/8 (10)	1/4" NPT	3/8"-24 Male	3.1 (1.4)	10-5/8 (270)	5-1/4 (133)
52438	1.0 (746)	12,000	80 dB(A)	40 (1,138)	3/8 (10)	3/8" NPT	3/8"-24 Male	6.7 (3.0)	14-5/8 (371)	4-1/2 (114)

## **Vacuum Cut-Off Wheel Tool**

## **Air-Powered Cutting Tool, 5" Diameter**



**FOR DIAMOND** 

For Efficient Cutting with Capture of Dust and Debris. Ideal for use on Fiberglass and Composites.

5" Diameter, 1.3 hp, 12,000 RPM

### **Model 52615**

- Ideal for use with optional 5" diameter Diamond Cut-Off Wheels with 3/4" diameter center hole (see page 293).
- Adjustable wheel guard has vacuum port (1-1/4" outside diameter) that diverts airborne dust and debris to optional vacuum source.
- Non-marring composite base is removable to utilize maximum blade depth of 1-3/16" (30 mm). Optional 53544 composite base is available for scoring.
- "Wick Lube" System extends gear life with simple lubrication.
   Tool includes 95848 Gear Oil and 95541 Gear Oil Gun.
- Exhaust system rotates 360° to ensure exhaust is always directed away from operator.
- · Safety-lock lever is included.



IMPORTANT: Speed of tool must not exceed maximum operating speed of accessory. Never mount saw blades or non-reinforced grinding wheels.

Always wear eye, face & body protection.

Model	Motor	Motor	Sound	Maximum Air Flow	Hose I.D. Size	Air Inlet	Spindle	Weight	Length	Height
Number	hp (W)	RPM	Level	SCFM (L/Min)	Inch (mm)	Thread	Thread	Pound (kg)	Inch (mm)	Inch (mm)
52615	1.3 (969)	12,000	84 db(A)	42 (1,189)	3/8 (10)	3/8" NPT	3/8"-24	7.3 (3.3)	15.2 (385)	

Additional Specifications: Air Pressure 90 PSIG (6.2 Bar)

## **Guide to Dynabrade Vacuum Tools**

Cnindone

# 

## 

Ш	ISC			6
S	anders			0
2"	Dia. Vacuum	Disc	Sanders	 85
3"	Dia. Vacuum	Disc	Sanders	 .87
5"	Dia. Vacuum	Disc	Sanders	 89
7"	Dia. Vacuum	Disc	Sander	 90

3" Dia. Vacuum Cut-Off Wheel Tools	
5" Dia. Vacuum Cut-Off Wheel Tool 113	
Drills &	
Specialty Tools  .4 hp Vacuum Drills	

ugunnin nimitai	W
Sanders	
Dynorbital® Supreme	148
Dynorbital® Silver Supreme	152
Dynorbital-Spirit®	154
HiVac Dynorbital-Spirit®	156
Two-Hand Dynorbital®	158
11" Dia. Two-Hand Dynorbital®	
11" Dia. Electric Two-Hand Dynorbital®	159

Dondom Anhitol 🤏

## 





## **Dynabrade Systems & Solutions**

**DYNABRADE** 

For Grinders and Cut-Off Wheel Tools – Suggested Tool/Accessory Combinations

T00L	ABRASIVE	ACCESSORIES
Depressed Center Wheel Grinder Model 52632 Right Angle, 12,000 RPM, 1.3 hp Page 98	4-1/2" Dia. Type 27 Reinforced Depressed Center Wheel Page 281	Backup Flange 53697, 53630 Page 98  Lightweight Air Line 10 mm I.D. Page 225
Depressed Center Wheel Grinder Model 53245 Vertical, 8,500 RPM, 3 hp Page 102	7" Dia. Type 27 Reinforced Depressed Center Wheel	Side Handle 52169 Page 253 Flexible Air Line 1/2" I.D. Page 226
Cut-Off Wheel Tool Model 52439 Right Angle, 12,000 RPM, .4 hp Page 107	3" Dia. Diamond Cut-Off Wheel Gulleted/ Slotted Page 293	Gear Oil & Gun 95848, 95541 Page 254  Motor Tune-Up Kit 96047 Page 267
Cut-Off Wheel Tool Model 52573 Straight-Line, 15,000 RPM, 1 hp Page 109	4" Dia. Reinforced Cut-Off Wheel Page 281	3/8" Dynaswivel® 95461 Page 223 Page 247
Cone/Plug Wheel Grinder Model 52721 Straight-Line, 18,000 RPM, 1 hp Page 105	Abrasive Plug Wheel Not included	Motor Tune-Up Kit 96532 Page 267  Page 267  DynaJet Blow Gun 94467 Page 224

## **ESSENTIAL ACCESSORIES**



**Metal Capture** 

**Downdraft Station** 










94300

Page 223

**Dynaswivel®** 







## "Two-Step" System Tools

## **Utilizing Mini-Orbital Sander and Dynabuffer**



**SANDING PADS PAGE 241** 

**BUFFING PADS PAGE 239** 

**FOR ABRASIVE DISCS OR POLISHING BUFFS** SOLD SEPARATELY

## Proven Method for Repairing Minor Surface Defects in Clearcoat

#### **STEP ONE TOOLS**

Choose One of These Models:

## Model 58037 12.000 RPM **Right Angle Denibber**

• See page 180 for full details. (All models on 180 may be used.)

## Model 57502 7.500 RPM Palm-Style Mini-Dynorbital® Sander

• See page 160 for full details. Model 57503 (5,000 RPM) may also be used.

## Model 69502 7,500 RPM Palm-Style Mini-Dynorbital® **Silver Supreme Sander**

• See page 160 for full details. Model 57503 (5,000 RPM) may also be used.



Model 57126

#### **STEP TWO TOOLS**

Choose One of These Models:

## **Model 57126 Dynabuffer**

3" Diameter, Rear Exhaust

See page 118 for full details.

## **Model 55126 Dynabuffer**

3" Diameter, Rear Exhaust

• See page 118 for full details.

### **Model 58455 Dynabuffer** 5" Diameter, Rear Exhaust



See Next Page for "Two-Step" System Instructions!

## "Two-Step" System

## **Utilizing Mini-Orbital Sander and Dynabuffer**



Proven Method for Repairing Minor Surface Defects in Clearcoat

FOR ABRASIVE DISCS OR POLISHING BUFFS SOLD SEPARATELY

#### STEP ONE: SANDING

Choose One of These Models:

- ➤ Model 58037 Right Angle Denibber
- ➤ Model 57502 Palm-Style Mini-Dynorbital® Sander
- ➤ Model 69502 Palm-Style Mini-Dynorbital® Silver Supreme Sander
- Attach abrasive disc to sanding pad, then apply water to abrasive disc.
- Place sanding pad on surface defect, positioning pad slightly off-center. Apply light pressure.
- Throttle tool ON, and sand in random motion for about two seconds.
- Keep sanding pad FLAT on surface while sanding, allowing tool and abrasive to do the work. Try to keep sanded area as small as possible.
- With tool still running, move tool OFF work surface and then stop it.
- · Wipe surface dry with clean, soft cloth.



#### **STEP TWO: BUFFING**

Choose One of These Models:

- ➤ Model 57126 Dynabuffer
- ➤ Model 55126 Dynabuffer
- ➤ Model 58455 Dynabuffer
- Apply small amount of polishing compound to optional buffing pad attached to Dynabuffer. Spread compound evenly to precondition pad.
- Apply small drop of polishing compound to work surface.
   Use pad to spread compound evenly over sanded area of surface.
- Place pad on sanded area and apply pressure (approximately 3 lbs./1.4 kg of pressure).
- Throttle tool ON, and adjust pressure to minimize vibration (finding the "sweet spot").
- Move pad in random motion, keeping pad flat or tipped slightly forward.
- Throttle tool OFF with pad still on surface ("start ON and stop ON").
- · Wipe surface dry with clean, soft cloth.
- If imperfections are still visible, repeat Two-Step System.





## Dynabuffer

## Air-Powered Buffing Tool, 3" and 5" Diameter



BACKUP PADS PAGE 231

ACCESSORIES
PAGE 222

FOR POLISHING BUFFS

Ideal for use in Dynabrade "Two-Step" System (see page 117)

### Model 57126 3" Diameter, Rear Exhaust

- Dynabuffer moves backup pad and optional polishing buff in 14 mm diameter offset orbit.
- Patented balancer compensates for vibration when running under load, resulting in a smooth operating performance. (Patent 6,206,771). Applies to all models on page.
- Optimum air pressure for this model is 80 PSIG.
- Includes 56142 Hook-Face backup pad.
- Safety-lock throttle lever is optional.



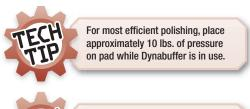
### Model 55126 3" Diameter, Front Exhaust

- Offers increased horsepower and speed, to reduce buffing time by up to 40%.
- Front exhaust (patent pending) helps to cool foam buffing pad (optional), increasing life of pad.
- Rubber grip adds comfort and helps protect operator from cold air transfer.
- · Safety-lock throttle lever included.
- Optimum air pressure for this model is 80 PSIG.
- Includes 56142 Hook-Face backup pad.



### Model 58455 5" Diameter, Rear Exhaust

- Large diameter allows buffing of wider area in less time.
- Shown with optional 56195 Hook-Face Random Orbital Sanding Pad, and optional polishing pad.
- Optimum air pressure for this model is 90 PSIG.
- · Safety-lock throttle lever included.





To prevent "slinging" of the polishing compound, keep Dynabuffer ON the work surface as you stop the tool.



Backup Pad and Polishing Buff Sold Separately

Model Number	Motor hp (W)	Motor RPM	Sound Level	Maximum Air Flow SCFM (L/Min)	Hose I.D. Size Inch (mm)	Air Pressure PSIG (Bar)	Tool Thread	Weight Pound (kg)	Length Inch (mm)	Height Inch (mm)
55126	.5 (373)	12,000	79 dB(A)	37 (1,048)	1/4 (8)	90 (6.2)	5/16"-24 Female	2.7 (1.2)	9-1/2 (241)	4-1/8 (105)
57126	.16 (119)	7,000	74 dB(A)	20 (566)	3/8 (10)	80 (5.5)	5/16"-24 Female	2.0 (0.9)	8-1/4 (210)	3-1/8 (80)
58455	.21 (157)	5,500	82 dB(A)	16 (453)	1/4 (8)	90 (6.2)	5/16"-24 Female	2.7 (1.2)	11 (277)	4-15/16 (125)

## **3" Diameter Buffers**

## .4 hp, Air-Powered Buffing Tools



## For Quick and Easy Spot Repair on a Variety of Surfaces

### 3" Diameter, 7° Offset, Rear Exhaust

- 7° offset ergonomic design for control and comfort.
- High torque planetary-geared air motor; muffler reduces sound level.
- · Standard rotary action.

Model 51400 *3,200 RPM*Model 51402 *3,600 RPM*Model 51401 *5,000 RPM* 

- All models include 50126 Hook-Face Pad, 90027 Terry Cloth Bonnet and 90028 Wool Buffing Bonnet.
- 3/8"-24 Male Thread.

### 51405 Versatility Kit

 Includes: 51400 air tool; 3" hook-face backing pad, terry cloth bonnet, wool bonnet and foam "flat face" pad; Dynabrade Finesse Sanding Creme; Dynabrade Glaze and 14 mm open end wrench (not shown).





FOR POLISHING BUFFS 3", 5" and 6" diameter (76 mm, 127mm, 152 mm) SEE PAGE 239

Model 51400 achieves high gloss finish when used with 95723 Dynabrade Finesse Sanding Creme and 95727 Dynabrade Glaze (each sold separately).



Model Number	Motor hp (W)	Motor RPM	Sound Level	Maximum Air Flow SCFM (L/Min)	Hose I.D. Size Inch (mm)	Air Inlet Thread	Tool Thread	Weight Pound (kg)	Length Inch (mm)	Height Inch (mm)
51400	.4 (298)	3,200	77 dB(A)	24 (680)	3/8 (10)	1/4" NPT	3/8"-24 Male	1.7 (.8)	8-3/4 (222)	4-1/4 (108)
51401	.4 (298)	5,000	75 dB(A)	24 (680)	3/8 (10)	1/4" NPT	3/8"-24 Male	1.7 (.8)	8-3/4 (222)	4-1/4 (108)
51402	.4 (298)	3,600	76 dB(A)	24 (680)	3/8 (10)	1/4" NPT	3/8"-24 Male	1.7 (.8)	8-3/4 (222)	4-1/4 (108)

Tune-Up Kit: No. 96174 (page 267) • Additional Specifications: Air Pressure 90 PSIG (6.2 Bar)

## 3" Diameter, .4 hp, Right Angle, Rear Exhaust Model 53460 3.200 RPM

- Features high torque, variable speed air motor. Lubricated gears; rotary action.
- Tool comes with 50122 Hook-Face backup pad, 3" diameter.
- Includes 90027 Terry Cloth Bonnet and 90028 Wool Buffing Bonnet.

## 53465 Sander/Buffer Versatility Kit

- All that is needed for quick, simple spot repair on a variety of surfaces.
- Includes: Model 53417 Air Tool (3,200 RPM) with 54028 Random Orbital Sanding Head; 54021 Adapter (1/4"-28 to 1/4"-20 male); 54017 Vinyl Sanding Pad (3/4" dia.) 54018 Vinyl Sanding Pad (1-1/4" dia.); 50120 Hook-Face Pad (3" dia.); 90027 Terry Cloth Bonnet (3" dia.); 90028 Wool Buffing Pad (3" dia.); 95727 Dynabrade Glaze; 95723 Finesse Sanding Creme; 95848 Gear Oil; 95542 Grease; two 95541 Grease Guns; 95262 Wrench (14 mm); 95281 Wrench (19 mm); and sample abrasives.
- Refer to the Random Orbital Sander section (page 163) for 53417 Right Angle Mini-Dynorbital® specifications.



Model	Motor	Motor	Sound	Maximum Air Flow	Hose I.D. Size	Air Inlet	Tool	Weight	Length	Height
Number	hp (W)	RPM	Level	SCFM (L/Min)	Inch (mm)	Thread	Thread	Pound (kg)	Inch (mm)	Inch (mm)
53460	.4 (298)	3,200	78 dB(A)	21 (595)	1/4 (6)	1/4" NPT	3/8"-24 Male	1.9 (.9)	7 (178)	

## **3" Diameter Buffers**

## .4 hp, Air-Powered Buffing Tools



**DYNAJET PAGE 224** 

**BACKUP PADS PAGE 240** 

FOR TERRY CLOTH, WOOL, FOAM BUFFS

## For Repair of Sanding Scratches on Clearcoat

### Model 49440 3" Diameter, 3,200 RPM

- Tool comes mounted with 54021 Adapter (1/4"-20 male thread).
- · Governor-controlled motor maintains speed under load.
- Includes 50120 Hook-Face Pad (3" diameter), which mounts directly to 54021 Adapter.
- · Also includes 90027 Terry Cloth Bonnet and 90028 Wool Buffing Bonnet.
- Extended rear exhaust muffler, safety-lock lever, rotary action.





**Rotary Motion** 



Tool has 1/4"-28 female thread with 54021 Adpater removed.





Dynaswivel® air line connector is ideal for use with most air tools. It improves tool maneuverability, minimizes operator fatigue and extends hose life. (See page 223.)





Model 49440 achieves high gloss finish when used with Dynabrade Finesse Sanding Creme and Dynabrade Glaze (each sold separately).

### Model 49403 Versatility Kit

- · Repair dust nibs and scratches on clearcoat.
- · Includes: 3,200 RPM air tool, 54028 Random Orbital Sanding Head, two sanding pads, 50120 Hook 'n Loop Pad for bonnets, 54021 Adapter, wool and terry cloth bonnets, 95723 Finesse Sanding Creme, 95727 Dynabrade Glaze, assorted wrenches and sample abrasives.

Note: Optional 54585 Side Handle Assembly available.



3/16" (5 mm) Dia. Orbit

(with 54028 Head Attached)

	95723 INESS
54028	GREME DYNABRANG GLAZE
50120 54021	
	95727
54018 90028	90027 54017
	Model 49403

Mo		Motor	Motor	Sound	Maximum Air Flow	Hose I.D. Size	Air Inlet	Tool	Weight	Length	Height
Num		hp (W)	RPM	Level	SCFM (L/Min)	Inch (mm)	Thread	Thread	Pound (kg)	Inch (mm)	Inch (mm)
494	40	.4 (298)	3,200	79 dB(A)	26 (736)	1/4 (6)	1/4" NPT	1/4"-28 Female	1.9 (.9)	13 (331)	2.6 (67)

## 3" Diameter Sander/Buffer, Buffer

## .2 hp, Air-Powered Buffing Tools

## For Repair of Sanding Scratches on Clearcoat





## 3" (76 mm) Sander/Buffer

### Model 69540 12,000 RPM

- · Dual-purpose tool offers random orbital sanding and rotary buffing.
- · Repairs dust nibs and blemishes on paints and clear coats.
- Also used to repair hazy/cloudy headlights, and other clear/colored acrylic surfaces.
- 3" (76 mm) diameter allows use on contoured surfaces and tight areas.
- In rotary mode, offers all the benefits of model 69550 below.

### 3" (76 mm) Rotary Buffer

### Model 69550 12,000 RPM

- · Accepts 3" (76 mm) wool and foam buff pads.
- Runs at 12,000 RPM free-speed, then slows to under 4,000 RPM in use.
- Ideal for buffing door/window columns and posts, plus recessed areas and contoured surfaces.
- · Lightweight, palm-style design offers great comfort and control.
- Adjustable speed regulator included.





Model Number	Motor hp (W)	Motor RPM	Sound Level (Sanding)	Sound Level (Buffing)	Maximum Air Flow SCFM (L/Min)	Hose I.D. Size Inch (mm)	Air Inlet Thread	Weight Pound (kg)	Length Inch (mm)	Height Inch (mm)
69540	.2 (149)	12,000	71 dB(A)	74 dB(A)	12 (334)	1/4 (6)	1/4" NPT	1.5 (.67)	6.1 (154)	3.7 (94)
69550	.2 (149)	12,000	N/A	74 dB(A)	12 (334)	1/4 (6)	1/4" NPT	1.5 (.67)	6.1 (154)	2.6 (70)

Tune-Up Kit: No. 96221 (page 267) • Additional Specifications: Air Pressure 90 PSIG (6.2 Bar)

## **Cut & Polish Rotary/Random Orbital Head**

## Offers Both ROTARY and RANDOM ORBITAL Action

## For Buffers up to 3,200 RPM

- Run pad in rotary (cut) mode for initial buffing and removing dust nibs, light scratches, oxidation and "orange peel." Then switch to random orbital (polish) mode for buffing to a swirl-free finish with no "haze" or "halo" effects!
- Offered in three female thread sizes, to fit buffers up to 3,200 RPM.
- Includes 50855 Hook-Face Backing Pad to accept wool, foam and terry cloth bonnets, in diameters of 7" (178 mm) and 8" (203 mm).
- Also includes 90082 Natural Sheepskin Polishing Bonnet, 8" (203 mm) diameter, and assorted wrenches.

Model 61384 5/8"-11 Female Thread Model 61385 M14x2 Female Thread Model 61383 M16x2 Female Thread



**Cut** with Rotary Motion





**Polish** with 3/4" Offset Random Motion



## **3" Diameter Buffers**

## .25 hp, Air-Powered Buffing Tools



BALL SWIVEL PLUG PAGE 223

> BACKUP PADS PAGE 240

FOR TERRY CLOTH, WOOL, FOAM BUFFS 3" (76 mm) diameter SEE PAGE 239

### For Repair of Sanding Scratches on Clearcoat

### Model 57550 3" Diameter, 2,400 RPM

- Excellent for buffing and polishing fiberglass, plastics and other materials.
- Ideal for buffing door/window columns and posts, plus recessed areas and contoured surfaces.
- Includes 50125 rigid 3" backing pad, 90027 Terry Cloth Pad and 90028 Wool Pad.
- · Low profile housing; rear exhaust; lever throttle.
- Shown at right with optional 94300 Dynaswivel® and optional 94990 Coupler/Plug Assembly (see page 228).





57550 Palm-Style Buffer utilized on a solid surface sink bowl.





Use Dynabrade Finesse Sanding Creme and Dynabrade Glaze to achieve a superior high gloss finish after compounding.

### Model 57553 Versatility Kit

- · Efficiently repair dust nibs and scratches on clearcoat.
- · Quick, simple spot repair on painted surfaces.
- Mini Random Orbital Sander; 3" Buffer; 3-1/2" Disc Sander.
- Includes: 2,400 RPM basic tool; 54476 Mini-Orbital Head; 3" backing pad; 1-1/4" and 3-1/2" dia. vinyl-face pads; 3" dia. terry cloth bonnet, wool bonnet and foam "flat face" pad; 95723 Dynabrade Finesse Sanding Creme; 95727 Dynabrade Glaze, sample discs and sample abrasive pack. (14 mm and 19 mm wrenches also included; not shown.)



3/16" (5 mm) Dia. Orbit (with 54776 Head Attached)



Roloc is a registered trademark of 3M Company

Model	Motor	Motor	Sound	Maximum Air Flow	Hose I.D. Size	Air Inlet	Tool	Weight	Length	Height
Number	hp (W)	RPM	Level	SCFM (L/Min)	Inch (mm)	Thread	Thread	Pound (kg)	Inch (mm)	Inch (mm)
57550	.25 (186)	2,400	79 dB(A)	18 (510)	1/4 (6)	1/4" NPT	1/4"-20 Male	1.9 (.9)	5-3/8 (137)	

## **Straight-Line Buffers**

## .4 hp and .7 hp Air-Powered Models



Excellent for Buffing and Polishing Fiberglass, Plastics and Other Materials

#### **VARIOUS BUFFING AND POLISHING ACCESSORIES SOLD SEPARATELY**

### .4 hp, Rear Exhaust

- .4 hp Die Grinder shown with optional 95749 Mandrel (1/2") and optional 90024 Cotton Buff Wheels (4" dia. x 1/2" wide).
- Governor-control maintains consistent motor speed under load and delivers optimal power.
- · Extended muffler design ensures lowest sound level. Includes safety-lock lever.

### Model 47200

950 RPM, 1/4" & 6 mm Collets

#### Model 47201

3.200 RPM. 1/4" & 6 mm Collets

#### Model 47202

5,500 RPM, 1/4" & 6 mm Collets



**Rotary Motion** (All models on page)

Sold Separately

Model Number	Motor hp (W)	Motor RPM	Sound Level	Maximum Air Flow SCFM (L/Min)	Collet Insert	Air Pressure PSIG (Bar)	Weight Pound (kg)	Length Inch (mm)	Height Inch (mm)
47200	.4 (298)	950	79 dB(A)	23 (651)	1/4" / 6 mm	90 (6.2)	1.9 (.9)	11 (280)	1.7 (44)
47201	.4 (298)	3,200	75 dB(A)	23 (651)	1/4" / 6 mm	90 (6.2)	1.4 (.6)	9.8 (250)	1.7 (44)
47202	.4 (298)	5,000	78 dB(A)	23 (651)	1/4" / 6 mm	90 (6.2)	1.4 (.6)	9.8 (250)	1.7 (44)

Tune-Up Kit: No. 96541 (page 267) • Additional Specifications: Hose I.D. Size 1/4" (6 mm) • Air Inlet Thread 1/4" NPT

### .7 hp, Rear Exhaust

- .7 hp Die Grinder shown with optional 95749 Mandrel (1/2") and optional 90024 Cotton Buff Wheels (4" dia. x 1/2" wide).
- · Planetary gear allows tool to run at proper speed under load to achieve desired finish.
- · Extended muffler design ensures lowest sound level. Includes safety-lock lever.

#### **Model 52100**

950 RPM, 1/4" & 6 mm Collets

### Model 52101

3,400 RPM, 1/4" & 6 mm Collets

#### **Model 52102**

4,500 RPM, 1/4" & 6 mm Collets



Mandrel and Wheels Sold Separately

	lodel umber	Motor hp (W)	Motor RPM	Sound Level	Maximum Air Flow SCFM (L/Min)	Hose I.D. Size Inch (mm)	Air Inlet Thread	Tool Thread	Weight Pound (kg)	Length Inch (mm)	Height Inch (mm)
5	2100	.7 (522)	950	81 dB(A)	34 (957)	3/8 (10)	1/4" NPT	1/2"-20 Male	3.6 (1.6)	12-1/2 (318)	1-7/8 (48)
5	2101	.7 (522)	3,400	79 dB(A)	35 (977)	3/8 (10)	1/4" NPT	1/2"-20 Male	2.7 (1.2)	9-1/2 (241)	1-7/8 (48)
5	2102	.7 (522)	4,500	79 dB(A)	35 (977)	3/8 (10)	1/4" NPT	1/2"-20 Male	2.7 (1.2)	9-1/2 (241)	1-7/8 (48)

Tune-Up Kit: No. 96260 (page 267) • Additional Specifications: Air Pressure 90 PSIG (6.2 Bar)

## 5"-8" Diameter Buffers

# DYNAJET PAGE 224 COUPLER/PLUGS PAGE 228

## .4 hp and .7 hp Air-Powered Buffing Tools

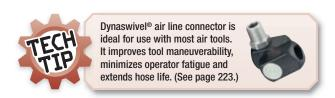
**Excellent for Buffing and Polishing Fiberglass, Plastics and Other Materials** 

POLISHING ACCESSORIES 5", 6" and 8" diameter (127 mm, 152 mm, 203 mm) SEE PAGE 239

### 5" Diameter, 7° Offset, .4 hp

### Model 51430 3,200 RPM

- Includes 50147 Hook-Face Pad and 90040 Foam "Flat Face" Buffing Pad.
- · Shown with optional 13141 Side Handle/Collar Assembly.
- 3/8"-24 Male Thread.
- Extended muffler design.





#### 5" - 8" Diameter, 7° Offset, .7 hp

- · Conventional rotary action.
- 7° offset ergonomic design for control and comfort.
- High torque planetary-geared air motor; muffler reduces sound level.
- · Includes safety-lock lever and soft-grip handle.
- · Backup pad and polishing pad sold separately.

Model 51450 *3,400 RPM, 5/8"-11 Male Thread*Model 51451 *4,500 RPM, 5/8"-11 Male Thread* 

Model 51454 *3,400 RPM, M14 Male Thread* Model 51455 *4,500 RPM M14 Male Thread* 



The use of a Filter-Regulator-Lubricator will increase tool performance, extend tool life and lessen repair costs. (See page 224.)





51450 Buffer shown with optional backup pad and optional polishing pad.

Model Number	Motor hp (W)	Motor RPM	Sound Level	Maximum Air Flow SCFM (L/Min)	Hose I.D. Size Inch (mm)	Air Inlet Thread	Tool Thread	Weight Pound (kg)	Length Inch (mm)	Height Inch (mm)
51430	.4 (298)	3,200	77 dB(A)	24 (680)	3/8 (10)	1/4" NPT	3/8"-24 Male	2.4 (1.1)	9-3/4 (248)	4-1/2 (114)
51450 / 51454	.7 (522)	3,400	75 dB(A)	46 (1,303)	3/8 (10)	1/4" NPT	5/8"-11 Male / M14	4.1 (1.9)	10-4/5 (275)	5-4/5 (148)
51451 / 51455	.7 (522)	4,500	79 dB(A)	46 (1,303)	3/8 (10)	1/4" NPT	5/8"-11 Male / M14	4.1 (1.9)	10-4/5 (275)	5-4/5 (148)

## **6"-8" Diameter Buffers**

## Air-Powered Buffing Tools

## ADD-ONS

50853 Backup Pad and 90082

Polishing Pad Sold Separately DYNASWIVEL® PAGE 223

BACKUP PADS PAGE 240

FOR POLISHING BUFFS

6"-8" diameter (152 mm-203 mm)

SEE PAGE 239

Model

51470

## For Quick and Easy Buffing on Large Surfaces

6"-8" Diameter. .7 hp

Ideal for use with optional 6" to 8" buffing accessories.
 Safety-lock throttle included.

5/8"-11 Male Thread

M14 Male Thread

Model 51470 *2,000 RPM* Model 51472 *3,100 RPM* 

Model 51600 *2,000 RPM* Model 51601 *3,100 RPM* 

50791 Accessory Kit 6" Diameter 50792 Accessory Kit 8" Diameter

Includes 50828 (6" dia.) or 50829 (8" dia.) Disc Pad; 96302 Overhose Assembly;
 96323 Air Line 3/8"; 95848 Gear Oil (2.5 oz. tube); 95542 Grease; 95541 Grease Gun (2).

NOTE: For old-style tools 50816, 50823 and 50851, order 50797 (6" dia.) or 50798 (8" dia.) Accessory Kit.



Tune-Up Kit: No. 96178 (page 267) • Additional Specifications: Air Pressure 90 PSIG (6.2 Bar)

#### 6"-8" Diameter, .7 hp, 2,500 RPM

Model 51459 *5/8"-11 Male Thread* Model 51458 *M14 x 2 Male Thread* 

- .7 hp air motor, running at 2,500 RPM.
- · Standard safety-lock lever.
- Shown with optional 50853 Backup Pad and optional 90082 Polishing Pad.



Rotary Motion
(All models on page)



Model	Motor	Motor	Sound	Maximum Air Flow	Hose I.D. Size	Air Inlet	Tool	Weight	Length	Height
Number	hp (W)	RPM	Level	SCFM (L/Min)	Inch (mm)	Thread	Thread	Pound (kg)	Inch (mm)	Inch (mm)
51459 / 51458	.7 (522)	2,500	80 dB(A)	27 (765)	3/8 (10)	1/4" NPT	5/8"-11 Male / M14	5.3 (2.4)	11-3/4 (301)	4 (102)

Tune-Up Kit: No. 96672 (page 267) • Additional Specifications: Air Pressure 90 PSIG (6.2 Bar)

### 6"-8" Diameter, 1 hp

- Ideal for use with optional 6" to 8" buffing accessories.
- · Highest quality air motor has variable speed.
- · Planetary gear set is easily lubricated for extended tool life.
- Safety-lock throttle and soft-grip handle (adjusts to left or right hand).

### 5/8"-11 Male Thread

Model 51390 *1,250 RPM*Model 51391 *1,800 RPM*Model 51392 *2,800 RPM*Model 51393 *4,500 RPM* 

#### M14 Male Thread

Model 51394 *1,250 RPM*Model 51395 *1,800 RPM*Model 51396 *2,800 RPM*Model 51397 *4,500 RPM* 



Model Number	Motor hp (W)	Motor RPM	Sound Level	Maximum Air Flow SCFM (L/Min)	Hose I.D. Size Inch (mm)	Air Inlet Thread	Tool Thread	Weight Pound (kg)	Length Inch (mm)	Height Inch (mm)
51390 / 51394	1 (744)	1,250	81 dB(A)	42 (1,201)	3/8 (10)	3/8" NPT	5/8"-11 Male / M14	4.5 (2.1)	13-1/8 (333)	3-3/4 (95)
51391 / 51395	1 (744)	1,800	80 dB(A)	42 (1,201)	3/8 (10)	3/8" NPT	5/8"-11 Male / M14	4.5 (2.1)	13-1/8 (333)	3-3/4 (95)
51392 / 51396	1 (744)	2,800	78 dB(A)	41 (1,167)	3/8 (10)	3/8" NPT	5/8"-11 Male / M14	4.5 (2.1)	13-1/8 (333)	3-3/4 (95)
51393 / 51397	1 (744)	4,500	77 dB(A)	35 (997)	3/8 (10)	3/8" NPT	5/8"-11 Male / M14	4.0 (1.8)	11-11/16 (296)	3-3/4 (95)

## **Electric Buffer**

## **Electric Large Diameter Polishing Tool**



BACKUP PADS PAGE 240

> HANDLES PAGE 253

Achieve Fine Finish on a Variety of Surfaces

Model 51580 120 V (AC), 5/8"-11 Male Thread

 Variable speed trigger with adjustable 0-3,000 RPM roller dial for optimum performance. Desired RPM can be locked with speed-lock button.

 Top-quality brushes are externally accessible for increased productivity.

- 11-amp motor for power!
- Long 8-foot electric cord is made of oil-resistant rubber, and stays flexible when cold.
- Side handle connects in three positions for optimum comfort.



**Rotary Motion** 

120 V (AC)

FOR POLISHING PADS AND BUFFS
6"-8" (152 mm-203 mm) dia.

SEE PAGE 239



Model Number	Motor RPM	Maximum Watts Out	Voltage	Current Amps	Phase	Frequency	Spindle Thread	Weight Pound (kg)	Length Inch (mm)	Height Inch (mm)
51580	0-3,000	1,305	120 V (AC)	11	1	60 Hz	5/8"-11	7.8 (3.5)	17 (432)	5-1/4 (133)

## **Random Orbital Buffer**

## **Electric Large Diameter Buffing Tool**



BACKUP PADS PAGE 240

> HANDLES PAGE 253

Random Orbital Polishing Leaves No Haze, Halo or Swirl Marks

FOR POLISHING PADS AND BUFFS 7"-8" (178 mm-203 mm) dia. SEE PAGE 239

**Electric-Powered** 

### **Model 51584**

#### 120 V (AC), 5/8"-11 Male Thread

 Same great features as Rotary Model 51580, with exclusive "Twist Handle" capability.

 Works without leaving haze, halo or swirl marks... a must for dark finishes!

- Includes comfort grip handle that fits on either side or top of tool.
- Includes 50855 Hook-Face Backup Pad and 90082 Wool Buff, 7" in diameter.



120 V (AC)



Model Number	Motor RPM	Voltage	Current Amps	Phase	Frequency	Spindle Thread	Weight Pound (kg)	Length Inch (mm)	Height Inch (mm)
51584	0-3,000	120 V (AC)	11	1	60 Hz	5/8"-11	7.8 (3.5)	17 (432)	5-1/4 (133)

Handle Rotates

180° Here

#### Random Orbital Head Kit

- Converts standard rotary tool (up to 3,200 RPM) to a Random Orbital Polisher!
- Kit Includes Random Orbital Polishing Head, 50855 Hook-Face Backing Pad (7" [178 mm] diameter), 90082 Natural Sheepskin Polishing Pad (7" [178 mm] diameter) and 50679 Wrench (26 mm).

61374 5/8"-11 Female Thread



61374 Random Orbital Head Kit (USA Patent no. 7,022,002)



3/4" Diameter Random Orbital Motion

## **Dynabrade Systems & Solutions**



## For Buffing Tools - Suggested Tool/Accessory Combinations

#### **POLISHING BUFF** TOOL. **ACCESSORIES** 3" Dia. 3-1/4" Dia, Foam **Backup Pad DynaJet Blow Gun** 56142 94467 **Waffle Pad Dynabuffer** Page 231 Page 224 90070 Model 57126 Page 239 Right Angle, 7,000 RPM, .16 hp Page 118 3" Dia. Polishing **Backup Pad Motor Tune-Up Kit** 3" Dia. Buffer 50126 96174 Buff Model 51400 Page 240 Page 267 Page 239 7° Offset, 3,200 RPM, .4 hp Page 119 3" Dia. Buffer 3" Dia. Polishing **Backup Pad** Sanding Creme & 50120 Buff Model 49440 Glaze Page 240 Page 239 Angle Head, 95723, 95727 3,200 RPM. Page 255 .4 hp Page 120 5" Dia. 5-1/4" Dia. Foam **Backup Pad Tool Hanger** 56195 56592 **Waffle Pad Dynabuffer** Page 231 Page 253 90063 Model 58455 Page 239 Right Angle, 5,500 RPM, .21 hp Page 118 6"-8" Dia. Polishing **Backup Pad** Sanding **Electric Buffer**

Model 51580 Right Angle, 0-3.000 RPM. 120 V (AC) Page 126



## **Pads & Buffs** Page 239

## 50853 Page 240



## Creme & Glaze 95723, 95727 Page 255



## **ESSENTIAL ACCESSORIES**

## **Metal Capture Downdraft Station**

64350 Page 208



## Air Lube (10W/NR) 95842 Page 254

Dvnūba 100 60005



Dynūba 26

60020 Page 254



## **Dynaswivel®**

94300 Page 223



## Coupler/Plua **Assemblies**

95676, 97572 Page 228



## Filter-Regulator-Lubricator

10681 Page 224



### **Air Hose Assemblies**

94863, 94852, 94892

Page 225



Non-	Vacuum	Mod	عاما
INCHI-	vatuum		11-11-5

.4 hp Drills	.129
.4 hp, .5 hp Drills	.131
.7 hp Drills	.132
<b>Drill Speed Recommendation Chart</b>	.134
DynaPen Series	.138
Stockade Filer	.141
Stockade Sander & Saw	.142

Dynadie® III	143
Router	143
Dynascaler	14

## **Vacuum Models**

.4 hp Vacuum Drills	136
.7 hp Vacuum Drills	137
Vacuum Pouter	1//





## .4 hp Drills

## **Air-Powered Industrial Quality Drills**

# DYNASWIVEL® PAGE 223 COUPLER/PLUG PAGE 228

## Now in Pistol Grip Design!

- .4 hp (298 W) Pistol Grip Drill offered in ergonomic Dynabrade design, with comfortable textured tactile grip.
- Powerful high-torque air motor is ideal for countless industrial applications.
- Trigger offers comfortable "soft start" of tool.
- Finger platform on both sides of tool allows increased stability and comfort.
- Models offered in speeds from 500 RPM to 20,000 RPM.
- Models include either 1/4" Dynachuck or 1/4" Jacobs® Chuck. Two models include 3/8" Jacobs® Chuck.

### Pistol Grip Models, 1/4" Chuck

Speed	Dynachuck	Jacobs® Chuck		
500 RPM	52831	52931		
1,000 RPM	52832	52932		
2,400 RPM	52833	52933		
3,600 RPM	52834	52934		
5,500 RPM	52835	52935		
20,000 RPM	52836	52936		

### Pistol Grip Models, 3/8" Chuck

Speed	Dynachuck	Jacobs® Chuck
500 RPM	-	52986
1,000 RPM	_	52987



The use of a Filter-Regulator-Lubricator will increase tool performance, extend tool life and lessen repair costs. (See page 224.)



FOR STANDARD DRILL BITS AND ACCESSORIES NOT INCLUDED





Model Number	Motor hp (W)	Motor RPM	Chuck Size	Sound Level	Air Flow Rate SCFM (L/Min)	Air Pressure PSIG (Bar)	Spindle Thread	Weight Pound (kg)	Length Inch (mm)	Height Inch (mm)
52831/52931	.4 (298)	500	1/4"	72 dB(A)	23 (651)	90 (6.2)	3/8"-24 Male	2.4 (1.1)	6.5 (164)	5 (127)
52832/52932	.4 (298)	1,000	1/4"	77 dB(A)	25 (708)	90 (6.2)	3/8"-24 Male	2.4 (1.1)	6.5 (164)	5 (127)
52833/52933	.4 (298)	2,400	1/4"	75 dB(A)	22 (623)	90 (6.2)	3/8"-24 Male	1.8 (.8)	5.9 (149)	5 (127)
52834/52934	.4 (298)	3,600	1/4"	73 dB(A)	23 (651)	90 (6.2)	3/8"-24 Male	1.8 (.8)	5.9 (149)	5 (127)
52835/52935	.4 (298)	5,500	1/4"	78 dB(A)	25 (708)	90 (6.2)	3/8"-24 Male	1.8 (.8)	5.9 (149)	5 (127)
52836/52936	.4 (298)	20,000	1/4"	78 dB(A)	22 (623)	90 (6.2)	3/8"-24 Male	1.8 (.8)	5.9 (149)	5 (127)
52986	.4 (298)	500	3/8"	76 dB(A)	23 (651)	90 (6.2)	3/8"-24 Male	2.6 (1.2)	6.9 (176)	5 (127)
52987	.4 (298)	1,000	3/8"	77 dB(A)	25 (708)	90 (6.2)	3/8"-24 Male	2.6 (1.2)	6.9 (176)	5 (127)

## .4 hp Drills

## **Air-Powered Industrial Quality Drills**



DYNAJET PAGE 224

AIR LINES PAGE 225

FOR THREADED DRILL BITS &

1/4"-28 THREAD ACCESSORIES

NOT INCLUDED

## **Angle Head & Right Angle Designs**

## Angle Head, 1/4"-28 Spindle Thread

• Accepts 1/4"-28 threaded drill bits, sold separately.

• Angle height of only 1.2" (30 mm).

· Governor-controlled motor maintains speed under load.

### **Model 49455**

#### 950 RPM

- Extended rear muffler design; safety-lock lever included.
- USA Government National Stock Number 5130015498848.

#### **Model 49430**

#### 3,200 RPM

 Extended rear muffler design; safety-lock lever included.





Motor Tune-Up Kits will extend the life of an air tool when used with a preventative maintenance schedule.



Dynaswivel® air line connector is ideal for use with most air tools. It improves tool maneuverability, minimizes operator fatigue and extends hose life. (See page 223.)



### Right Angle, 1/4"-28 Spindle Thread

### Model 53435 950 RPM

- Accepts 1/4"-28 threaded drill bits, sold separately.
- Angle height of 2-1/4" (57 mm).
- Standard muffler; optional safety-lock lever available.





Model Number	Motor hp (W)	Motor RPM	Sound Level	Maximum Air Flow SCFM (L/Min)	Hose I.D. Size Inch (mm)	Air Inlet Thread	Spindle Thread	Weight Pound (kg)	Length Inch (mm)	Height Inch (mm)
49430	.4 (298)	3,200	79 dB(A)	26 (736)	1/4 (6)	1/4" NPT	1/4"-28 Female	1.9 (.9)	11.7 (296)	1.2 (30)
49455	.4 (298)	950	77 dB(A)	26 (736)	1/4 (6)	1/4" NPT	1/4"-28 Female	2.1 (.9)	13 (329)	1.2 (30)
53435	.4 (298)	3,200	77 dB(A)	21 (595)	1/4 (6)	1/4" NPT	1/4"-28 Female	1.9 (.9)	7 (178)	2-1/4 (57)

Tune-Up Kits: 49430 and 49455 - No. 96541; 53435 - No. 96179 (page 267) • Additional Specifications: Air Pressure 90 PSIG (6.2 Bar)

## .4 hp & .5 hp Drills

## **Air-Powered Industrial Quality Drills**





Straight Line, .4 hp, Rear Exhaust

• Each model includes 1/4" drill chuck and key.

• Extended muffler design for reduced sound levels.

Model 53077 *950 RPM*Model 53078 *3,200 RPM*Model 53079 *5,000 RPM* 







### 7° Offset, .4 hp, Rear Exhaust

- Each model includes 1/4" drill chuck and key.
- Extended muffler design for reduced sound levels.

Model 53072 *950 RPM*Model 53073 *3,200 RPM*Model 53074 *5,000 RPM* 





### Right Angle, .4 hp, Front Exhaust

 Each model includes 1/4" drill chuck and key.

Model 51846 *12,000 RPM*Model 51847 *15,000 RPM*Model 51848 *20,000 RPM* 

### Right Angle, .4 hp, Rear Exhaust

- Each model includes 1/4" chuck and key.
- Standard muffler design.

Model 53046 *12,000 RPM*Model 53047 *15,000 RPM*Model 53048 *20,000 RPM* 



## Straight Line, .5 hp, Front Exhaust Model 53037 20,000 RPM

• Includes 1/4" drill chuck and key.



Model Number	Motor hp (W)	Motor RPM	Sound Level	Maximum Air Flow SCFM (L/Min)	Hose I.D. Size Inch (mm)	Air Inlet Thread	Spindle Thread	Weight Pound (kg)	Length Inch (mm)	Height Inch (mm)
51846	.4 (298)	12,000	82 dB(A)	21 (595)	1/4 (6)	1/4" NPT	3/8"-24 Male	1.1 (.5)	5-1/2 (140)	4 (101)
51847	.4 (298)	15,000	81 dB(A)	21 (595)	1/4 (6)	1/4" NPT	3/8"-24 Male	1.1 (.5)	5-1/2 (140)	4 (101)
51848	.4 (298)	20,000	86 dB(A)	21 (595)	1/4 (6)	1/4" NPT	3/8"-24 Male	1.1 (.5)	5-1/2 (140)	4 (101)
53037	.5 (373)	20,000	84 dB(A)	27 (765)	3/8 (10)	1/4" NPT	3/8"-24 Male	1.5 (.7)	7 (178)	1-3/4 (44)
53046	.4 (298)	12,000	83 dB(A)	21 (595)	1/4 (6)	1/4" NPT	3/8"-24 Male	1.1 (.5)	5-3/4 (146)	4 (101)
53047	.4 (298)	15,000	83 dB(A)	21 (595)	1/4 (6)	1/4" NPT	3/8"-24 Male	1.1 (.5)	5-3/4 (146)	4 (101)
53048	.4 (298)	20,000	84 dB(A)	21 (595)	1/4 (6)	1/4" NPT	3/8"-24 Male	1.1 (.5)	5-3/4 (146)	4 (101)
53072	.4 (298)	950	75 dB(A)	22 (623)	1/4 (6)	1/4" NPT	3/8"-24 Male	2.2 (1.0)	8 (203)	6-3/4 (171)
53073	.4 (298)	3,200	77 dB(A)	22 (623)	1/4 (6)	1/4" NPT	3/8"-24 Male	2.1 (.9)	8 (203)	5-1/2 (141)
53074	.4 (298)	5,000	75 dB(A)	22 (623)	1/4 (6)	1/4" NPT	3/8"-24 Male	2.1 (.9)	8 (203)	5-1/2 (141)
53077	.4 (298)	950	79 dB(A)	22 (623)	1/4 (6)	1/4" NPT	3/8"-24 Male	1.8 (.8)	10-1/2 (267)	1-5/8 (40)
53078	.4 (298)	3,200	79 dB(A)	22 (623)	1/4 (6)	1/4" NPT	3/8"-24 Male	1.8 (.8)	10-1/2 (267)	1-5/8 (40)
53079	.4 (298)	5,000	80 dB(A)	22 (623)	1/4 (6)	1/4" NPT	3/8"-24 Male	1.8 (.8)	10-1/2 (267)	1-5/8 (40)

Tune-Up Kits: 51846-51848, 53046-53048 - No. 96179; 53037 - No. 95600; 53072, 53077 - No. 96173; 53073, 53074, 53078, 53079 - No. 96174 (page 267) Additional Specifications: Air Pressure 90 PSIG (6.2 Bar)

## .7 hp Drills

## **Air-Powered Industrial Quality Drills**



**DYNAJET PAGE 224** 

**AIR LINES PAGE 225** 

FOR STANDARD DRILL BITS **AND ACCESSORIES NOT INCLUDED** 

## Pistol Grip, Rear Exhaust Design

### Pistol Grip, .7 hp, Rear Exhaust

• Each model includes 3/8" drill chuck and key. • High-torque air motor; slow-speed startup trigger.

· Rubber insulated grip for operator comfort.





## Pistol Grip, .7 hp, Rear Exhaust **NEW! Additional Speeds and Chucks!**

• High-torque air motor; slow-speed startup trigger.

· Rubber insulated grip for operator comfort.

Model 53092 500 RPM, 1/2" Keyed Chuck Model 53090 950 RPM, 1/2" Keyed Chuck Model 53093 1,800 RPM, 3/8" Keyed Chuck Model 53094 2,400 RPM, 3/8" Keyed Chuck





Model Number	Motor hp (W)	Motor RPM	Sound Level	Maximum Air Flow SCFM (L/Min)	Hose I.D. Size Inch (mm)	Air Inlet Thread	Spindle Thread	Weight Pound (kg)	Length Inch (mm)	Height Inch (mm)
53060	.7 (522)	3,400	81 dB(A)	33 (935)	3/8 (10)	1/4" NPT	1/2"-20 Male	3.2 (1.4)	8-7/8 (224)	6-3/8 (163)
53090	.7 (522)	950	81 dB(A)	33 (935)	3/8 (10)	1/4" NPT	1/2"-20 Male	4.8 (2.1)	10-1/2 (267)	6-3/8 (163)
53091	.7 (522)	950	79 dB(A)	33 (935)	3/8 (10)	1/4" NPT	1/2"-20 Male	3.9 (1.8)	10-1/2 (267)	6-3/8 (163)
53092	.7 (522)	500	76 dB(A)	30 (850)	3/8 (10)	1/4" NPT	1/2"-20 Male	4.9 (2.2)	10-5/8 (270)	6-3/8 (163)
53093	.7 (522)	1,800	73 dB(A)	28 (793)	3/8 (10)	1/4" NPT	1/2"-20 Male	3.2 (1.5)	8-7/8 (224)	6-3/8 (163)
53094	.7 (522)	2,400	74 dB(A)	30 (850)	3/8 (10)	1/4" NPT	1/2"-20 Male	3.2 (1.5)	8-7/8 (224)	6-3/8 (163)
53095	.7 (522)	4,500	82 dB(A)	33 (935)	3/8 (10)	1/4" NPT	1/2"-20 Male	3.2 (1.4)	8-7/8 (224)	6-3/8 (163)
53096	.7 (522)	20,000	86 dB(A)	33 (935)	3/8 (10)	1/4" NPT	3/8"-24 Male	2.4 (1.1)	7 (180)	6-3/8 (163)

Tune-Up Kits: 53060, 53090, 53091, 53095, 53096 - No. 96047; 53092, 53093, 53094 - No. 96466 (page 267)

Additional Specifications: Air Pressure 90 PSIG (6.2 Bar)

## .7 hp Drills

## **Air-Powered Industrial Quality Drills**



DYNAJET PAGE 224

AIR LINES PAGE 225


FOR STANDARD DRILL BITS AND ACCESSORIES NOT INCLUDED

## 7° Offset & Right Angle Designs



Each model includes 1/2" drill chuck and key.
Also includes removable side handle and safety-lock lever.

Model 53080 *3,400 RPM* Model 53081 *4,500 RPM* 





For best tool performance, use optional 95676 Coupler/Plug Assembly.



## Hole Saw Model Right Angle, 1 hp, Rear Exhaust

#### Model 53143 850 RPM

- Includes 1/2" drill chuck and key.
- High torque, governor-controlled air motor.
- Ideal for running optional diamond hole saws, to efficiently punch out holes in dashboard templates, and to create other openings.
- Side handle is reversible for left or right hand use.
- · Safety-lock lever is included.



Model Number	Motor hp (W)	Motor RPM	Sound Level	Maximum Air Flow SCFM (L/Min)	Hose I.D. Size Inch (mm)	Air Inlet Thread	Spindle Thread	Weight Pound (kg)	Length Inch (mm)	Height Inch (mm)
53080	.7 (522)	3,400	79 dB(A)	46 (1,303)	3/8 (10)	1/4" NPT	1/2"-20 Male	4.9 (2.2)	10-3/4 (274)	7-3/4 (196)
53081	.7 (522)	4,500	79 dB(A)	46 (1,303)	3/8 (10)	1/4" NPT	1/2"-20 Male	4.9 (2.2)	10-3/4 (274)	7-3/4 (196)
53143	1 (744)	850	74 dB(A)	35 (991)	3/8 (10)	3/8" NPT	1/4"-20 Male	5.5 (2.5)	13-1/8 (333)	5-1/8 (130)

Tune-Up Kits: 53080, 53081 - No. 96234; 53143 - No. 96532 (page 267) Additional Specifications: Air Pressure 90 PSIG (6.2 Bar)

## **Drill Speed Recommendation Chart**

For Various Materials Using High-Speed Steel (HSS) Drills\*

	SPI	EED	DRI	LL SIZES –	INCHES (1	nm)		
MATERIAL	(SF	PM)	1/16	(1.5)	1/8	3 (3)		
WAILMAL	MIN.	MAX.	0.0	063	0.125			
		WAX.	MIN. RPM	MAX. RPM	MIN. RPM	MAX. RPM		
MARBLE	15	25	909	1,515	458	763		
SLATE	15	25	909	1,515	458	763		
STONE	15	25	909	1,515	458	763		
STEEL – ALLOY (300-400 Bhn)	20	30	1,212	1,818	611	916		
CAST IRON – HARD (260-320 Bhn)	30	40	1,818	2,425	916	1,222		
STEEL – STAINLESS (375-425 Bhn)	30	40	1,818	2,425	916	1,222		
MONEL	40	50	2,425	3,031	1,222	1,527		
STEEL – AUTOMOTIVE FORGINGS	40	50	2,425	3,031	1,222	1,527		
STEEL – TOOL (150-200 Bhn)	50	60	3,031	3,637	1,527	1,833		
STEEL - 0.4-0.5%C (125-175 Bhn)	70	80	4,244	4,850	2,139	2,444		
CAST IRON – MED HARD (150-190 Bhn)	70	100	4,244	6,063	2,139	3,055		
BRONZE – HIGH TENSILE	30	100	1,818	6,063	916	3,055		
MALLEABLE IRON	80	90	4,850	5,456	2,444	2,750		
MILD MACHINERY – 0.2-0.3%C (120-150 Bhn)	80	110	4,850	6,669	2,444	3,361		
BAKELITE AND SIMILAR MATERIAL	100	150	6,063	9,094	3,055	4,583		
CAST IRON – SOFT (110-140 Bhn)	100	150	6,063	9,094	3,055	4,583		
PLASTIC – SOFT	100	150	6,063	9,094	3,055	4,583		
BRASS AND BRONZE	200	300	12,126	18,189	6,111	9,167		
ALUMINUM & ALUMINUM ALLOYS (CAST, NON-HEAT TREATED)	200	300	12,126	18,189	6,111	9,167		
MAGNESIUM AND ALLOYS	250	400	15,157	24,252	7,639	12,223		
FIBERGLASS	300	400	18,189	24,252	9,167	12,223		
WOOD	300	400	18,189	24,252	9,167	12,223		
	RPM RANGES							
LOW	0	301	601	901	1,201	1,801		
HIGH	300	600	900	1,200	1,800	2,400		

<sup>\*</sup>Chart is based on High-Speed Steel (HSS) drills and drill bits. For other drill materials and coatings, follow drill bit manufacturer's recommendations.

## Drill Speed Recommendation Chart (Cont'd.)

For Various Materials Using High-Speed Steel (HSS) Drills\*

			DRI	LL SIZES -	- INCHES (ı	mm)			
3/1	6 (5)	1/4	ł (6)	5/1	6 (8)	3/8	(10)	1/2	(13)
0.	188	0.250		0.3	313	0.9	375	0.	500
MIN. RPM	MAX. RPM	MIN. RPM	MAX. RPM	MIN. RPM	MAX. RPM	MIN. RPM	MAX. RPM	MIN. RPM	MAX. RPM
304	507	229	381	183	305	152	254	114	190
304	507	229	381	183	305	152	254	114	190
304	507	229	381	183	305	152	254	114	190
406	609	305	458	244	366	203	305	152	229
609	812	458	611	366	488	305	407	229	305
609	812	458	611	366	488	305	407	229	305
812	1,015	611	763	488	610	407	509	305	381
812	1,015	611	763	488	610	407	509	305	381
1,015	1,219	763	916	610	732	509	611	381	458
1,422	1,625	1,069	1,222	854	976	713	814	534	611
1,422	2,031	1,069	1,527	854	1,220	713	1,018	534	763
609	2,031	458	1,527	366	1,220	305	1,018	229	763
1,625	1,828	1,222	1,375	976	1,098	814	916	611	687
1,625	2,234	1,222	1,680	976	1,342	814	1,120	611	840
2,031	3,047	1,527	2,291	1,220	1,830	1,018	1,527	763	1,145
2,031	3,047	1,527	2,291	1,220	1,830	1,018	1,527	763	1,145
2,031	3,047	1,527	2,291	1,220	1,830	1,018	1,527	763	1,145
4,063	6,095	3,055	4,583	2,440	3,661	2,037	3,055	1,527	2,291
4,063	6,095	3,055	4,583	2,440	3,661	2,037	3,055	1,527	2,291
5,079	8,127	3,819	6,111	3,050	4,881	2,546	4,074	1,909	3,055
6,095	8,127	4,583	6,111	3,661	4,881	3,055	4,074	2,291	3,055
6,095	8,127	4,583	6,111	3,661	4,881	3,055	4,074	2,291	3,055
				RPM F	RANGES				
2,401	3,001	3,601	4,201	5,001	6,001	7,001	8,001	9,001	10,001
3,000	3,600	4,200	5,000	6,000	7,000	8,000	9,000	10,000	25,000

<sup>\*</sup>Chart is based on High-Speed Steel (HSS) drills and drill bits. For other drill materials and coatings, follow drill bit manufacturer's recommendations.

## .4 hp Vacuum Drills

## For Connection to Central Vacuum System



FOR STANDARD DRILL BITS

AND ACCESSORIES
NOT INCLUDED

## **Unique Vacuum Shroud Captures Chips & Debris**

 NEW .4 hp (298 W) Vacuum Drills include collapsible Vacuum Shroud, which compresses around drill bit to effectively capture chips and debris.

· Pistol Grip design enhances operator comfort.

· High torque air motor; insulated tool grip.

• Conductive hoses and cuffs shield operator from electrostatic discharge (ESD).

• Each model includes 1/4" Dynachuck and key.

### **Pistol Grip Models**





Model

52906

Shroud compresses around drill bit!

**Collapsible Vacuum** 


#### **Angle Head Model**

1-1/4" Dia.

Vacuum Port

### **Model 49135**

- Accepts 1/4"-28 Threaded Drill Bits, sold separately.
- Low-profile head allows access to restricted or hardto-reach applications.
- Extended "neck" provides additional reach.
- Collapsible shroud surrounds drill bit for efficient capture of particulate.
- · For connection to central vacuum system.



Model Number	Motor hp (W)	Motor RPM	Chuck Size	Sound Level	Maximum Air Flow SCFM (L/Min)	Air Pressure PSIG (Bar)	Spindle Thread	Weight Pound (kg)	Length Inch (mm)	Height Inch (mm)
52903	.4 (298)	500	1/4"	76 dB(A)	23 (651)	90 (6.2)	3/8"-24 Male	3.7 (1.7)	10-1/2 (268)	11-3/4 (300)
52904	.4 (298)	1,000	1/4"	80 dB(A)	25 (708)	90 (6.2)	3/8"-24 Male	3.7 (1.7)	10-1/2 (268)	11-3/4 (300)
52905	.4 (298)	2,400	1/4"	77 dB(A)	22 (623)	90 (6.2)	3/8"-24 Male	3.1 (1.4)	10-1/2 (268)	11-3/4 (300)
52906	.4 (298)	3,600	1/4"	80 dB(A)	23 (651)	90 (6.2)	3/8"-24 Male	3.1 (1.4)	10-1/2 (268)	11-3/4 (300)
52907	.4 (298)	5,500	1/4"	81 dB(A)	25 (708)	90 (6.2)	3/8"-24 Male	3.1 (1.4)	10-1/2 (268)	11-3/4 (300)
49135	.4 (298)	3,200	1/4"	77 dB(A)	21 (595)	90 (6.2)	1/4"-28 Female	2.0 (.9)	11-3/4 (276)	3-1/2 (90)

Tune-Up Kit: No. 96067; 49135 - No. 96541 (page 267)

## .7 hp Vacuum Drills

## **For Connection to Central Vacuum System**



DYNAJET PAGE 224

AIR LINES PAGE 225

FOR STANDARD DRILL BITS AND ACCESSORIES NOT INCLUDED

## **Unique Vacuum Shroud Captures Chips & Debris**

- NEW .7 hp (522 W) Vacuum Drills include collapsible Vacuum Shroud, which compresses around drill bit to effectively capture chips and debris.
- · Pistol Grip design includes slow-speed startup trigger.
- · High torque air motor; comfortable insulated tool grip.
- Conductive hoses and cuffs shield operator from electrostatic discharge (ESD).

### **Pistol Grip Models**

#### Model 53105

950 RPM, 3/8" Keyless Drill Chuck

#### Model 53106


950 RPM, 1/2" Keyed Drill Chuck

#### **Model 53103**

3,400 RPM, 3/8" Keyless Drill Chuck

#### Model 53104

4,500 RPM, 3/8" Keyless Drill Chuck









Model Number	Motor hp (W)	Motor RPM	Air Inlet Thread	Sound Level	Maximum Air Flow SCFM (L/Min)	Spindle Thread	Hose I.D. Size Inch (mm)	Weight Pound (kg)	Length Inch (mm)	Height Inch (mm)
53103	.7 (522)	3,400	1/4" NPT	84 dB(A)	40 (1,130)	1/2"-20 Male	3/8 (10)	4 (1.8)	10-3/8 (264)	5-7/8 (149)
53104	.7 (522)	4,500	1/4" NPT	84 dB(A)	40 (1,130)	1/2"-20 Male	3/8 (10)	4 (1.8)	10-3/8 (264)	5-7/8 (149)
53105	.7 (522)	950	1/4" NPT	85 dB(A)	40 (1,130)	1/2"-20 Male	3/8 (10)	4.4 (2.0)	12-1/4 (310)	5-7/8 (149)
53106	.7 (522)	950	1/4" NPT	85 dB(A)	40 (1,130)	1/2"-20 Male	3/8 (10)	4.4 (2.0)	12-1/4 (310)	5-7/8 (149)

## DynaPen Series

## **Air-Powered Reciprocating Tool**



FOR FILES, SCRIBE POINTS

AND CHISELS SEE PAGES 292-293

For Engraving, Precision Removal & Deburring

DynaPen accepts multiple accessories for engraving, precision removal and deburring. Combining rapid action with short stroke length, DynaPen is used on plastics, composites, steel, aluminum and more. An essential tool for industries such as aerospace, mold-making, firearms, machine and model shops, plus computer and cell phone manufacturing!

## **Model 10843** *1/8" Collet Insert (51659)* **Model 10832** *3 mm Collet Insert (51673)*

- Lightweight pneumatic tool operates at 14,000 strokes per minute, providing fast, efficient material removal.
- Short stroke length of .007" (.018 mm) minimizes risk of gouging delicate surfaces.
- 1/8" and 3 mm Collet Inserts accept Scribe Points, Files and Chisels. Optional Collet Inserts of 1/16" (51780) and 3/32" (51674) also available.
- In-line filter prevents debris from entering tool through air line, ensuring longer tool life.
- "Easy Grip" rubber sleeve ensures comfortable and secure tool handling.
- Air line swivels 360° for greater maneuverability, especially on contoured parts.
- 95731 Wrench (included) allows quick one-step change of all accessories.



Model Number	Motor SPM	Stroke Length Inch (mm)	Maximum Air Flow SCFM (L/Min)	Sound Level	Air Pressure PSIG (Bar)	Collet Size	Weight Pound (kg)	Length Inch (mm)	Diameter Inch (mm)	Hose Length Inch (mm)
10843	14,000	.007 (.018)	4 (113)	79 dB(A)	90 (6.2)	1/8"	.57 (0.26)	4.25 (108)	.9 (23)	56 (142)
10832	14,000	.007 (.018)	4 (113)	79 dB(A)	90 (6.2)	3 mm	.57 (0.26)	4.25 (108)	.9 (23)	56 (142)





### **Double Cut Swiss Pattern Files** (sold separately)

Straight Files; 3-1/2"-4" Lengths; 1/8" Dia. Tang

File/Cut	Rectangular	Square	Three Square	Half Round	Crochet	Round
Straight File "00" (Very Coarse)	90900	90910	90920	90930	90940	90950

Curved Files; 3-1/2" - 4" Lengths; 1/8" Dia. Tang

File/Cut	Rectangular	Square	Three Square	Half Round	Crochet	Round
Curved File "0" (Coarse)	90901	90911	90921	90931	90941	90951

## **DynaPen Series**

## **Air-Powered Reciprocating Tool**

DYNAJET
PAGE 224

COUPLER/PLUG
PAGE 228

FOR FILES, SCRIBE POINTS

**AND CHISELS** 

For Engraving, Precision Removal & Deburring

## DynaPen Filer Kit

### **Includes Assortment of Popular Files!**

- DynaPen with File is ideal for intricate deburring and finishing on delicate parts.
- Accepts Reciprocating Files 3-1/2" (89 mm) long, in various shapes. Three files included in Kit.

#### 10844 Kit

- 10832 DynaPen with 51673 Collet Insert (3 mm)
- 51659 Collet Insert (1/8")
- Double Cut Swiss Pattern Files: 90900 Rectangular, 90901 Curved, 90930 Half-Round
- 95731 Wrench







## **DynaPen Scribe Kit**

### Includes Scribe Point for Engraving!

- DynaPen with Scribe Point easily engraves metal, wood, stone, glass and composites.
- Ideal for use in aerospace accounts and maintenance departments, where parts are engraved for identification and tracking.
- Scribe Point made of high-carbon steel, heat-treated and tempered to hardness of 62 Rockwell.

### 10846 Kit

- 10843 DynaPen with 51659 Collet Insert (1/8")
- 90990 Scribe Point (1/8") High-Carbon Steel
- 95731 Wrench

#### 10847 Kit

- 10832 DynaPen with 51673 Collet Insert (3 mm)
- 90991 Scribe Point (3 mm) High-Carbon Steel
- 95731 Wrench

See Page 140 for DynaPen Kit with ALL Accessories!





## **DynaPen Series**

## **Air-Powered Reciprocating Tool**

DYNAJET
PAGE 224

COUPLER/PLUG
PAGE 228

For Engraving, Precision Removal & Deburring

FOR FILES, SCRIBE POINTS
AND CHISELS
SEE PAGES 292-293

## **DynaPen Chisel Kit**

Includes Narrow and Wide Chisels!

- DynaPen with Chisel is effective for removing parting lines on metal and plastic.
- An important tool for dental mold-makers, jewelers, artists and archeology shops.

#### 10848 Kit

- 10843 DynaPen with 51659 Collet Insert (1/8")
- 90992 Chisel (1/8") with 1/8" wide tip
- 90994 Chisel (1/8") with 1/4" wide tip
- 90990 Scribe Point (1/8") High-Carbon Steel
- 95731 Wrench

#### 10849 Kit

- 10832 DynaPen with 51673 Collet Insert (3 mm)
- 90993 Chisel (3 mm) with 3 mm wide tip
- 90995 Chisel (3 mm) with 6 mm wide tip
- 90991 Scribe Point (3 mm) High-Carbon Steel
- 95731 Wrench







## DynaPen Kit

Includes Files, Scribe Point and Chisels. The Ultimate in Versatility!

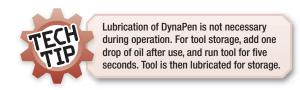
#### 10850 Kit

- 10843 DynaPen with 51659 Collet Insert (1/8")
- Double Cut Swiss Pattern Files: 90900 Rectangular, 90901 Curved, 90930 Half-Round
- 90990 Scribe Point (1/8") High Carbon Steel
- 90992 Chisel (1/8") with 1/8" wide tip
- 90994 Chisel (1/8") with 1/4" wide tip
- 95731 Wrench

#### 10851 Kit

- 10832 DynaPen with 51673 Collet Insert (3 mm)
- Double Cut Swiss Pattern Files: 90900 Rectangular, 90901 Curved, 90930 Half-Round
- 90991 Scribe Point (3 mm) High Carbon Steel
- 90993 Chisel (3 mm) with 3 mm wide tip
- 90995 Chisel (3 mm) with 6 mm wide tip
- 95731 Wrench





## **Stockade Filer**

## **Air-Powered Reciprocating Filer**



DYNASWIVEL® PAGE 223

AIR LINES
PAGE 225

## Ideal for Countless Filing Applications

### Straight Line, .4 hp, Rear Exhaust

- Each model has 1/4" round file holder opening for accepting optional files with 1/4" diameter tang (see below).
- Tool includes safety-lock lever and extended rear exhaust muffler.
- · Also includes built-in air flow regulator.

## Model 12200 *2,400 Strokes/Minute*Model 12201 *2,400 Strokes/Minute*

 Comes with 12197 File Adapter, for mounting Dynabrade files 6" in length.

12197



Model

12200

FOR FILES 1/4" (6 mm) diameter tang BELOW

> File Sold Separately



(approx. 1/4" x 1/2")

#### Stockade Filer Kit

#### **Model 12202**

 Kit includes 12201 Stockade Filer (with 12197 File Adapter), three files (90980, 90982, 90984) and 90977 Grit-File Abrasive Kit (see below).





Model Number	Motor hp (W)	Sound Level	Maximum Air Flow SCFM (L/Min)	Stroke Inch (mm)	Strokes per Minute	Hose I.D. Size Inch (mm)	Air Inlet Thread	Weight Pound (kg)	Length Inch (mm)	Height Inch (mm)
12200	.4 (298)	86 dB(A)	21 (595)	13/32 (10)	2,400	3/8 (10)	1/4" NPT	2.4 (1.1)	10 (254)	1-1/2 (38)
12201	.4 (298)	86 dB(A)	21 (595)	13/32 (10)	2,400	3/8 (10)	1/4" NPT	2.4 (1.1)	10 (254)	1-1/2 (38)

Tune-Up Kit: No. 96261 (page 267) • Additional Specifications: Air Pressure 90 PSIG (6.2 Bar)

#### Dynabrade Files (6" Length) • Sold Separately

Part Number	Name	Shape	Tang	Cut
90980	Rectangular		Ø 1/4" (Ø 6 mm)	Swiss Double Cut "00" (Very Coarse)
90981	Half Round		7/16" x 3/32" (11 mm x 2.5 mm)	Swiss Double Cut "00" (Very Coarse)
90982	Round		Ø 1/4" (Ø 6 mm)	Swiss Double Cut "00" (Very Coarse)
90983	Triangular		Ø 1/4" (Ø 6 mm)	Swiss Double Cut "00" (Very Coarse)
90984	Square		Ø 1/4" (Ø 6 mm)	Swiss Double Cut "00" (Very Coarse)
90985	Rectangular		Ø 1/4" (Ø 6 mm)	Swiss Double Cut "0" (Coarse)
90986	Half Round		7/16" x 3/32" (11 mm x 2.5 mm)	Swiss Double Cut "0" (Coarse)
90988	Triangular		Ø 1/4" (Ø 6 mm)	Swiss Double Cut "0" (Coarse)
90989	Square		Ø 1/4" (Ø 6 mm)	Swiss Double Cut "0" (Coarse)
90905	Rectangular		1/4" x 7/64" (6 mm x 2.8 mm)	Aluminum, Curved, 16 TPI



 $\emptyset$  = Diameter; TPI = Teeth Per Inch

## **Stockade Sander and Saw**

**DYNASWIVEL® PAGE 223** 

#### **AIR LINES PAGE 225**

## **Air-Powered Reciprocating Sander and Saw**

## Ideal for Countless Sanding and Sawing Applications

#### Stockade Sander

### Model 12204 2,400 Strokes/Minute

- Has 5" long x 1/2" wide spring-steel extender which accepts stick-on coated abrasive strips (sold separately).
- 80 and 180 grit abrasive strips are included.
- Three platen pads are included, which may be mounted to the extender as a backing for the abrasive strip.
- · Safety-lock lever and extended rear exhaust muffler included.



SEE BELOW



#### Stockade Saw

## Model 12205 2,400 Strokes/Minute

- Tool includes 12212 Saw Holder Adapter, 12183 Saw Guide, 90935 General Purpose Saw Blade.
- · Built-in air flow regulator.
- · Countless applications on wood, metal, composites, fiberglass and more.
- Safety-lock lever and extended rear exhaust muffler included.



#### Stockade Saw Kit

### Model 12206 2,400 Strokes/Minute

 12205 Stockade Saw (above) and 90933 Saw Blade Pack, which includes one of each blade shown at right (six total).

 12183 Saw Guard Assembly (must be used with saw blades).

 Saw Blades have a variety of uses on metal, fiberglass, wood and more.



12206 Kit

#### Dynabrade Saw Blades • Sold Separately

Part Number	Blade Type	Description	Shape
90934	Metal/Fiberglass Cutting	Silver • Long Life • Bi-Metal	
90935	Metal Cutting	White • Long Life • Bi-Metal	
90936	Metal Cutting	White • Long Life • Bi-Metal	
90937	Metal Cutting	White • Long Life • Bi-Metal	
90938	Metal Scroll Heavy Duty	White • Long Life • Bi-Metal	
90939	Wood Cutting/Stiff Back	White ● Bi-Metal	

#### Stockade Filer/Saw Kit

#### Model 12207 2,400 Strokes/Minute

- 12205 Stockade Saw (above).
- Three adapters: 12197 for Dynabrade 6" long files; 12211 for foundry file; 12212 for saw blades.
- 12183 Saw Guard Assembly (must be used with saw blades).
- Two 6" long files (90980 Pillar; 90983 Triangular).
- One 5-1/2" long foundry file (90905).
- Two saw blades (90934, 90935).



Model Number	Motor hp (W)	Sound Level	Maximum Air Flow SCFM (L/Min)	Stroke Inch (mm)	Strokes per Minute	Hose I.D. Size Inch (mm)	Air Inlet Thread	Weight Pound (kg)	Length Inch (mm)	Height Inch (mm)
12204	.4 (298)	86 dB(A)	21 (595)	13/32 (10)	2,400	1/4 (6)	1/4" NPT	2.4 (1.1)	10 (254)	1-1/2 (38)
12205	.4 (298)	86 dB(A)	21 (595)	13/32 (10)	2,400	3/8 (10)	1/4" NPT	2.4 (1.1)	10 (254)	1-1/2 (38)

**DYNAJET** 

PAGE 224
COUPLER/PLUG

## **Dynadie**® **III**

## **Air-Powered Reciprocating Filer**



**FOR TANGED FILES** 

1/8" (3 mm) and 1/4" (6 mm) dia. SEE BELOW

## Reciprocating Filer for Precise Filing and Finishing

Model 12250 Variable-Length Stroke

Accepts 1/4" dia. or 1/8" diameter tanged files.
 Files sold separately.

Replaces tedious hand filing. Easily enters narrow slots.

• Use on metal, wood, plastic, fiberglass, etc.

• Variable-length stroke from 0-1/4". Tool runs at 5,000 strokes per minute.

· Barrel indexes 360° for ideal comfort.

• Tool includes 94407 Flow-Control Dynaswivel® (not shown).





Model	Motor	Sound	Maximum Air Flow	Stroke	Strokes	Hose I.D. Size	Air Inlet	Weight	Length	Height
Number	hp (W)	Level	SCFM (L/Min)	Inch (mm)	per Minute	Inch (mm)	Thread	Pound (kg)	Inch (mm)	Inch (mm)
12250	.2 (142)	76 dB(A)	18 (509)	0 - 1/4 (6)	5,000	3/8 (10)	1/4" NPT	1.8 (.82)	6-5/8 (170)	

Tune-Up Kit: No. 96533 (page 267) • Additional Specifications: Air Pressure 90 PSIG (6.2 Bar)

## Straight Double Cut Swiss Pattern Files 6" Length; 1/4" Dia. Tang

Cut	Rectangular	Round	Three Square	Square
"00" (Very Coarse)	90980	90982	90983	90984
"0" (Coarse)	90985	-	90988	90989

## Straight & Curved Double Cut Swiss Pattern Files 3-1/2" - 4" Lengths; 1/8" Dia. Tang

File/Cut	Rectangular	Square	Three Square	Half Round	Crochet	Round
Straight File "00" (Very Coarse)	90900	90910	90920	90930	90940	90950
Curved File "0" (Coarse)	90901	90911	90921	90931	90941	90951

## Router

## **Air-Powered Routing Tool**

## Ideal for Countless Routing Applications

Model 51330 20,000 RPM, .7 hp, Front Exhaust

- Ideal for chamfers and roundover cuts on hardwoods, softwoods, solid surfaces or plastics. Great for laminate trimming, surface planing, beveling and cornering.
- Tool accepts optional high-speed steel router bits with 1/4" diameter shank capacity. Also accepts optional 1/8" collet insert, for mounting 1/8" diameter router bits.
- Lightweight, non-marring composite fixed base allows for 90° cuts. Base offers easy height adjustment.
- · Safety-lock lever is standard.
- · Front exhaust directs chips away from cutter.
- Spindle lock allows one-wrench cutter changing.
- Includes guide rails, ideal for use on glue seams.

#### Model 51331 Router Kit

• Includes 51330 Router with 93388 six-piece router bit set.



Model	Motor	Motor	Sound	Maximum Air Flow	Hose I.D. Size	Air Inlet	Spindle	Weight	Base Size	Height
Number	hp (W)	RPM	Level	SCFM (L/Min)	Inch (mm)	Thread	Thread	Pound (kg)	Inch (mm)	Inch (mm)
51330	.7 (522)	20,000	82 dB(A)	34 (963)	3/8 (10)	1/4" NPT	3/8"-24 Male	2.5 (1.1)	3-1/4 (83) x 3-1/2 (89)	


## **Vacuum Router**

## **For Connection to Central Vacuum System**

# DYNAJET PAGE 224 COUPLER/PLUG PAGE 228

## **Unique Vacuum Shroud Captures Contaminants**

- Vacuum Router is ideal for chamfers and roundover cuts on hardwoods, softwoods, solid surfaces and plastics. Great for laminate trimming, surface planing, beveling and cornering.
- Includes 1" vacuum port, for easy connection to external central vacuum system. Efficiently captures dust and debris as tool is run.
- Tool accepts optional high-speed router bits with 1/4" diameter shank capacity.
- Non-marring composite base.
- · Safety-lock throttle lever included.
- Also includes 94300 Composite Dynaswivel®, for enhanced tool maneuverability.



3-1/2" (89 mm) Base Model

Model 51332 .7 hp (522 W), 20,000 RPM



4" (102 mm) Base Model

Model 51333 .7 hp (522 W), 20,000 RPM



Model Number	Motor hp (W)	Motor RPM	Sound Level	Maximum Air Flow SCFM (L/Min)	Collet Size	Air Inlet Thread	Weight Pound (kg)	Length Inch (mm)	Height Inch (mm)
51332	.7 (522)	20,000	79 dB(A)	37 (1,048)	1/4"	1/4" NPT	2.6 (1.2)	11 (282)	3.5 (89)
51333	.7 (522)	20,000	79 dB(A)	37 (1,048)	1/4"	1/4" NPT	3.3 (1.5)	11 (282)	4 (102)

# Dynascaler

### **Air-Powered Descaling and Surface Preparation Tool**

### For Heavy-Duty Industrial, Marine, Construction Applications

- · All models use optional "bonded shot" flap assemblies.
- Ideal for weld preparation, plus removing rust, oxide, scale, old paint and tough coatings.

### **Hand-Held Models**

- Steel dowel pin (keepers) system allows easy flap loading and unloading.
- · Four-position top handle adjusts for operator comfort.

### Model 30304 Straight Line

- For 2" wide work on inside of pipe.
- Six-slot hub (2-1/4" wide) accepts optional "bonded shot" flap assemblies. Adjustable for exact positioning of flap assemblies to surface.

# Model 30336 Straight Line Model 30337 Right Angle

- Each model is for 2" wide work on flat surfaces.
- Ideal for removal of floor paint/coatings and for scarifying concrete.
- Vacuum port accepts 1-1/2" diameter cuff.
- Model 30337 is USA Government National Stock Number 389501149337.





### **Over-Under Model**


### Model 30200 1" Wide Top and Bottom

- . Mechanically fractures scale and coatings, with negligible removal of base metal.
- "Over-under" simultaneous removal of scale, from top and bottom of girder webplates prior to welding.
- Top and bottom unit each use optional 1" wide "bonded shot" flap assemblies. Top unit easily detaches to permit portable "touch up" descaling.

	//
Floor Models	//
Model 30303 2" Wide	//
Model 31600 3" Wide	
<ul> <li>Each model has 20-slot hub for optional "bonded shot" flap assemblies.</li> </ul>	
Adjustable edge guide assures straight-line descaling. (Not recommended for use without edge guide.)	Model 30303
	11
pase metal.	
jirder	Flap Assembly

Sold Separately

Model Number	Motor hp (W)	RPM Free Speed	RPM Under Load	Sound Level	Maximum Air Flow SCFM (L/Min)	Hose I.D. Size Inch (mm)	Spindle Thread	Weight Pound (kg)	Length Inch (mm)	Height Inch (mm)
30303	1.7 (1,268)	3,000	1,650	94 dB(A)	78 (2,209)	1/2 (13)	_	44.2 (20)	8-3/4 (222)	11 (279)
31600	4.0 (2,983)	3,000	1,650	94 dB(A)	127 (3,597)	1/2 (13)	_	54 (24.5)	8-3/4 (222)	11 (279)
30200	.7 (522)	3,400	2,100	94 dB(A)	38 (1,076)	1/2 (13)	_	33.2 (15)	14 (355)	10-3/4 (273)
30304	.7 (522)	3,400	2,400	92 dB(A)	38 (1,076)	1/2 (13)	1/2"-20 Male	6.2 (2.8)	11-3/4 (298)	8-1/4 (210)
30336	.7 (522)	3,400	2,400	92 dB(A)	38 (1,076)	1/2 (13)	1/2"-20 Male	6.5 (2.9)	11-3/4 (298)	8-1/4 (210)
30337	.7 (522)	3,100	1,950	94 dB(A)	38 (1,076)	1/2 (13)	1/2"-20 Male	6.5 (2.9)	11-3/4 (298)	8-1/4 (210)



# RANDOM ORBITAL SANDERS

Dynorbital® Supreme	148
Wet Dynorbital® Supreme	150
Dynorbital® Silver Supreme	152
Dynorbital-Spirit®	154
HiVac Dynorbital-Spirit®	156
"Swirl-Free Checklist"	157
Two-Hand Dynorbital®	157
11" Dia Two-Hand Dynorhital®	150

11" Dia. Electric Two-Hand	
Dynorbital®	159
Palm-Style Mini-Dynorbital®	160
7° Offset Mini-Dynorbital®	.161
Angle-Head Mini-Dynorbital®	162
Right Angle Mini-Dynorbital®	163
Systems & Solutions	164



# RANDOM ORBITAL SANDER SERIES



### DYNORBITAL® SUPREME

The Supreme Standard for Random Orbital Quality!

### DYNORBITAL® SILVER SUPREME

Supreme Power with Lightweight Comfort!

### DYNORBITAL-SPIRIT®

Medium-Duty Sander with "D3" Advantages

### A UNIVERSE OF APPLICATIONS!

Furniture Fixtures and Moldings • Solid Surface Counter Tops
Custom Kitchen Cabinets • Custom Woodwork • Laminated Products
Metal Finishing • Carbon Fiber • Fiberglass Mold Repair on Bath Tubs
Bronze Sculptures • Unfinished Wood Products • P.O.P. Displays
Custom Guitars • Architectural Millwork • Finish Sand • Antique Restoration
Case Work • Finish Door and Window Frames • Auto Body Work
Sheet Metal Surface Prep • Office Furniture • Hydraulic Tanks and Top Plates
Aircraft Panels • Outdoor Signs • Upholstered Furniture • White Sanding
Tables and Chairs • Utility Trucks • Medical Equipment • Computer Frames
Food Industry Conveyors • Veneer Zinc Castings • Window Shutters
Refinish Aircraft Windows • Raised Panel Doors • Painted Parts
Billiard Tables • Auto Bumper • Fabricated Metal Parts



Aluminum Furniture • Home Appliances

Decorative Accessories • Satellite Antennas

Sand Primer • Surface Prep • MDF Components

Finish Custom Injection Moldings and Much More!

Edge Sanding • Polish Steel Caps • Fiberglass Boats



# **Dynorbital<sup>®</sup> Supreme**

### **Air-Powered Random Orbital Sander**



SANDING PADS PAGE 230

BALL-SWIVEL PLUG PAGE 223 AIR LINES
PAGE 225

ACCESSORIES
PAGE 222

FOR ABRASIVE DISCS

3-1/2" (89 mm), 5" (127 mm) and 6" (152 mm) dia.

SEE PAGE 275

### Setting the Standard for Random Orbital Supremacy!

- The cornerstone of the "D3" Series, Dynorbital® Supreme sports a distinctive look, signifying many innovations and improvements!
- "D3" advancements include refined ergonomic design, increased vacuum capabilities, aggressive 3/8" (10 mm) orbit and more.
- . When operating on work surface, tool maintains highest RPM in the industry!



(Orange Lever)

3/8" (10 mm) Dia. Orbit

Dia. Orbit
For Aggressive Sanding

For General Sanding (Silver Lever)

3/16"

(5 mm)

Dia. Orbit



3/32" (2.5 mm) Dia. Orbit

For Ultra-Fine Sanding (Black Lever)



- Includes low profile, premium urethane weight-mated sanding pad.
- Optional vacuum conversion kits are available to easily convert non-vacuum tool to self-generated vacuum tool or central vacuum tool (see page 218).

Pad Diameter Inch (mm)	3/8" (10 mm) Orbit Models	3/16" (5 mm) Orbit Models	3/32" (2.5 mm) Orbit Models		
3-1/2 (89)	56870	56800	56840		
5 (127)	56880	56815*	56850		
6 (152)	56890	56826**	56859		

Tune-Up Kit: No. 96024 (page 267)

\*USA Government National Stock Number 5130013993588



### Self-Generated Vacuum

- Includes low profile, premium urethane weight-mated sanding pad.
- Ready for connection to optional portable self-contained dust collection system (see page 219).

Pad Diameter Inch (mm)	3/8" (10 mm) Orbit Models	3/16" (5 mm) Orbit Models	3/32" (2.5 mm) Orbit Models		
3-1/2 (89)	56873	56803	56843		
5 (127)	56883	56818*	56853		
6 (152)	56893	56829**	56862		

Tune-Up Kit: No. 96024 (page 267)

\*USA Government National Stock Number 5130012462258



### Central Vacuum

- Includes low profile, premium urethane weight-mated sanding pad.
- Has 1" (25 mm) dia. vacuum port for easy connection to external vacuum system.

Pad Diameter Inch (mm)	3/8" (10 mm) Orbit Models	3/16" (5 mm) Orbit Models	3/32" (2.5 mm) Orbit Models		
3-1/2 (89)	56874	56804	56844		
5 (127)	56884	56819	56854		
6 (152)	56894	56830*	56863		

Tune-Up Kit: No. 96024 (page 267)

\*USA Government National Stock Number 5130014125177



<sup>\*\*</sup>USA Government National Stock Number 5130014066450

<sup>\*\*</sup>USA Government National Stock Number 5130014677026

# **Dynorbital<sup>®</sup> Supreme**

### **Air-Powered Random Orbital Sander**



SANDING PADS PAGE 230

BALL-SWIVEL PLUG PAGE 223 AIR LINES
PAGE 225

ACCESSORIES
PAGE 222

FOR ABRASIVE DISCS 3-1/2" (89 mm), 5" (127 mm) and 6" (152 mm) dia. SEE PAGE 275

### Setting the Standard for Random Orbital Supremacy!

### Refined Ergonomic Tool Grip

Allows more comfortable grip and feel, reducing operator fatigue and increasing efficiency.

### **Auto-Recess Throttle Lever**

Lever recesses into housing grip when depressed, eliminating pressure-point on operator's palm. Lever is color-coded to identify tool orbit (see page 148).

### **Comfort Platform**

U.S. Patent No. D610,428
Provides additional hand and wrist support, enhancing operator comfort.

Also offers

## Perfectly Balanced Sanding Pad

Ask for the ORANGE!

Perfectly-balanced, weight-mated sanding pad with exclusive single-piece hub design.

Dynabrade premium urethane pads offer smoother operating performance and minimal vibration.

**THREE Diameters:** 

3-1/2" (89 mm) – 80 grams 5" (127 mm) – 100 grams 6" (152 mm) – 130 grams ONE-HAND
Speed Control
New Speed Control dial
allows "thumb control"
regulating of tool speed.

### **Low-Vibration Design**

Tool grip fully covers tool housing, minimizing vibration transfer to operator.

### **Enhanced Vacuum Capabilities**

Vacuum port diameter is increased by **110%**, – allowing maximum capture of dust and debris!



Shroud included with all Dynorbital® Supreme, Dynorbital® Silver Supreme, and Dynorbital-Spirit® vacuum models.

### Dynorbital® Supreme Models

Model Number	Vacuum Style	Tool Dia. Inch (mm)	Dia. Orbit Inch (mm)	Sound Level	Weight Pound (kg)	Length Inch (mm)
56800	Non-Vac	3-1/2 (89)	3/16 (5)	77 dB(A)	2.1 (1)	6 (152)
56815	Non-Vac	5 (127)	3/16 (5)	80 dB(A)	2.1 (1)	6-1/2 (165)
56826	Non-Vac	6 (152)	3/16 (5)	78 dB(A)	2.2 (1)	7 (178)
56840	Non-Vac	3-1/2 (89)	3/32 (2.5)	76 dB(A)	2.1 (1)	6 (152)
56850	Non-Vac	5 (127)	3/32 (2.5)	77 dB(A)	2.1 (1)	6-1/2 (165)
56859	Non-Vac	6 (152)	3/32 (2.5)	76 dB(A)	2.2 (1)	7 (178)
56870	Non-Vac	3-1/2 (89)	3/8 (10)	80 dB(A)	2.2 (1)	6 (152)
56880	Non-Vac	5 (127)	3/8 (10)	78 dB(A)	2.3 (1)	6-1/2 (165)
56890	Non-Vac	6 (152)	3/8 (10)	80 dB(A)	2.4 (1)	7 (178)
56803	Self-Gen	3-1/2 (89)	3/16 (5)	84 dB(A)	2.1 (1)	8-1/4 (210)
56818	Self-Gen	5 (127)	3/16 (5)	82 dB(A)	2.1 (1)	8-1/2 (216)
56829	Self-Gen	6 (152)	3/16 (5)	85 dB(A)	2.3 (1)	9 (229)
56843	Self-Gen	3-1/2 (89)	3/32 (2.5)	81 dB(A)	2.1 (1)	8-1/4 (210)
56853	Self-Gen	5 (127)	3/32 (2.5)	83 dB(A)	2.1 (1)	8-1/2 (216)

Model Number	Vacuum Style	Tool Dia. Inch (mm)	Dia. Orbit Inch (mm)	Sound Level	Weight Pound (kg)	Length Inch (mm)
56862	Self-Gen	6 (152)	3/32 (2.5)	84 dB(A)	2.3 (1)	9 (229)
56873	Self-Gen	3-1/2 (89)	3/8 (10)	84 dB(A)	2.3 (1)	8-1/4 (210)
56883	Self-Gen	5 (127)	3/8 (10)	85 dB(A)	2.3 (1)	8-1/2 (216)
56893	Self-Gen	6 (152)	3/8 (10)	85 dB(A)	2.5 (1.1)	9 (229)
56804	Central	3-1/2 (89)	3/16 (5)	79 dB(A)	2.1 (1)	7 (178)
56819	Central	5 (127)	3/16 (5)	80 dB(A)	2.2 (1)	7-1/4 (184)
56830	Central	6 (152)	3/16 (5)	81 dB(A)	2.3 (1)	7-3/4 (197)
56844	Central	3-1/2 (89)	3/32 (2.5)	79 dB(A)	2.1 (1)	7 (178)
56854	Central	5 (127)	3/32 (2.5)	80 dB(A)	2.2 (1)	7-1/4 (184)
56863	Central	6 (152)	3/32 (2.5)	79 dB(A)	2.3 (1)	7-3/4 (197)
56874	Central	3-1/2 (89)	3/8 (10)	80 dB(A)	2.3 (1)	7 (178)
56884	Central	5 (127)	3/8 (10)	81 dB(A)	2.3 (1)	7-1/4 (184)
56894	Central	6 (152)	3/8 (10)	84 dB(A)	2.4 (1)	7-3/4 (197)

Additional Specifications: Motor .28 hp (209 W) • Motor 12,000 RPM • Pad Thread 5/16"-24 Male • Air Inlet Thread 1/4" NPT

Hose I.D. Size 1/4" (6 mm) • Air Flow Rate 18 SCFM/510 L/Min • Height 3-1/2" (89 mm) • Air Pressure 90 PSIG (6.2 Bar)

Sound Level is the pressure measurement according to the method outlined in ISO regulation ISO-15744

# Wet Dynorbital® Supreme

### **Air-Powered Random Orbital Sander**

# ADD-ONS

SANDING PADS PAGE 231

ACCESSORIES PAGE 222

FOR ABRASIVE DISCS 3-1/2" (89 mm), 5" (127 mm) and 6" (152 mm) dia. SEE PAGE 275

### For Polishing and Finishing Flats and Sides

- · Achieves the ultimate in swirl-free finishes.
- Wet sanding reduces airborne dust, improving air quality of workplace.
- Overskirt shroud is standard on all models, to control water splash.
- Accepts diamond abrasive discs as well as microfinishing film and conventional wet discs.
- Includes non-vacuum hook-face sanding pad (short nap), 3/8" thick.

### **Basic Models**

 For those not requiring "through-the-tool" water feed (who prefer to use a hose or spray bottle).



**3/16" (5 mm) Dia. Random Orbit** For Swirl-Free Finishes

### Model 57572 5" Diameter, 3/16" Orbit

Includes 54325 Hook-Face Pad.

### Model 57574 6" Diameter, 3/16" Orbit



### Model 57582 5" Diameter, 3/32" Orbit

• Includes 54325 Hook-Face Pad.

### Model 57584 6" Diameter, 3/32" Orbit

• Includes 54327 Hook-Face Pad.



After using wet tool, wipe tool down with a clean, dry rag and let dry. Then store tool with sanding pad face down.



Model Number	Motor hp (W)	Motor RPM	Pad Dia. Inch (mm)	Sound Level	Maximum Air Flow SCFM (L/Min)	Hose I.D. Size Inch (mm)	Air Inlet Thread	Tool Thread	Weight Pound (kg)	Length Inch (mm)	Height Inch (mm)
57572	.24 (179)	10,000	5 (127)	78 dB(A)	16 (453)	1/4 (6)	1/4" NPT	5/16"-24 Female	2.1 (1.0)	6-1/2 (165)	3-5/8 (92)
57574	.24 (179)	10,000	6 (152)	76 dB(A)	16 (453)	1/4 (6)	1/4" NPT	5/16"-24 Female	2.2 (1.0)	7 (178)	3-1/2 (89)
57582	.24 (179)	10,000	5 (127)	76 dB(A)	16 (453)	1/4 (6)	1/4" NPT	5/16"-24 Female	2.1 (1.0)	6-1/2 (165)	3-5/8 (92)
57584	.24 (179)	10,000	6 (152)	78 dB(A)	16 (453)	1/4 (6)	1/4" NPT	5/16"-24 Female	2.2 (1.0)	7 (178)	3-1/2 (89)

Tune-Up Kit: No. 96018 (page 267) • Additional Specifications: Air Pressure 90 PSIG (6.2 Bar)



# Wet Dynorbital<sup>®</sup> Supreme

### **Air-Powered Random Orbital Sander**



SANDING PADS PAGE 231

ACCESSORIES PAGE 222

**FOR ABRASIVE DISCS** 

### For Polishing and Finishing Flats and Sides

### **Deluxe Models**

- Include 1/4" diameter x 11' long water line and 1/4" diameter x 10' long air line, both contained in 3/4" diameter overhose.
- Include adjustable "water feed" valves at two locations: one near the water source connection and another at the tool. This allows one valve to be pre-set to your desired flow rate, while the other is utilized as an on/off valve.



**3/16" (5 mm) Dia. Random Orbit** For Swirl-Free Finishes

Model 57571 3-1/2" Diameter, 3/16" Orbit

Includes 54311 Hook-Face Pad.

Model 57573 5" Diameter, 3/16" Orbit

• Includes 54325 Hook-Face Pad.

Model 57575 6" Diameter, 3/16" Orbit

• Includes 54327 Hook-Face Pad.



3/32" (2.5 mm) Dia. Random Orbit For Ultra-Fine Finishes

Model 57583 5" Diameter, 3/32" Orbit

• Includes 54325 Hook-Face Pad.

**Model 57585** 6" Diameter, 3/32" Orbit

Includes 54327 Hook-Face Pad.







Wet Dynorbital® Supreme achieves swirl-free finish.

95955 Water Line (1/4" diameter, connects to tool's water flow adjustment valve)	Deluxe tools include preassembled hook-ups
95958 Overhose	95956 Custom Cuff (fits tool end)
95884 Clamp	
1/4" NPT male thread connec	ets to tool



Model Number	Motor hp (W)	Motor RPM	Pad Dia. Inch (mm)	Sound Level	Maximum Air Flow SCFM (L/Min)	Hose I.D. Size Inch (mm)	Air Inlet Thread	Tool Thread	Weight Pound (kg)	Length Inch (mm)	Height Inch (mm)
57571	.28 (209)	12,000	3-1/2 (89)	74 dB(A)	18 (510)	1/4 (6)	1/4" NPT	5/16"-24 Female	2.1 (1.0)	6 (152)	3-3/4 (95)
57573	.28 (209)	12,000	5 (127)	78 dB(A)	18 (510)	1/4 (6)	1/4" NPT	5/16"-24 Female	2.1 (1.0)	6-1/2 (165)	3-5/8 (92)
57575	.28 (209)	12,000	6 (152)	76 dB(A)	18 (510)	1/4 (6)	1/4" NPT	5/16"-24 Female	2.2 (1.0)	7 (178)	3-1/2 (89)
57583	.28 (209)	12,000	5 (127)	76 dB(A)	18 (510)	1/4 (6)	1/4" NPT	5/16"-24 Female	2.1 (1.0)	6-1/2 (165)	3-5/8 (92)
57585	.28 (209)	12,000	6 (152)	78 dB(A)	18 (510)	1/4 (6)	1/4" NPT	5/16"-24 Female	2.2 (1.0)	7 (178)	3-1/2 (89)

# Dynorbital<sup>®</sup> Silver Supreme

### **Air-Powered Random Orbital Sander**



**DROP-IN MOTORS PAGE 265** 

> **ACCESSORIES PAGE 222**

> > Model 69014

**FOR ABRASIVE DISCS** 

3" (76 mm), 3-1/2" (89 mm), (127 mm) and 6" (152 mm) dia.

SEE PAGE 275

### **Combines Supreme Power with Lightweight Comfort!**

- The newest tool in our "D3" Series is the ultimate combination of Supreme power and lightweight comfort!
- "D3" innovations include all-steel components, compact Ergo Grip, outstanding vacuum capabilities and more.
- Steel cylinder and end plates stay perfectly aligned, maximizing motor performance!



(10 mm) Dia. Orbit

(5 mm) Dia. Orbit For General Sanding

(Silver Lever)

3/16"

3/32" (2.5 mm)Dia. Orbit

For Ultra-Fine Sanding (Black Lever)



### Non-Vacuum

- Includes low profile, premium urethane weight-mated sanding pad.
- Optional vacuum conversion kits are available to easily convert non-vacuum tool to self-generated vacuum tool or central vacuum tool (see page 218).

Pad Diameter Inch (mm)	3/8" (10 mm) Orbit Models	3/16" (5 mm) Orbit Models	3/32" (2.5 mm) Orbit Models
3 (76)	69100	69150	69110
3-1/2 (89)	69000	69015	69030
5 (127)	69005	69020	69035
6 (152)	69010	69025	69040

Tune-Up Kit: No. 96620 (page 267)

# Model 69020 See page 230 for Dynabrade **High-Quality** Sanding Pads!

### Self-Generated Vacuum

- Includes low profile, premium urethane weight-mated sanding pad.
- · Ready for connection to optional portable self-contained dust collection system (see page 219).

Pad Diameter Inch (mm)	3/8" (10 mm) Orbit Models	3/16" (5 mm) Orbit Models	3/32" (2.5 mm) Orbit Models
3 (76)	69103	69108	69113
3-1/2 (89)	69003	69018	69033
5 (127)	69008	69023	69038
6 (152)	69013	69028	69043

Tune-Up Kit: No. 96620 (page 267)



### Central Vacuum

- · Includes low profile, premium urethane weight-mated sanding pad.
- Has 1" (25 mm) dia. vacuum port for easy connection to external vacuum system.

Pad Diameter Inch (mm)	3/8" (10 mm) Orbit Models	3/16" (5 mm) Orbit Models	3/32" (2.5 mm) Orbit Models		
3 (76)	69104	69109	69114		
3-1/2 (89)	69004	69019	69034		
5 (127)	69009	69024	69039		
6 (152)	69014	69029	69044		

Tune-Up Kit: No. 96620 (page 267)



# **Dynorbital<sup>®</sup> Silver Supreme**

# ADD-ONS

DROP-IN MOTORS PAGE 265

> ACCESSORIES PAGE 222

### **Air-Powered Random Orbital Sander**

Combines Supreme Power with Lightweight Comfort!

### **Auto-Recess Throttle Lever**

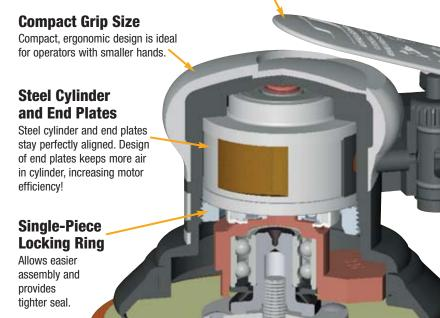
Lever recesses into housing grip when depressed, eliminating pressure-point on operator's palm. Lever is made from composite material to insulate against cold air. Lever is color-coded to identify tool orbit (see page 152).

FOR ABRASIVE DISCS 3" (76 mm), 3-1/2" (89 mm), 5" (127 mm) and 6" (152 mm) dia. SEE PAGE 275

### **Comfort Platform**

U.S. Patent No. D610,428

Provides additional hand and wrist support, enhancing operator comfort. Also offers protection against cold air exhaust.



ONE-HAND Speed Control

New Speed Control dial allows "thumb control" regulating of tool speed.

### **Perfectly Balanced Sanding Pad**

Ask for the ORANGE!

Perfectly balanced, weight-mated sanding pad with exclusive **single-piece hub design**. Dynabrade premium urethane pads offer smoother operating performance and minimal vibration.



SEE the Silver Supreme at Work!

### Dynorbital® Silver Supreme Models

Model Number	Vacuum Style	Tool Dia. Inch (mm)	Dia. Orbit Inch (mm)	Sound Level	Weight Pound (kg)	Length Inch (mm)
69000	Non-Vac	3-1/2 (89)	3/8 (10)	76 dB(A)	1.8 (.8)	6 (152)
69005	Non-Vac	5 (127)	3/8 (10)	80 dB(A)	1.9 (.9)	6-1/2 (165)
69010	Non-Vac	6 (152)	3/8 (10)	83 dB(A)	1.9 (.9)	7 (178)
69015	Non-Vac	3-1/2 (89)	3/16 (5)	77 dB(A)	1.7 (.8)	6 (152)
69020	Non-Vac	5 (127)	3/16 (5)	77 dB(A)	1.8 (.8)	6-1/2 (165)
69025	Non-Vac	6 (152)	3/16 (5)	77 dB(A)	1.8 (.8)	7 (178)
69030	Non-Vac	3-1/2 (89)	3/32 (2.5)	75 dB(A)	1.7 (.8)	6 (152)
69035	Non-Vac	5 (127)	3/32 (2.5)	78 dB(A)	1.7 (.8)	6-1/2 (165)
69040	Non-Vac	6 (152)	3/32 (2.5)	78 dB(A)	1.8 (.8)	7 (178)
69100	Non-Vac	3 (76)	3/8 (10)	80 dB(A)	1.8 (.8)	6 (152)
69105	Non-Vac	3 (76)	3/16 (5)	80 dB(A)	1.7 (.8)	6-1/2 (165)
69110	Non-Vac	3 (76)	3/32 (2.5)	80 dB(A)	1.7 (.8)	7 (178)
69003	Self-Gen	3-1/2 (89)	3/8 (10)	84 dB(A)	1.9 (.9)	8-1/2 (216)
69008	Self-Gen	5 (127)	3/8 (10)	80 dB(A)	2.0 (.9)	8-1/2 (216)
69013	Self-Gen	6 (152)	3/8 (10)	80 dB(A)	2.1 (.9)	9 (229)
69018	Self-Gen	3-1/2 (89)	3/16 (5)	79 dB(A)	1.8 (.8)	8-1/2 (216)
69023	Self-Gen	5 (127)	3/16 (5)	81 dB(A)	1.9 (.9)	8-1/2 (216)
69028	Self-Gen	6 (152)	3/16 (5)	84 dB(A)	2.0 (.9)	9 (229)

Model Number	Vacuum Style	Tool Dia. Inch (mm)	Dia. Orbit Inch (mm)	Sound Level	Weight Pound (kg)	Length Inch (mm)
69033	Self-Gen	3-1/2 (89)	3/32 (2.5)	84 dB(A)	1.8 (.8)	8-1/2 (216)
69038	Self-Gen	5 (127)	3/32 (2.5)	84 dB(A)	1.9 (.9)	8-1/2 (216)
69043	Self-Gen	6 (152)	3/32 (2.5)	81 dB(A)	2.0 (.9)	9 (229)
69103	Self-Gen	3 (76)	3/8 (10)	81 dB(A)	1.9 (.9)	8-1/2 (216)
69108	Self-Gen	3 (76)	3/16 (5)	79 dB(A)	1.8 (.8)	8-1/2 (216)
69113	Self-Gen	3 (76)	3/32 (2.5)	83 dB(A)	1.8 (.8)	9 (229)
69004	Central	3-1/2 (89)	3/8 (10)	79 dB(A)	1.9 (.9)	7 (178)
69009	Central	5 (127)	3/8 (10)	80 dB(A)	2.0 (.9)	7-1/4 (184)
69014	Central	6 (152)	3/8 (10)	84 dB(A)	1.9 (.9)	7-3/4 (197)
69019	Central	3-1/2 (89)	3/16 (5)	83 dB(A)	1.8 (.8)	7 (178)
69024	Central	5 (127)	3/16 (5)	79 dB(A)	1.9 (.9)	7-1/4 (184)
69029	Central	6 (152)	3/16 (5)	83 dB(A)	2.0 (.9)	7-3/4 (197)
69034	Central	3-1/2 (89)	3/32 (2.5)	82 dB(A)	1.8 (.8)	7 (178)
69039	Central	5 (127)	3/32 (2.5)	81 dB(A)	1.8 (.8)	7-1/4 (184)
69044	Central	6 (152)	3/32 (2.5)	82 dB(A)	2.0 (.9)	7-3/4 (197)
69104	Central	3 (76)	3/8 (10)	82 dB(A)	1.9 (.9)	7 (178)
69109	Central	3 (76)	3/16 (5)	80 dB(A)	1.8 (.8)	7-1/4 (184)
69114	Central	3 (76)	3/32 (2.5)	82 dB(A)	1.8 (.8)	7-3/4 (197)

Additional Specifications: Motor .26 hp (194 W) • Motor 12,000 RPM • Pad Thread 5/16"-24 Male • Air Inlet Thread 1/4" NPT

Hose I.D. Size 1/4" (6 mm) • Air Flow Rate 16 SCFM/450 L/Min • Height 3-1/2" (89 mm) • Air Pressure 90 PSIG (6.2 Bar)

Sound Level is the pressure measurement according to the method outlined in ISO regulation ISO-15744

# Dynorbital-Spirit®

### **Air-Powered Random Orbital Sander**



SANDING PADS PAGE 230

BALL-SWIVEL PLUG PAGE 223 DROP-IN MOTORS PAGE 265

ACCESSORIES PAGE 222

Model 59013

**FOR ABRASIVE DISCS** 

3" (76 mm), 3-1/2" (89 mm), (127 mm) and 6" (152 mm) dia.

SEE PAGE 275

### Lightweight Sander with "D3" Advantages!

- Dynabrade's lightest Random Orbital Sander is ideal for vertical and contoured applications, and for operators with smaller hands.
- "D3" improvements include distinctive look, ergonomic tool grip for added comfort, increased vacuum efficiency and new muffler design.
- For light-to-medium duty customers who demand the Dynabrade Difference!

3/16"

(5 mm)

Dia. Orbit



3/8" (10 mm) Dia. Orbit

Dia. Orbit
For Aggressive Sanding

(Orange Lever)

g For General Sanding (Silver Lever)



3/32" (2.5 mm) Dia. Orbit

For Ultra-Fine Sanding (Black Lever)

### Non-Vacuum

- Includes low profile, premium urethane weight-mated sanding pad.
- Optional vacuum conversion kits are available to easily convert non-vacuum tool to self-generated vacuum tool or central vacuum tool (see page 218).

Pad Diameter Inch (mm)	3/8" (10 mm) Orbit Models	3/16" (5 mm) Orbit Models	3/32" (2.5 mm) Orbit Models	
3 (76)	59100	59150	59110	
3-1/2 (89)	59000	59015	59030	
5 (127)	59005	59020	59035	
6 (152)	59010	59025*	59040	

Tune-Up Kit: No. 96510 (page 267)



### Self-Generated Vacuum

- Includes low profile, premium urethane weight-mated sanding pad.
- Ready for connection to optional portable self-contained dust collection system (see page 219).

Pad Diameter Inch (mm)	3/8" (10 mm) Orbit Models	3/16" (5 mm) Orbit Models	3/32" (2.5 mm) Orbit Models
3 (76)	59103	59108	59113
3-1/2 (89)	59003	59018	59033
5 (127)	59008	59023/58054*	59038
6 (152)	59013	59028	59043

Tune-Up Kit: No. 96510 (page 267)

\*Model 58054 includes 56320 Hook-Face Pad with 44 holes (see page 231).

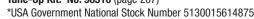


### Central Vacuum

- Includes low profile, premium urethane weight-mated sanding pad.
- Has 1" (25 mm) dia. vacuum port for easy connection to external vacuum system.

Pad Diameter Inch (mm)	3/8" (10 mm) Orbit Models	3/16" (5 mm) Orbit Models	3/32" (2.5 mm) Orbit Models
3 (76)	59104	59109	59114
3-1/2 (89)	59004	59019	59034
5 (127)	59009	59024	59039
6 (152)	59014	59029*	59044

Tune-Up Kit: No. 96510 (page 267)





<sup>\*</sup>USA Government National Stock Number 5130015162219

# Dynorbital-Spirit®

### Air-Powered Random Orbital Sander



SANDING PADS PAGE 230

BALL-SWIVEL PLUG PAGE 223 DROP-IN MOTORS PAGE 265

> ACCESSORIES PAGE 222

**FOR ABRASIVE DISCS** 

3" (76 mm), 3-1/2" (89 mm), 5" (127 mm) and 6" (152 mm) dia. SEE PAGE 275

Lightweight Sander with "D3" Advantages!

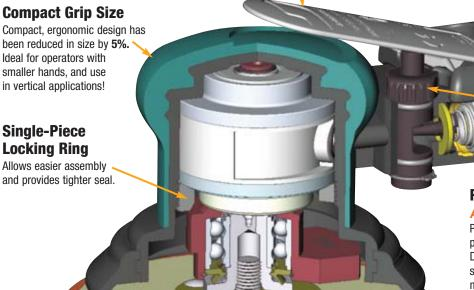
### **Auto-Recess Throttle Lever**

Lever recesses into housing grip when depressed, eliminating pressure-point on operator's palm. Lever is made from composite material to insulate against cold air. Lever is color-coded to identify tool orbit (see page 154).

**Comfort Platform** 

U.S. Patent No. D610,428

Provides additional hand and wrist support, enhancing operator comfort. Also offers protection against cold air exhaust.



ONE-HAND Speed Control

New Speed Control dial allows "thumb control" regulating of tool speed.

### **Perfectly Balanced Sanding Pad**

### Ask for the ORANGE!

Perfectly balanced, weight-mated sanding pad with exclusive **single-piece hub design**. Dynabrade premium urethane pads offer smoother operating performance and minimal vibration.

### FOUR Diameters:

3" (76 mm) - 75 grams

3-1/2" (89 mm) - 80 grams

5" (127 mm) - 100 grams

6" (152 mm) - 130 grams

### Dynorbital-Spirit® Models

Model Number	Vacuum Style	Tool Dia. Inch (mm)	Dia. Orbit Inch (mm)	Sound Level	Weight Pound (kg)	Length Inch (mm)
59000	Non-Vac	3-1/2 (89)	3/8 (10)	81 dB(A)	1.4 (.6)	6 (152)
59005	Non-Vac	5 (127)	3/8 (10)	81 dB(A)	1.5 (.7)	6-1/2 (165)
59010	Non-Vac	6 (152)	3/8 (10)	82 dB(A)	1.6 (.7)	7 (178)
59015	Non-Vac	3-1/2 (89)	3/16 (5)	80 dB(A)	1.4 (.6)	6 (152)
59020	Non-Vac	5 (127)	3/16 (5)	80 dB(A)	1.4 (.6)	6-1/2 (165)
59025	Non-Vac	6 (152)	3/16 (5)	81 dB(A)	1.5 (.7)	7 (178)
59030	Non-Vac	3-1/2 (89)	3/32 (2.5)	81 dB(A)	1.4 (.6)	6 (152)
59035	Non-Vac	5 (127)	3/32 (2.5)	81 dB(A)	1.4 (.6)	6-1/2 (165)
59040	Non-Vac	6 (152)	3/32 (2.5)	82 dB(A)	1.5 (.6)	7 (178)
59100	Non-Vac	3 (76)	3/8 (10)	79 dB(A)	1.4 (.6)	6 (152)
59105	Non-Vac	3 (76)	3/16 (5)	79 dB(A)	1.4 (.6)	6-1/2 (165)
59110	Non-Vac	3 (76)	3/32 (2.5)	81 dB(A)	1.3 (.6)	7 (178)
59003	Self-Gen	3-1/2 (89)	3/8 (10)	82 dB(A)	1.5 (.7)	8-1/2 (216)
59008	Self-Gen	5 (127)	3/8 (10)	82 dB(A)	1.6 (.7)	8-1/2 (216)
59013	Self-Gen	6 (152)	3/8 (10)	85 dB(A)	1.7 (.7)	9 (229)
59018	Self-Gen	3-1/2 (89)	3/16 (5)	85 dB(A)	1.4 (.6)	8-1/2 (216)
59023/58054	Self-Gen	5 (127)	3/16 (5)	82 dB(A)	1.5 (.7)	8-1/2 (216)
59028	Self-Gen	6 (152)	3/16 (5)	85 dB(A)	1.6 (.7)	9 (229)

Model Number	Vacuum Style	Tool Dia. Inch (mm)	Dia. Orbit Inch (mm)	Sound Level	Weight Pound (kg)	Length Inch (mm)
59033	Self-Gen	3-1/2 (89)	3/32 (2.5)	82 dB(A)	1.4 (.6)	8-1/2 (216)
59038	Self-Gen	5 (127)	3/32 (2.5)	81 dB(A)	1.5 (.6)	8-1/2 (216)
59043	Self-Gen	6 (152)	3/32 (2.5)	86 dB(A)	1.5 (.7)	9 (229)
59103	Self-Gen	3 (76)	3/8 (10)	84 dB(A)	1.5 (.7)	8-1/2 (216)
59108	Self-Gen	3 (76)	3/16 (5)	83 dB(A)	1.4 (.6)	8-1/2 (216)
59113	Self-Gen	3 (76)	3/32 (2.5)	85 dB(A)	1.4 (.6)	9 (229)
59004	Central	3-1/2 (89)	3/8 (10)	79 dB(A)	1.5 (.7)	7 (178)
59009	Central	5 (127)	3/8 (10)	83 dB(A)	1.5 (.7)	7-1/4 (184)
59014	Central	6 (152)	3/8 (10)	84 dB(A)	1.6 (.7)	7-3/4 (197)
59019	Central	3-1/2 (89)	3/16 (5)	83 dB(A)	1.4 (.6)	7 (178)
59024	Central	5 (127)	3/16 (5)	81 dB(A)	1.5 (.6)	7-1/4 (184)
59029	Central	6 (152)	3/16 (5)	83 dB(A)	1.6 (.7)	7-3/4 (197)
59034	Central	3-1/2 (89)	3/32 (2.5)	81 dB(A)	1.4 (.6)	7 (178)
59039	Central	5 (127)	3/32 (2.5)	83 dB(A)	1.4 (.6)	7-1/4 (184)
59044	Central	6 (152)	3/32 (2.5)	80 dB(A)	1.5 (.7)	7-3/4 (197)
59104	Central	3 (76)	3/8 (10)	79 dB(A)	1.5 (.6)	7 (178)
59109	Central	3 (76)	3/16 (5)	83 dB(A)	1.4 (.6)	7-1/4 (184)
59114	Central	3 (76)	3/32 (2.5)	84 dB(A)	1.4 (.6)	7-3/4 (197)

Additional Specifications: Motor .25 hp (186 W) • Motor 12,000 RPM • Pad Thread 5/16"-24 Male • Air Inlet Thread 1/4" NPT

Hose I.D. Size 1/4" (6 mm) • Air Flow Rate 14 SCFM/396 L/Min • Height 3-1/2" (89 mm) • Air Pressure 90 PSIG (6.2 Bar)

Sound Level is the pressure measurement according to the method outlined in ISO regulation ISO-15744

# **HiVac Dynorbital-Spirit®**

### Air-Powered 3" Diameter Random Orbital Sander



DROP-IN MOTORS PAGE 265

BALL-SWIVEL PLUG PAGE 223

FOR ABRASIVE DISCS

3" (76 mm) diameter SEE PAGE XXX

### Small Tool with Big Power & Vacuum Capability

 3" diameter HiVac Dynorbital-Spirit® efficiently vacuums through 6-hole sanding pad and unique shroud design.

 Sanding pad is weight-mated to tool, ensuring low vibration and smooth finishes.

- Tool weight of 1.3 pounds (0.6 kg) minimizes operator fatigue.
- Innovative design protects double row balancer bearing from sanding residue for longer tool life.

 Unique motor seal protects front motor bearing from contaminants while maintaining bearing lubrication.



**3/32"** (2.5 mm) Dia. Orbit

For Ultra-Fine Sanding



56142 Vacuum Pad (All HiVac Models)

### Self-Generated Vacuum

- Vacuums directly through the tool's exhaust, with 1" (25 mm) vacuum port connected to optional portable dust collection system.
- Includes 56142 Vacuum Sanding Pad (6 holes, medium density Hook-Face).
- Pad accepts 3" (76 mm) diameter Hook-Face or mesh-style abrasive discs (sold separately).

Model 59116 3/32" (2.5 mm) Orbit

Model 59115 with 3/16" (5 mm) orbit is also available.



### **Central Vacuum**

- 1" (25 mm) vacuum port connects to an external vacuum source, such as a portable vacuum or central vac system.
- Includes 56142 Vacuum Sanding Pad (6 holes, medium density Hook-Face).
- Pad accepts 3" (76 mm) diameter Hook-Face or mesh-style abrasive discs (sold separately).

### Model 59118 3/32" (2.5 mm) Orbit

Model 59117 with 3/16" (5 mm) orbit is also available.



Model Number	Orbit Dia. Inch (mm)	Motor hp (W)	Motor RPM	Sound Level	Maximum Air Flow SCFM (L/Min)	Spindle Thread	Hose I.D. Size Inch (mm)	Air Inlet Thread	Weight Pound (kg)	Length Inch (mm)	Height Inch (mm)
59115	3/16 (5)	.25 (186)	12,000	81 dB(A)	14 (396)	5/16"-24 Female	1/4 (8)	1/4" NPT	1.3 (0.6)	7-3/4 (197)	3-3/4 (95)
59116	3/32 (2.5)	.25 (186)	12,000	81 dB(A)	14 (396)	5/16"-24 Female	1/4 (8)	1/4" NPT	1.3 (0.6)	7-3/4 (197)	3-3/4 (95)
59117	3/16 (5)	.25 (186)	12,000	79 dB(A)	14 (396)	5/16"-24 Female	1/4 (8)	1/4" NPT	1.3 (0.6)	6-1/2 (166)	3-3/4 (95)
59118	3/32 (2.5)	.25 (186)	12,000	79 dB(A)	14 (396)	5/16"-24 Female	1/4 (8)	1/4" NPT	1.3 (0.6)	6-1/2 (166)	3-3/4 (95)

Tune-Up Kit: No. 96510 (page 267) • Additional Specifications: Air Pressure 90 PSIG (6.2 Bar)

# "Swirl-Free Checklist"

### **For Dynabrade Random Orbital Sanders**

### **Equipment Check:**

### **Random Orbital Sander**

- 90 PSIG (6.2 Bar) is the required operating air supply pressure. Check the air pressure at the sander while it is running. Note: Promote the use of Dynabrade maximum flow plugs and couplers to ensure proper airflow.
- Confirm that the tool is running at the rated "Free Speed" RPM. On an average a 10,000 RPM non-vacuum sander will run at 9,500 RPM; a 12,000 RPM non-vacuum sander will run at 11,500 RPM. A vacuum sander normally runs slightly slower.
- ☐ Inspect the balancer bearing (pad bearing). Remove the back-up pad and rotate the balancer bearing shaft while holding the counterbalance stationary. The balancer shaft should turn freely.

### **Back-Up Pad**

☐ Inspect the face of the sanding pad. The pad must be flat and smooth, without any defects. Check if they are using a Dynabrade back-up pad that is "weight-mated" to the sander. Using another pad can make the sander vibrate excessively and lead to an unacceptable finish.

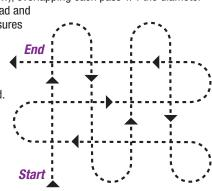
### **Sanding Techniques:**

- Always START the sander ON the surface, and STOP the sander OFF the surface.
- When sanding keep the sander, and pad FLAT on the surface. Important: Do not exert heavy downward force on the sander. Apply enough downward force to keep the back-up pad and abrasive flat on the surface allowing the back-up pad to orbit freely over the surface.

### Sanding Techniques (Continued)

Follow a set pattern when sanding. It is suggested to pass over the surface following a "North, South, East, West" pattern (see below), overlapping each pass 1/4 the diameter of the back-up pad and

abrasive. This insures that the previous scratches are removed and that a uniform finish is achieved. Two "patterns" per sanding step are recommended.



- ☐ Frequently inspect abrasive for tears, folds, or build-up.

  When changing abrasive to proceed to the next sanding step, first inspect the condition of the abrasive that is on the sander. If any defects are noticed in that abrasive, remove it and install another piece of the same grain and sand the work surface again before proceeding on to the next sanding step.
- Always clear away sanding dust and abrasive debris before progressing to the next sanding step with a finer "grit" abrasive.

# **Two-Hand Dynorbital®**

### **Air-Powered Random Orbital Sander**



SANDING PADS PAGE 230

ACCESSORIES PAGE 222

**FOR ABRASIVE DISCS** 

5" (127 mm) diameter

### For Comfortable, Controlled Two-Hand Operation

### **Model 57101** Low Profile Model

- Unique low profile two-hand model is weight-mated to 5" diameter sanding pad.
- 56106 Non-Vacuum, vinyl-face pad included.
- Also includes convenient 97166 Hanger.
- A versatile, lightweight two-hand random orbital sander.

Model 57101

3/16"
(5 mm)
Dia. Orbit

For General Sanding

Model	Motor	Motor	Orbit Dia.	Pad Dia.	Sound	Maximum Air Flow	Hose I.D. Size	Air Inlet	Weight	Length	Height
Number	hp (W)	RPM	Inch (mm)	Inch (mm)	Level	SCFM (L/Min)	Inch (mm)	Thread	Pound (kg)	Inch (mm)	Inch (mm)
57101	.2 (149)	12,000	3/16 (5)	5 (127)	76 d(B)A	28 (793)	3/8 (10)	1/4" NPT	2.1 (.98)	8-5/16 (211)	

# **Two-Hand Dynorbital®**

### **Air-Powered Random Orbital Sander**



SANDING PADS PAGE 230

BALL-SWIVEL PLUG PAGE 223

### Comfortable, Controlled Two-Hand Operation

- Long handle allows excellent comfort and control, especially when working on vertical sides of workpiece. Provides longer reach!
- · Includes low profile premium urethane weight-mated sanding pad.
- 5" and 6" models are 12,000 RPM. Pads have 5/16"-24 male thread.
- 8" models are 10,000 RPM. Pads mount with 5 screws.
- Choose from two diameter orbits:



**3/16"** (5 mm) Dia. Orbit



**3/8"** (10 mm) Dia. Orbit

For General Sanding For Aggressive Sanding

### Non-Vacuum

Pad Diameter Inch (mm)	3/16" (5 mm) Orbit Models	3/8" (10 mm) Orbit Models
5 (127)	58400	58415
6 (152)	58405	58418
8 (203)	58410	_

### Self-Generated Vacuum

- Self-generated vacuum models are ready for connection to optional portable dust collection system (50617 shown).
- Vacuum port accepts 1-1/4" diameter hose cuff for increased vacuum flow (no overskirt shroud is included).
- · Not recommended for use with external or central vacuum system.

Pad Diameter Inch (mm)	3/16" (5 mm) Orbit Models	3/8" (10 mm) Orbit Models
5 (127)	58401	58416
6 (152)	58406	58419
8 (203)	58411	_

# FOR ABRASIVE DISCS 5" (127 mm), 6" (152 mm) and 8" (203 mm) diameter SEE PAGE 275 Model 58416



### Central Vacuum

- · Ready for connection to external or central vacuum system.
- All models include combination lip seal/overskirt shroud, which offers enhanced vacuum capability and greater workpiece visibility.
- 6" diameter models include 1" outside diameter vacuum port.
- 8" diameter model includes 2" outside diameter vacuum port.

Pad Diameter Inch (mm)	3/16" (5 mm) Orbit Models	3/8" (10 mm) Orbit Models
6 (152)	58409	58420
8 (203)	58414	_



Model Number	Motor hp (W)	Motor RPM	Pad Dia. Inch (mm)	Sound Level	Maximum Air Flow SCFM (L/Min)	Hose I.D. Size Inch (mm)	Air Inlet Thread	Weight Pound (kg)	Length Inch (mm)	Height Inch (mm)
58400/58415	.45 (336)	12,000	5 (127)	82 dB(A)	23 (651)	1/4 (6)	1/4" NPT	2.5 (1.2)	11-1/16 (280)	4-15/16 (126)
58401/58416	.45 (336)	12,000	5 (127)	84 dB(A)	23 (651)	1/4 (6)	1/4" NPT	2.5 (1.1)	11-1/16 (280)	4-15/16 (126)
58405/58418	.45 (336)	12,000	6 (152)	81 dB(A)	23 (651)	1/4 (6)	1/4" NPT	2.6 (1.2)	11-3/8 (288)	4-15/16 (126)
58406/58419	.45 (336)	12,000	6 (152)	84 dB(A)	23 (651)	1/4 (6)	1/4" NPT	2.5 (1.2)	11-3/8 (288)	4-15/16 (126)
58409/58420	.45 (336)	12,000	6 (152)	84 dB(A)	23 (651)	1/4 (6)	1/4" NPT	2.7 (1.2)	11-3/8 (288)	4-15/16 (126)
58410	.45 (336)	10,000	8 (203)	82 dB(A)	23 (651)	1/4 (6)	1/4" NPT	4.0 (1.8)	12-1/2 (319)	5-5/8 (142)
58411	.45 (336)	10,000	8 (203)	85 dB(A)	23 (651)	1/4 (6)	1/4" NPT	4.0 (1.8)	12-1/2 (319)	5-5/8 (142)
58414	.45 (336)	10,000	8 (203)	85 dB(A)	23 (651)	1/4 (6)	1/4" NPT	4.2 (1.9)	12-1/2 (319)	5-5/8 (142)

Additional Specifications: Air Pressure 90 PSIG (6.2 Bar) • Thread 5/16"-24 Female • 8" models mount with 5 screws

# **11" Diameter Dynorbital®**

### **Air-Powered & Electric Random Orbital Sanders**



**SANDING PADS PAGE 235** 

**ACCESSORIES PAGE 222** 

**FOR ABRASIVE DISCS** 

11" (280 mm) diameter SEE PAGE 276

### Cover More Area in Less Time!

• Proportionate 3/4" dia. orbit in relation to pad size assures swirl-free finish

• All models include 56231 Hook-Face sanding pad for abrasive discs 11-1/4" in diameter. Pad is weight-mated to tool, further reducing tool vibration levels.

• Tools include reversible Side Handle (18553), which adds to operator comfort.



Achieve a Swirl-Free Finish

### Air-Powered Models

• Powerful .7 hp air motor (2,500 RPM) offers power and efficiency.

### Model 58480 Non-Vacuum

· For use with optional non-vacuum abrasive discs. Abrasive disc covers pad holes, for non-vacuum use.

### Model 58485 Central Vacuum

- For use with optional "0" style abrasive discs, which allow dust to be drawn up through pad holes.
- Vacuum shroud has 1-1/4" outside diameter port, for connection to external or central vacuum system.



Model Number	Motor hp (W)	Motor RPM	Sound Level	Maximum Air Flow SCFM (L/Min)	Hose I.D. Size Inch (mm)	Air Inlet Thread	Air Pressure PSIG (Bar)	Weight Pound (kg)	Length Inch (mm)	Height Inch (mm)
58480	.7 (522)	2,500	83 dB(A)	27 (765)	3/8 (10)	1/4" NPT	90 (6.2)	8.3 (3.7)	17 (432)	6 (152)
58485	.7 (522)	2,500	83 dB(A)	27 (765)	3/8 (10)	1/4" NPT	90 (6.2)	9.1 (4.1)	17 (432)	6 (152)

Tune-Up Kit: No. 98224 (page 267)

### **Electric Models**

- Powerful 1.8 hp (1342 W), variable speed (0-3,000 RPM), 120 V (AC) 11 Amp electric motor offers power and efficiency. Proportionate 3/4" (19 mm) dia. orbit in relation to pad size assures swirl-free finish on a variety of surfaces. Tool has 5/8"-11 Spindle Thread.
- Double-insulated (Class II) housing, 8 ft. (2.44 m) flexible cord, and built-in tool rest.
- Includes 11" dia. x 1/2" thick Hook-Face Backing Pad (56231). Premium foam pad mounts with 5 screws.

### Model 51582 Non-Vacuum

### Model 51583 Central Vacuum

• Ready to be attached to a cental vacuum system.



Mod Num		Motor RPM	Max. Motor hp (W)	Voltage	Current	Phase	Frequency	Weight Pound (kg)	Length Inch (mm)	Height Inch (mm)
5158	82	0 - 3,000	1.8 (1,342)	120 V (AC)	11 Amp	1	60 Hz	11.8 (5.35)	21 (533)	7 (178)
5158	83	0 - 3,000	1.8 (1,342)	120 V (AC)	11 Amp	1	60 Hz	11.8 (5.35)	21 (533)	7 (178)

# **Palm-Style Mini-Dynorbital®**

### **Air-Powered Random Orbital Sanders**



(All models on page)

Mode

69502

SANDING PADS PAGE 241

ACCESSORIES
PAGE 222

FOR ABRASIVE DISCS 3/4" (19 mm) and 1-1/4" (32 mm) diameter SEE PAGE 276

Excellent for Repairing Minor Surface Defects on Clearcoat. Random Orbital Action Achieves Ultra-Smooth Finishes!

### Supreme-Style Models

• Each model includes 54034 Sanding Head (accepts sanding pads with 1-1/4"-20 female thread.)

### Model 57500 5,000 RPM

• Includes 3/4" dia. pad (54017) and 1-1/4" dia. pad (54018) with sample micro-finishing film abrasive discs. Confines sanding to smallest possible area.

### Model 57504 7,500 RPM

• Includes 1-1/4" dia. pad (54018).

### Supreme-Style Models

 Each model includes 54035 Sanding Head (accepts sanding pads with male locking-type threads).

• Each model includes 1-1/4" dia. locking-type Sanding Pad (54037).

### Model 57503 5.000 RPM

 Used as part of Dynabrade "Two-Step" Polishing System, by automobile original equipment manufacturers (OEM's). See page 116.

# m, by See page 116 Model 57503 Model 57503 Model 57503 3/16" (5 mm) Dia. Orbit

### Model 57502 7,500 RPM

Model Number	Motor hp (W)	Motor RPM	Orbit Dia. Inch (mm)	Pad Dia. Inch (mm)	Sound Level	Maximum Air Flow SCFM (L/Min)	Hose I.D. Size Inch (mm)	Air Inlet Thread	Weight Pound (kg)	Length Inch (mm)	Height Inch (mm)
57500	.05 (37)	5,000	3/16 (5)	3/4 (19), 1-1/4 (32)	69 dB(A)	6 (170)	1/4 (6)	1/4" NPT	1.7 (0.8)	5 (127)	3-5/8 (92)
57502	.08 (60)	7,500	3/16 (5)	1-1/4 (32)	75 dB(A)	6 (170)	1/4 (6)	1/4" NPT	1.7 (0.8)	5 (127)	3-5/8 (92)
57503	.05 (37)	5,000	3/16 (5)	1-1/4 (32)	69 dB(A)	6 (170)	1/4 (6)	1/4" NPT	1.7 (0.8)	5 (127)	3-5/8 (92)
57504	.08 (60)	7,500	3/16 (5)	3/4 (19), 1-1/4 (32)	74 dB(A)	6 (170)	1/4 (6)	1/4" NPT	1.7 (0.8)	5 (127)	3-5/8 (92)

Tune-Up Kit: No. 96109 (page 267) • Additional Specifications: Air Pressure 90 PSIG (6.2 Bar) • Tool Thread 1/4"-20 Male

### Silver Supreme-Style Models

- Ideal for repairing dust nibs and minor surface defects, while offering "Silver Supreme" design innovations!
- Comfort Platform (U.S. Patent no. D610,428) provides additional hand and wrist support.
- Tool height reduced by 20%, and tool weight of only 1.3 lbs (0.6 kg)!
- Convenient, non-marring hanger bracket for easy tool storage.

### Model 69500 5,000 RPM

• Includes 54018 pad, 1/4"-20 thread.

### Model 69503 5,000 RPM

• Includes 54037 locking-type pad.

### Model 69502 7,500 RPM

• Includes 54037 locking-type pad.

### Model 69504 7,500 RPM

• Includes 54018 pad, 1/4"-20 thread.

Model Number	Motor hp (W)	Motor RPM	Sound Level	Maximum Air Flow SCFM (L/Min)	Tool Thread	Hose I.D. Size Inch (mm)	Air Inlet Thread	Weight Pound (kg)	Length Inch (mm)	Height Inch (mm)
69500	.03 (23)	5,000	70 dB(A)	5 (153)	1/4"-20	1/4 (6)	1/4" NPT	1.3 (.6)	6 (152)	3-5/16 (84)
69502	.08 (60)	7,500	75 dB(A)	6 (170)	Locking	1/4 (6)	1/4" NPT	1.3 (.6)	6 (152)	3-5/16 (84)
69503	.03 (23)	5,000	70 dB(A)	5 (153)	Locking	1/4 (6)	1/4" NPT	1.3 (.6)	6 (152)	3-5/16 (84)
69504	.08 (60)	7,500	75 dB(A)	6 (170)	1/4"-20	1/4 (6)	1/4" NPT	1.3 (.6)	6 (152)	3-5/16 (84)

Tune-Up Kit: No. 96127 (page 267) • Additional Specifications: Air Pressure 90 PSIG (6.2 Bar)

# **7° Offset Mini-Dynorbital®**

### **Air-Powered Random Orbital Sander**



SANDING PADS PAGE 241

DYNASWIVEL® PAGE 223

### **Excellent for Repairing Dust Nibs on Clearcoat**

- · Ideal for finesse sanding.
- Optional side handle available. Order 13141 Handle/Collar Assembly.

# Model 51410 *3,200 RPM* Model 51412 *5,000 RPM*

- Includes 54034 Sanding Head (accepts 3" and smaller diameter sanding pads with 1/4"-20 female thread).
- Includes 54018 Pad (1-1/4" diameter) "medium" density, with sample adhesive-backed 9-micron micro-finishing film discs. Pad has 1/4"-20 female thread which mounts to tool's sanding head.

FOR ABRASIVE DISCS 3/4" (19 mm) and 1-1/4" (32 mm) diameter SEE PAGE 276



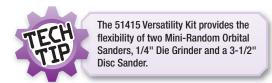
### Model 51411 3,200 RPM

- Includes 54035 Sanding Head (accepts 3" and smaller dia. sanding pads with male locking-type threads.
- Includes 54037 "soft" density, male locking-type pad (1-1/4" diameter), which accepts adhesive-backed micro-finishing film discs.



### 51415 Versatility Kit Four Tools In One!

- Two Mini-Random Orbital Sanders, 1/4" Die Grinder and 3-1/2" Disc Sander.
- Includes: 3,200 RPM air tool; 54034 and 54035 Random Orbital Sanding Heads; assortment of sanding pads for adhesive-backed discs, 50010 Collet, 50126 Backup Pad, assortment of abrasives and wrenches.





Model Number	Motor hp (W)	Motor RPM	Sound Level	Maximum Air Flow SCFM (L/Min)	Hose I.D. Size Inch (mm)	Air Inlet Thread	Tool Thread	Weight Pound (kg)	Length Inch (mm)	Height Inch (mm)
51410	.4 (298)	3,200	75 dB(A)	24 (680)	1/4 (6)	1/4" NPT	3/8"-24 Male	1.8 (.8)	8 (203)	5-1/2 (140)
51411	.4 (298)	3,200	75 dB(A)	24 (680)	1/4 (6)	1/4" NPT	3/8"-24 Male	1.8 (.8)	8 (203)	5-1/2 (140)
51412	.4 (298)	5,000	75 dB(A)	24 (680)	1/4 (6)	1/4" NPT	3/8"-24 Male	1.8 (.8)	8 (203)	5-1/2 (140)

Tune-Up Kit: No. 96174 (page 267) • Additional Specifications: Air Pressure 90 PSIG (6.2 Bar)

# **Angle-Head Mini-Dynorbital<sup>®</sup>**

Air-Powered Random Orbital Sander



SANDING PADS PAGE 241

COUPLER/PLUG PAGE 223

FOR ABRASIVE DISCS

3/4" (19 mm) and /4" (32 mm) diameter

SEE PAGE 276

Model 49400

### Excellent for Repairing Dust Nibs on Clearcoat

- Built-in speed regulator, extended rear exhaust muffler, safety-lock lever included.
- · Governor-controlled motor maintains speed under load.
- · Sample 9-micron micro-finishing film discs are included.
- Optional 54585 Side Handle Assembly available.

### Model 49400 3,200 RPM

- 54028 Random Orbital Sanding Head accepts sanding pads with 1/4"-20 female thread.
- Includes 1-1/4" dia. medium density pad (54018), which has 1/4"-20 female thread and mounts to sanding head.

### Model 49401 3.200 RPM

- 54029 Random Orbital Sanding Head accepts male locking-type pads.
- Includes 1-1/4" dia. soft density locking-type pad (54031), which has male locking-type thread and mounts to sanding head.







### 49402 Angle-Head Versatility Kit

 Includes: 3,200 RPM air tool (not shown), 54028 Random Orbital Sanding Head, 54018 Sanding Pad, 54029 Random Orbital Sanding Head, 54031 Sanding Pad, 50107 Sanding Pad, 54021 Adapter, sample 2" dia. sanding discs, 54030 Locking-Type Rotary Sanding Head, 50055 Collet (1/4").

Not shown: Abrasives – 3/4" and 1-1/4" dia. 9-micron (1000-grit) micro-finishing film discs; assorted wrenches.

• Tool also accepts 1/4"-28 threaded drill bits (not included).



### 49403 Sander/Buffer Versatility Kit

 Includes: 3,200 RPM air tool, 54028 Random Orbital Sanding Head, 50120 Hook 'n Loop Pad for Bonnets, 54018 Sanding Pad, 54021 Adapter, 90028 Wool Bonnet, assorted wrenches, 90027 Terry Cloth Bonnet, 95723 Finesse Sanding Creme, 95727 Dynabrade Glaze, 54017 Sanding Pad and sample abrasives.



Dynaswivel® air line connector is ideal for use with most air tools. It improves tool maneuverability, minimizes operator fatigue and extends hose life. (See page 223.)





Model Number	Motor hp (W)	Motor RPM	Sound Level	Maximum Air Flow SCFM (L/Min)	Hose I.D. Size Inch (mm)	Air Inlet Thread	Tool Thread	Weight Pound (kg)	Length Inch (mm)	Height Inch (mm)
49400	.4 (298)	3,200	80 dB(A)	26 (736)	1/4 (6)	1/4" NPT	1/4"-28 Female	1.9 (.9)	12.4 (316)	3 (77)
49401	.4 (298)	3,200	80 dB(A)	26 (736)	1/4 (6)	1/4" NPT	1/4"-28 Female	1.9 (.9)	12.4 (316)	2.9 (74)

# **Right Angle Mini-Dynorbital®**

### **Air-Powered Random Orbital Sander**

# SANDING PADS PAGE 241 ACCESSORIES PAGE 222

FOR ABRASIVE DISCS

3/4" (19 mm) and 1-1/4" (32 mm) diameter

### Ideal for Simple Spot Repair on Painted Surfaces

- · Built-in speed regulator, rear exhaust muffler, lever throttle.
- Heavy duty gear head.
- Includes sample 9-micron micro-finishing film discs.

### Model 53415 3,200 RPM

- Includes 54029 Sanding Head (accepts 3" and smaller dia. sanding pads with male locking-type threads).
- Includes 54037 soft density male locking-type pad, which accepts adhesive-backed micro-finishing film discs.

### Model 53417 3,200 RPM

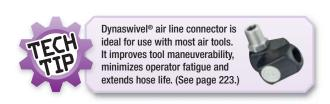
- 54028 Random Orbital Sanding Head accepts sanding pads with 1/4"-20 female thread.
- Includes 1-1/4" dia. medium density locking-type pad (54018), which has 1/4"-20 female thread which mounts to sanding head.





### 53465 Sander/Buffer Versatility Kit

- All that is needed for quick, simple spot repair on a variety of surfaces.
- Includes: Model 53417 Air Tool (3,200 RPM) with 54028 Random Orbital Sanding Head; 54021 Adapter (1/4"-28 to 1/4"-20 male); 54017 Vinyl Sanding Pad (3/4" dia.) 54018 Vinyl Sanding Pad (1-1/4" dia.); 50120 Hook-Face Pad (3" dia.); 90027 Terry Cloth Bonnet (3" dia.); 90028 Wool Buffing Pad (3" dia.); 95727 Dynabrade Glaze; 95723 Finesse Sanding Creme; 95848 Gear Oil; 95542 Grease; two 95541 Grease Guns; 95262 Wrench (14 mm); 95281 Wrench (19 mm); and sample abrasives.





Model Number	Motor hp (W)	Motor RPM	Sound Level	Maximum Air Flow SCFM (L/Min)	Hose I.D. Size Inch (mm)	Air Inlet Thread	Tool Thread	Weight Pound (kg)	Length Inch (mm)	Height Inch (mm)
53415	.4 (298)	3,200	82 dB(A)	21 (595)	1/4 (6)	1/4" NPT	1/4"-28 Male	1.9 (.9)	7 (289)	2-3/4 (70)
53417	.4 (298)	3,200	81 dB(A)	21 (595)	1/4 (6)	1/4" NPT	1/4"-28 Male	1.9 (.9)	7 (289)	2-3/4 (70)

# **Dynabrade Systems & Solutions**



### For Random Orbital Sanders – Suggested Tool/Accessory Combinations

T00L	ABRASIVE	ACCE	SSORIES
Dynorbital® Supreme Model 56815 Palm Style, Non-Vacuum 12,000 RPM Page 148	5" Dia. Abrasive Discs Non-Vacuum Page 275	5" Dia. Backup Pad 50106 Non-Vacuum Page 230	Ball-Swivel Plug 97016 Page 223
Dynorbital® Silver Supreme Model 69024 Palm Style, Central Vacuum 12,000 RPM Page 152	5" Dia. Abrasive Discs Vacuum Page 275	5" Dia. Backup Pad 56320 Vacuum Page 231	Drop-In Motor 69457 Page 265
Dynorbital® Silver Supreme Model 69028 Palm Style, Self-Generated Vacuum 12,000 RPM Page 152	6" Dia. Abrasive Discs Vacuum Page 275	6" Dia. Backup Pad 56260 Channel Vacuum Page 231	Dust Collection System 50617 Page 219
Dynorbital-Spirit®  Model 59020 Palm Style, Non-Vacuum 12,000 RPM Page 154	5" Dia. Abrasive Discs Non-Vacuum Page 275	5" Dia. Backup Pad 56106 Non-Vacuum Page 230	5" Dia. Interface Pad 53978 Page 238
Two-Hand Dynorbital® Sander Model 58410 Two-Hand, 12,000 RPM Page 158	5" Dia. Abrasive Discs Non-Vacuum Page 275	5" Dia. Backup Pad 56234 Non-Vacuum Page 230	DynaJet Blow Gun 94467 Page 224

### **ESSENTIAL ACCESSORIES**



**Metal Capture** 

**Downdraft Station** 









**Dynaswivel®** 

94300

Page 223







# GEAR-DRIVEN & FINISHING SANDERS

DynaLocke®	.166
Gear-Driven Sanders	.168
11" Dia. Gear-Driven Sanders	.169
Dynafine® Detail Sander	.170
Dynafine® "Backsplash" Sander	.171
Dynafine® Finger Sander	.172
Dynafine® Raised Panel Sander	.172
Dynabug® "Model T" Sander	.173

Wet Dynabug® "Model T" Sander	174
Dynabug® Sander	175
Dynabug® II Sander	176
Dynaline Sander	178
11" File Board Sander	179
Right Angle Denibber	180
Systems & Solutions	181



# **DynaLocke®**

### **Air-Powered Dual-Action Sander**



**SANDING PADS PAGE 231** 

**ACCESSORIES PAGE 222** 

**FOR ABRASIVE DISCS** 

3" (76 mm), 3-1/2" (89 mm), (127 mm) and 6" (152 mm) dia.

SEE PAGE 275

Combination Rotary and Random Orbital Sander

• 12,000 RPM DynaLocke® is truly "two tools in one," easily changing from a rotary Disc Sander to Random Orbital Sander with the flip of a switch.

· Ideal for metal applications; great on composite materials. Excellent for automotive work, such as paint stripping and blending. Also utilized for leveling glue seams on Corian® and other solid surfaces.

• Switch is recessed within tool grip to prevent accidental engaging.



Rotary Motion

For Stripping and Blending



For Swirl-Free Finishes

### Non-Vacuum

### Model 58460 3" Diameter

• Includes 56087 Hook-Face Pad.

### Model 58465 3-1/2" Diameter

• Includes 54313 Hook-Face Pad.

### Model 58430 5" Diameter

• Includes 54325 Hook-Face Pad.

### Model 58435 6" Diameter

Includes 54327 Hook-Face Pad.



### Self-Generated Vacuum

· Self-Generated Vacuum models are ready for connection to optional portable dust collection system.

• Tool has 1-1/4" outside diameter vacuum port, allowing increased air flow.

· Designed to vacuum in random orbital mode only.

### Model 58461 3" Diameter

• Includes 56087 Hook-Face Pad.

### Model 58466 3-1/2" Diameter

• Includes 54313 Hook-Face Pad.

### Model 58431 5" Diameter

Includes 54326 Hook-Face Pad.

### Model 58436 6" Diameter

• Includes 54328 Hook-Face Pad.

See page 231 for Dynabrade **High-Quality** Sanding Pads!



**Portable Dust Collection System** (Optional - See Page 219)

Corian is a trademark of DuPont

Model Number	Motor hp (W)	Motor RPM	Pad Dia. Inch (mm)	Sound Level	Maximum Air Flow SCFM (L/Min)	Hose I.D. Size Inch (mm)	Air Inlet Thread	Tool Thread	Weight Pound (kg)	Length Inch (mm)	Height Inch (mm)
58460	.45 (336)	12,000	3 (76)	81 dB(A)	23 (651)	1/4 (6)	1/4" NPT	5/16"-24 Female	2.35 (1.0)	10-5/16 (263)	5-3/8 (137)
58461	.45 (336)	12,000	3 (76)	86 dB(A)	23 (651)	1/4 (6)	1/4" NPT	5/16"-24 Female	2.35 (1.0)	10-5/16 (263)	5-3/8 (137)
58465	.45 (336)	12,000	3-1/2 (89)	80 dB(A)	23 (651)	1/4 (6)	1/4" NPT	5/16"-24 Female	2.35 (1.0)	10-5/16 (263)	5-3/8 (137)
58466	.45 (336)	12,000	3-1/2 (89)	85 dB(A)	23 (651)	1/4 (6)	1/4" NPT	5/16"-24 Female	2.35 (1.0)	10-5/16 (263)	5-3/8 (137)
58430	.45 (336)	12,000	5 (127)	82 dB(A)	23 (651)	1/4 (6)	1/4" NPT	5/16"-24 Female	2.7 (1.2)	11-1/16 (280)	5-1/8 (131)
58431	.45 (336)	12,000	5 (127)	82 dB(A)	23 (651)	1/4 (6)	1/4" NPT	5/16"-24 Female	2.6 (1.2)	11-1/16 (280)	5-1/8 (131)
58435	.45 (336)	12,000	6 (152)	82 dB(A)	23 (651)	1/4 (6)	1/4" NPT	5/16"-24 Female	2.8 (1.2)	11-1/2 (293)	5-1/8 (131)
58436	.45 (336)	12,000	6 (152)	85 dB(A)	23 (651)	1/4 (6)	1/4" NPT	5/16"-24 Female	2.7 (1.2)	11-1/2 (293)	5-1/8 (131)

Tune-Up Kit: No. 98220 (page 267) • Additional Specifications: Air Pressure 90 PSIG (6.2 Bar)

# 1.3 hp DynaLocke®

### **Powerful Tool with DynaLocke® Head**



SANDING PADS PAGE 231

ACCESSORIES PAGE 222

FOR ABRASIVE DISCS 5" (127 mm) diameter SEE PAGE 275

# 52760 Tool includes 61318 DynaLocke® Head (with 54325 Hook-Face Pad)

 52760 tool's robust 1.3 hp (970 W) air motor is governor-controlled to deliver powerful, efficient performance. Combined with 61318 DynaLocke® Head, this tool easily switches from standard rotary mode to random orbital mode!

 Tool housing and handle made of solid cast aluminum.

 Adjustable throttle handle is insulated to reduce cold air transmission to operator's hand.

 Rotational exhaust system rotates a full 360° to direct exhaust away from operator.

 Safety-lock throttle lever is included, to prevent accidental start-up of tool.

- Tool includes vibration dampening side handle, adjustable for left or right hand use.
- "Wick Lube" system extends gear life with simple lubrication.
- Tool includes 95848 Gear Oil and 95541 Gear Oil Gun.





Mode		Motor	Sound	Maximum Air Flow	Hose I.D. Size	Air Inlet	Spindle	Weight	Length	Height
Numb		RPM	Level	SCFM (L/Min)	Inch (mm)	Thread	Thread	Pound (kg)	Inch (mm)	Inch (mm)
5276	1.3 (970)	12,000	81 dB(A)	43 (1,218)	3/8 (10)	3/8" NPT	5/8"-11	7 (3.2)	10-1/2 (267)	5-3/8 (136)

Tune-Up Kit: No. 96100 (page 267) • Additional Specifications: Air Pressure 90 PSIG (6.2 Bar)

# **DynaLocke® Head**

### **Converts Rotary Tool into DUAL-ACTION Sander!**

### **Two Sanding Actions!**

- 61318 DynaLocke® Head converts rotary tool (maximum 12,000 RPM) into a dual-action sander! Head easily switches from standard rotary mode to random orbital mode.
- A true time-saver in high-production workplaces! Countless applications for Metalworking (small weld removal, weld spatter and defect removal, blending scratches, paint preparation); Composites (defect removal, paint preparation, flash removal); and Solid Surface (leveling glue seams).
- Head includes 54325 Hook-Face Backup Pad, 5" diameter, medium density.

NOTE: Use ONLY Hook-Face Abrasive Discs with 61318 DynaLocke® Head. Always change sanding modes with tool DISCONNECTED from power source.





3/16" (5 mm) Dia. Orbit

For Swirl-Free Finishes

# Convenient Switch Easily Changes Sanding Modes!



# **Gear-Driven Sanders**

### Air-Powered, 5", 6" and 8" Diameters



SANDING PADS PAGE 234

ACCESSORIES PAGE 222

**FOR ABRASIVE DISCS** 

(127 mm), 6" (152 mm)

### 900 RPM for Aggressive Removal Applications

Unique epicycloidal sanding action allows aggressive removal of material.

 Applications include removal and leveling of large amounts of filler materials such as glue or epoxy; removing coatings. For use on materials including solid surfaces, wood and fiberglass.

· Ergonomically designed for low vibration and reduced sound levels.

 Excellent comfort and control, especially when working on vertical sides or large tabletops. Long handle allows for two-hand support of tool.



### **Epicycloidal Motion**

Gear-Driven Sanders (All models on page)

### Non-Vacuum

### Model 58441 5" Diameter

• Includes 57760 Hook-Face Sanding Pad.

### Model 58442 6" Diameter

• Includes 57762 Hook-Face Sanding Pad.

### Model 58445 8" Diameter

• Includes 56234 Hook-Face Sanding Pad.

### Central Vacuum

- Central Vacuum models are designed for use with central vacuum system or external vacuum source.
- Includes combination lip-seal shroud/overskirt, which allows greater workpiece visibility and enhanced vacuum capability.
- Dust is extracted away from air motor (reducing contamination) for a smoother, easier path of extraction.
- · Anti-clog design for efficient sanding of damp filler material.

### Model 58443 6" Diameter

- Includes 57763 Vinyl-Face Sanding Pad (6 holes).
- Vacuum shroud has 1" outside diameter vacuum port.

### Model 58444 6" Diameter

- Includes 57766 Hook-Face Sanding Pad (8 holes).
- Vacuum shroud has 1" outside diameter vacuum port.

### Model 58446 8" Diameter

- Includes 56235 Vinyl-Face Sanding Pad (8 holes).
- · Vacuum shroud has 2" outside diameter vacuum port.





1" Outside Dia.

Vacuum Port

See page 231 for Dynabrade High-Quality Sanding Pads!

Model 58443

Model Number	Motor hp (W)	Motor RPM	Pad Dia. Inch (mm)	Sound Level	Maximum Air Flow SCFM (L/Min)	Hose I.D. Size Inch (mm)	Air Inlet Thread	Weight Pound (kg)	Length Inch (mm)	Height Inch (mm)
58441	.45 (336)	900	5 (127)	80 dB(A)	23 (651)	1/4 (6)	1/4" NPT	3.6 (1.7)	11-1/16 (281)	5-5/8 (143)
58442	.45 (336)	900	6 (152)	80 dB(A)	23 (651)	1/4 (6)	1/4" NPT	3.6 (1.7)	11-1/2 (293)	5-5/8 (143)
58443	.45 (336)	900	6 (152)	81 dB(A)	23 (651)	1/4 (6)	1/4" NPT	3.8 (1.7)	11-1/2 (293)	5-5/8 (143)
58444	.45 (336)	900	6 (152)	81 dB(A)	23 (651)	1/4 (6)	1/4" NPT	3.8 (1.7)	11-1/2 (293)	5-5/8 (143)
58445	.45 (336)	900	8 (203)	82 dB(A)	23 (651)	1/4 (6)	1/4" NPT	3.9 (1.8)	12-1/2 (319)	5-9/16 (142)
58446	.45 (336)	900	8 (203)	82 dB(A)	23 (651)	1/4 (6)	1/4" NPT	4.3 (2.0)	12-1/2 (319)	5-9/16 (142)

Tune-Up Kit: No. 98221 (page 267) • Additional Specifications: Air Pressure 90 PSIG (6.2 Bar)

# **Gear-Driven Sanders**

### Air-Powered, 11" Diameter



SANDING PADS PAGE 235

ACCESSORIES PAGE 222

### Cover More Area in Less Time!

- Powerful .45 hp air motor runs at 900 RPM, for aggressive material removal.
- Extra-large 11" sanding area allows operator to cover more area in less time, leveling substrates and removing filler material with ease and efficiency.
- Useful for fabricators of large solid surface pieces, composite materials and more.
- Unique "epicycloidal" pad motion generates torque-enhanced power, for consistent material removal.
- Tool features long handle design for easy two-handed control.
   Operator comfort is enhanced, especially when working in vertical positions.
- Includes weight-mated sanding pad for reduced vibration levels.
- Speed control lever is conveniently located for easy thumb adjustment.
- Insulated tool housing reduces cold air transmission to the hand.
- Safety-lock throttle lever prevents accidental start-up of tool.



### **Epicycloidal Motion**

Gear-Driven Sanders (All models on page)

### Non-Vacuum

### Model 58040 11" Diameter

- For use with non-vacuum abrasive discs.
- Includes 56231 Hook-Face sanding pad, for abrasive discs 11-1/4" (286 mm) in diameter.



### **Central Vacuum**

### Model 58041 11" Diameter

- For use with "0" style abrasive discs, which allow dust to be drawn up through pad holes.
- Includes 56231 Hook-Face sanding pad, for abrasive discs 11-1/4" in diameter.
- Vacuum shroud has 1-1/4" diameter port, for connection to external vacuum system.



11" Gear-Driven Sanders each include 56231
Hook-Face Sanding Pad with 5 vacuum holes. When attaching a non-vacuum (solid) abrasive disc, the pad holes are covered by the abrasive, for non-vacuum use. When attaching a vacuum ("0" style) abrasive disc, the pad holes remain exposed, allowing dust to be drawn up through the pad holes (see page 235).



Model Number	Motor hp (W)	Motor RPM	Pad Dia. Inch (mm)	Sound Level	Maximum Air Flow SCFM (L/Min)	Hose I.D. Size Inch (mm)	Air Inlet Thread	Weight Pound (kg)	Length Inch (mm)	Height Inch (mm)
58040	.45 (336)	900	11 (279)	83 dB(A)	23 (651)	1/4 (6)	1/4" NPT	5.0 (2.3)	14-3/32 (358)	5-10/16 (143)
58041	.45 (336)	900	11 (279)	83 dB(A)	23 (651)	1/4 (6)	1/4" NPT	5.5 (2.5)	14-3/32 (358)	5-10/16 (143)

# **Dynafine® Detail Sander**

### **Air-Powered Finishing Sander**



SANDING PADS PAGE 236

ACCESSORIES PAGE 222

**FOR TEAR-DROP DISCS** 

3-3/4" x 2-3/8" (95 mm x 60 mm) FOR TRIANGULAR DISCS

### Excellent for Use in Tight Corners

- Excellent for cleaning wood edges and corners.
- Ideal for use on furniture, shutters, moldings, door jambs, metal parts and much more.
- Features 1/32" dia. orbital action for superior finishes.
- Handle is offset 7° for greater operator comfort and control.
- Uses Hook-Face and PSA (adhesive-backed) coated, non-woven nylon and sponge abrasives.



Orbital Motion
(All models on page)

### Non-Vacuum

### Model 57900

 Detail Sander includes triangular and tear-drop Hook-Face pads; also includes 94407 Flow-Control Dynaswivel®.

### **57910 Versatility Kit**

 Includes 57900 tool with Hook-Face and PSA (adhesive-backed) pads, 94407 Flow-Control Dynaswivel® (not shown) and an assortment of coated and non-woven nylon abrasives.





### Self-Generated Vacuum

### Model 58015

- Utilizes tool's exhaust to create strong vacuum suction.
- 1" (25 mm) diameter vacuum port ready for connection to optional portable self-contained dust collection system (such as 50617 Flex-Hose System, sold separately).

See page 236 for Dynabrade Sanding Pads!



### Central Vacuum

### Model 58017

- 1-1/4" (32 mm) diameter vacuum port ready for connection to external or central vacuum system.
- Includes Conductive Hose and Cuffs to shield operator from electrostatic discharge (ESD).



SEE the Dynafine® at Work!



Model Number	Motor hp (W)	Motor RPM	Sound Level	Maximum Air Flow SCFM (L/Min)	Hose I.D. Size Inch (mm)	Air Inlet Thread	Air Pressure PSIG (Bar)	Weight Pound (kg)	Length Inch (mm)	Height Inch (mm)
57900	.12 (89)	13,000	65 dB(A)	20 (566)	1/4 (6)	1/4" NPT	90 (6.2)	1.6 (.7)	9 (229)	3-3/4 (95)
58015	.12 (89)	15,000	88 dB(A)	20 (566)	1/4 (6)	1/4" NPT	90 (6.2)	1.8 (.8)	9 (229)	4 (102)
58017	.12 (89)	15,000	85 dB(A)	20 (566)	1/4 (6)	1/4" NPT	90 (6.2)	1.8 (.8)	9 (229)	4 (102)

# "Backsplash" Sander

### **Air-Powered Dynafine® Finishing Sander**



**SANDING PADS PAGE 236** 

**ACCESSORIES PAGE 222** 

FOR ABRASIVE SHEETS

### A Must for All Solid Surface Fabricators

### Model 58000

- Excellent for fabricating solid surface coved backsplashes; ideal for cleaning metal edges and corners.
- Includes 58021 and 58024 Backsplash Pads, shown below.
- · Air motor features 1/32" diameter orbital action for achieving a superior finish.
- Lightweight tool of only 1.6 lbs!
- · Low profile housing allows easy access in hard-to-reach areas. Handle is offset 7° for greater operator comfort and control.
- Includes 94407 Dynaswivel® with fingertip air-flow control dial.

### **58010 Versatility Kit**

• Includes tool with all five sanding pads shown below and an assortment of PSA (adhesive-backed) abrasives.

### Standard Sanding Pads (Included with Tool)

• 58021 3/8" Radius • 58024

3/4" Reverse Radius





### **Optional Sanding Pads** (Sold Separately)

• 58020 1/4" Radius • 58022 1/2" Radius • 58023 5/8" Radius











Sander powers 58024 Pad (included) for use on a radiused surface.

Model	Motor	Motor	Sound	Maximum Air Flow	Hose I.D. Size	Air Inlet	Weight	Length	Height
Number	hp (W)	RPM	Level	SCFM (L/Min)	Inch (mm)	Thread	Pound (kg)	Inch (mm)	Inch (mm)
58000	.12 (89)	13,000	65 dB(A)	20 (566)	1/4 (6)	1/4" NPT	1.6 (.7)	9 (229)	

Tune-Up Kit: No. 96236 (page 267) • Additional Specifications: Air Pressure 90 PSIG (6.2 Bar)



(included), for finishing within coved backsplash.

# **Dynafine® Finger Sander**

### **Air-Powered Finishing Sander**



DYNAJET PAGE 224

ACCESSORIES
PAGE 222



Model	Motor	Motor	Sound	Maximum Air Flow	Hose I.D. Size	Air Inlet	Weight	Length	Height
Number	hp (W)	RPM	Level	SCFM (L/Min)	Inch (mm)	Thread	Pound (kg)	Inch (mm)	Inch (mm)
57930	.12 (89)	15,000	65 dB(A)	20 (566)	1/4 (6)	1/4" NPT	1.6 (.7)	11-3/4 (298)	

Tune-Up Kit: No. 96236 (page 267) • Additional Specifications: Air Pressure 90 PSIG (6.2 Bar)

## **Raised Panel Sander**

### **Air-Powered Dynafine® Finishing Sander**



SANDING PADS PAGE 236

ACCESSORIES PAGE 222

**FOR ABRASIVE SHEETS** 


4" x 3/4" (102 mm x 19 mm) SEE PAGE 278

### Perfect for Sanding Raised Panels and Linear Profiles

### **Model 57906**

- 57906 Dynafine® includes 57956 Raised Panel Pad (4" long x 3/4" wide), with unique angled edges for sanding in tight corners and on raised panel edges.
- 57956 Raised Panel Pad is a premium urethane, medium density Hook-Face pad (1/2" thick), which accepts both coated abrasive and non-woven nylon sheets.
- Excellent for sanding raised panels and linear profiles. Also ideal for use on furniture, shutters, moldings and more.





Model	Motor	Motor	Sound	Maximum Air Flow	Hose I.D. Size	Air Inlet	Weight	Length	Height
Number	hp (W)	RPM	Level	SCFM (L/Min)	Inch (mm)	Thread	Pound (kg)	Inch (mm)	Inch (mm)
57906	.12 (89)	13,000	65 dB(A)	20 (566)	1/4 (6)	1/4" NPT	1.6 (.7)	9 (229)	3-3/4 (95)

# Dynabug® "Model T"

### **Air-Powered Orbital Finishing Sander**



SANDING PADS PAGE 237

COUPLER/PLUG PAGE 222

### Featheredge, Finish, Sand and Blend

- 3/32" diameter orbital action is ideal for fine finishes.
- Lightweight... only 1 lb.! Palm-style, ergonomic design features low profile grip for greater operator comfort and control.
- Operates 9 SCFM at 90 PSIG. Can be run by as little as 3 horsepower compressor.
- Low maintenance easy to repair. Turbine-style vaneless air motor needs no oil!
- Easily interchangeable sanding pads. Accepts reattachable and PSA (adhesive-backed) abrasive sheets and discs; coated and non-woven nylon.
- · Each model includes 95955 Urethane Inlet Hose.



**Orbital Motion** 

Non-Vacuum

**Model 57920** 4" x 4-5/16" Pad (with clips)

· Includes 57999 Vinyl-Face Pad.

Model 57923 4-1/4" x 4-1/2" "Quarter-Sheet" Pad

Includes 57998 Hook-Face Pad.

**Model 57925** 4-1/4" x 4-1/2" "Quarter-Sheet" Pad

Includes 56244 Vinyl-Face Pad.

### Model 57922 5" Diameter

• Includes 56249 Vinyl-Face Pad.

### Model 57924 5" Diameter

Includes 56248 Hook-Face Pad.



**Orbital Motion** 

### Model 57926 6" Diameter

• Includes 56269 Vinyl-Face Pad.

### Model 57927 6" Diameter

• Includes 56268 Hook-Face Pad.



**Orbital Motion** 





Sanding Pads!



Equipped with

96455 Urethane

Inlet Hose

(All models on page)

Model Number	Motor RPM	Sound Level	Maximum Air Flow SCFM (L/Min)	Hose I.D. Size Inch (mm)	Air Inlet Thread	Weight Pound (kg)	Length Inch (mm)	Height Inch (mm)
57920	20,000	68 dB(A)	9 (255)	1/4 (6)	1/4" NPT	1 (.45)	5 (127)	3 (76)
57923	20,000	68 dB(A)	9 (255)	1/4 (6)	1/4" NPT	1 (.5)	5-1/2 (140)	3 (76)
57925	20,000	68 dB(A)	9 (255)	1/4 (6)	1/4" NPT	1 (.5)	5 (127)	3 (76)
57922	20,000	68 dB(A)	9 (255)	1/4 (6)	1/4" NPT	1 (.5)	5-1/2 (140)	3 (76)
57924	20,000	68 dB(A)	9 (255)	1/4 (6)	1/4" NPT	1 (.5)	5-1/2 (140)	3 (76)
57926	20,000	68 dB(A)	9 (255)	1/4 (6)	1/4" NPT	1 (.5)	5 (127)	3 (76)
57927	20,000	68 dB(A)	9 (255)	1/4 (6)	1/4" NPT	1 (.5)	5 (127)	3 (76)

# Dynabug<sup>®</sup> "Model T"

### **Orbital Finishing Sander – Vacuum Models**



**SANDING PADS PAGE 237** 

**COUPLER/PLUG PAGE 222** 

FOR ABRASIVE SHEETS

4-1/4" x 4-1/2"

SEE PAGE 277

### Featheredge, Finish, Sand and Blend

- 3/32" diameter orbital action is ideal for fine finishes.
- 1" outside diameter vacuum port for easy vacuum connection.
- All models include 4-1/4" x 4-1/2" "Quarter-Sheet" Pad.

### Self-Generated Vacuum

· Connects to optional portable self-contained dust collection systems (see page 219).

### Model 58070

### **Model 58075**

 Includes 56286 Vinyl-Face Vacuum Pad.  Includes 56285 Hook-Face Vacuum Pad.

### Central Vacuum

· Ready for connection to external or central vacuum system.

### **Model 57928**

### Model 57929

Includes 56286 Vinyl-Face Vacuum Pad.  Includes 56285 Hook-Face Vacuum Pad.



Ð Ð

> **Orbital** Motion



96455 Urethane Inlet Hose

Portable Dust Collection System (Optional - See Page 219)

(All Vacuum models)

**Equipped** with

Model Number	Motor RPM	Sound Level	Maximum Air Flow SCFM (L/Min)	Hose I.D. Size Inch (mm)	Air Inlet Thread	Weight Pound (kg)	Length Inch (mm)	Height Inch (mm)
58070	16,000	82 dB(A)	17 (481)	1/4 (6)	1/4" NPT	1.5 (0.7)	8 (203)	4 (102)
58075	16,000	82 dB(A)	17 (481)	1/4 (6)	1/4" NPT	1.5 (0.7)	8 (203)	4 (102)
57928	20,000	73 dB(A)	9 (255)	1/4 (6)	1/4" NPT	1 (.5)	5 (127)	3 (76)
57929	20,000	73 dB(A)	9 (255)	1/4 (6)	1/4" NPT	1 (.5)	5 (127)	3 (76)

Tune-Up Kit: No. 96169 (page 267) • Additional Specifications: Air Pressure 90 PSIG (6.2 Bar)

# **Wet Dynabug<sup>®</sup> "Model T"**

### **Turbine Air-Powered Orbital Sander**



**SANDING PADS PAGE 237** 

> **WET TANK PAGE 255**

### Excellent on Primer and Clearcoat

- Each model includes all hardware for self-siphoning with 20 ft. of water hose. Brass weight drops into bucket for ease of use.
- Up to 3/16" diameter orbital action, with adjustable speed control.
- Our unique water feed "through-the-pad" design allows use of standard round wet paper with holes. No special sand paper or hole punch needed!
- Fingertip control valve allows for precise water flow.

### Model 57908 5" Diameter

• Includes 58086 Hook-Face Pad and soft 53978 Interface Pad for contours.

### Model 57909 6" Diameter

Includes 58093 Hook-Face Pad and soft 53980 Interface Pad for contours.



Model Number	Motor RPM	Pad Dia. Inch (mm)	Sound Level	Maximum Air Flow SCFM (L/Min)	Hose I.D. Size Inch (mm)	Air Inlet Thread	Weight Pound (kg)	Length Inch (mm)	Height Inch (mm)
57908	20,000	5 (127)	76 dB(A)	17 (481)	1/4 (6)	1/4" NPT	1.5 (0.7)	8 (203)	4 (102)
57909	20,000	6 (152)	76 dB(A)	17 (481)	1/4 (6)	1/4" NPT	1.5 (0.7)	8 (203)	4 (102)

# Dynabug<sup>®</sup> Sander

### **Air-Powered "Jitter-Bug" Type Orbital**



**SANDING PADS PAGE 237** 

**ACCESSORIES PAGE 222** 

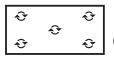
**BALL-SWIVEL PLUG PAGE 223** 

> **DYNAJET PAGE 224**

SEE PAGE 277

FOR ABRASIVE SHEETS Featheredge, Finish, Sand and Blend 3-2/3" x 9" (93 mm x 229 mm) 3-2/3" x 7" (93 mm x 178 mm) Also Abrasive Rolls • Precise 3/32" orbital motion is ideal for achieving a controlled,

- ultra-fine finish on a variety of surfaces.
- 3/16" orbital motion is available for general sanding applications. · Powerful air motor utilizes 16 SCFM at 90 PSIG.
- Tools have heavy-duty clips to accept traditional 3-2/3" x 9" abrasive sheets (rolls also available).
- · Comfort platform provides additional hand and wrist support.



**Orbital Motion** (All models on page)

### Non-Vacuum

 Includes premium 57850 Vinyl-Face Sanding Pad, 3-2/3" x 9".

Model 57810 3/32" Dia. Orbit Model 57800 3/16" Dia. Orbit



See page 237 for Dynabrade Sanding Pads!

Model

57811

### Self-Generated Vacuum

- · Ready for connection to optional portable selfcontained dust collection systems.
- Includes premium 57855 Vinyl-Face Sanding Pad for PSA (abrasive-backed) abrasives.

Model 57811 3/32" Dia. Orbit Model 57801 3/16" Dia. Orbit

### Central Vacuum

- . Has 1" outside diameter vacuum port for easy central vacuum hose hook-up.
- Includes premium 57855 Vinyl-Face Sanding Pad for PSA (abrasive-backed) abrasives.

Model 57814 3/32" Dia. Orbit Model 57804 3/16" Dia. Orbit



Model Number	Motor hp (W)	Motor RPM	Sound Level	Maximum Air Flow SCFM (L/Min)	Hose I.D. Size Inch (mm)	Air Inlet Thread	Weight Pound (kg)	Length Inch (mm)	Height Inch (mm)
57800	.24 (179)	8,000	79 dB(A)	16 (453)	1/4 (6)	1/4" NPT	2.8 (1.3)	7-1/4 (184)	4-1/4 (108)
57801	.24 (179)	8,000	76 dB(A)	16 (453)	1/4 (6)	1/4" NPT	2.8 (1.3)	7-1/4 (184)	4-1/4 (108)
57804	.24 (179)	8,000	80 dB(A)	16 (453)	1/4 (6)	1/4" NPT	2.8 (1.3)	7-1/4 (184)	4-1/4 (108)
57810	.24 (179)	10,000	77 dB(A)	16 (453)	1/4 (6)	1/4" NPT	2.8 (1.3)	7-1/4 (184)	4-1/4 (108)
57811	.24 (179)	10,000	74 dB(A)	16 (453)	1/4 (6)	1/4" NPT	2.6 (1.2)	7-1/4 (184)	4-1/4 (108)
57814	.24 (179)	10,000	81 dB(A)	16 (453)	1/4 (6)	1/4" NPT	2.6 (1.2)	7-1/4 (184)	4-1/4 (108)

Tune-Up Kit: No. 96024 (page 267) • Additional Specifications: Air Pressure 90 PSIG (6.2 Bar)

# Dynabug<sup>®</sup> II

### **Air-Powered Orbital Finishing Sander**



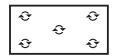
SANDING PADS PAGE 237

ACCESSORIES PAGE 222 BALL-SWIVEL PLUG PAGE 223

> DYNAJET PAGE 224

### Featheredge, Finish, Sand and Blend

- Powerful .15 hp (112 W), 10,000 RPM air motor. Utilizes just 13 SCFM (368 L/Min) at 90 PSIG (6.2 Bar).
- Precise 3/32" orbital motion is ideal for achieving a controlled, ultra-fine finish on a variety of surfaces.
- Compact size is ideal for all operators, including those with smaller hands.
- Engineered and tested to ensure less tool vibration than any competitive model!
- Lighter tool weight minimizes fatigue. Comfort Platform provides additional hand and wrist support. Perfect for vertical applications.
- Rectangular shape sands deep into corners, where round pads cannot reach.



**Orbital Motion** 

**Non-Vacuum** (All models on page)

### Model 58500

 Includes 56315 Hook-Face Sanding Pad, 74 mm wide x 109 mm long (approximately 3" x 4-1/4"), for accepting optional Hook-Face abrasive sheets.

### Model 58503

 Includes 56317 Hook-Face Sanding Pad, 80 mm wide x 130 mm long (approximately 3-1/4" x 5"), for accepting optional Hook-Face abrasive sheets.


### Model 58509

• Includes 56355 Vinyl-Face Sanding Pad, 74 mm wide x 109 mm long (approximately 3" x 4-1/4").

### Model 58507 with Heavy-Duty Clips

- Tool has specially designed pad base assembly with heavy-duty clips. Clips are designed for heavy-duty use, accepting up to four sheets at once. Ideal for high-production workplaces.
- Includes 56354 vinyl-face Sanding Pad, 68 mm wide by 175 mm long (approximately 2-3/4" x 7"). Weight-mated pad screws directly to pad base assembly.
- Accepts optional abrasive sheets cut from 70 mm (2-3/4") wide abrasive rolls. Four sheets of this width may also be cut from sheets 229 mm wide x 280 mm long (9" x 11").





Model Number	Motor hp (W)	Motor RPM	Sound Level	Maximum Air Flow SCFM (L/Min)	Hose I.D. Size Inch (mm)	Air Inlet Thread	Weight Pound (kg)	Length Inch (mm)	Height Inch (mm)
58500	.15 (112)	10,000	78 dB(A)	13 (368)	1/4 (6)	1/4" NPT	1.6 (.7)	5-3/4 (147)	3-1/2 (91)
58503	.15 (112)	10,000	78 dB(A)	13 (368)	1/4 (6)	1/4" NPT	1.6 (.7)	6-1/4 (1857)	3-1/2 (91)
58507	.15 (112)	10,000	79 dB(A)	13 (368)	1/4 (6)	1/4" NPT	2.1 (.95)	7-1/16 (180)	3-3/4 (94)
58509	.15 (112)	10,000	78 dB(A)	13 (368)	1/4 (6)	1/4" NPT	1.6 (.7)	5-3/4 (147)	3-1/2 (91)

Tune-Up Kit: No. 98222 (page 267) • Additional Specifications: Air Pressure 90 PSIG (6.2 Bar)

Pad

# **Dynabug® II**

### **Air-Powered Orbital Finishing Sander**



**SANDING PADS PAGE 237** 

**ACCESSORIES PAGE 222** 

**BALL-SWIVEL PLUG PAGE 223** 

> **DYNAJET PAGE 224**

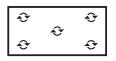
FOR ABRASIVE SHEETS

75 mm x 110 mm (3" x 4-1/4") 81 mm x 133 mm (3" x 5-1/4") 100 mm x 148 mm (4" x 5-3/4")

SEE PAGE 277

### Featheredge, Finish, Sand and Blend

- Precise 3/32" orbital motion is ideal for achieving a controlled, ultra-fine finish on a variety of surfaces.
- Compact size is ideal for all operators, including those with smaller hands.
- · Lighter tool weight minimizes fatigue. Comfort Platform provides additional hand and wrist support. Perfect for vertical applications.



**Orbital Motion** (All models on page)

See page 237 for Dynabrade Sanding Pads!

### Self-Generated Vacuum

 Self-Generated Vacuum models vacuum through the tool's exhaust. Tool has 1" outside diameter vacuum port, ready for connection to optional dust collection systems. Includes Hook-Face sanding pad, for optional Hook-Face vacuum abrasive sheets.

### Model 58501

 Includes 56316 Vacuum Sanding Pad, 74 mm wide x 109 mm long (approximately 3" x 4-1/4").

### Model 58504

 Includes 56319 Vacuum Sanding Pad, 80 mm wide x 130 mm long (approximately 3-1/4" x 5"), with eight vacuum holes.

# Model 58501 **Portable Dust Collection System** (Optional - See Page 219)

### Central Vacuum

 Central Vacuum models have 1" outside diameter vacuum port, ready for connection to external vacuum source. Includes Hook-Face sanding pad, for optional Hook-Face vacuum abrasive sheets.

### Model 58502

 ncludes 56316 Vacuum Sanding Pad, 74 mm wide by 109 mm long (approximately 3" x 4-1/4").

### Model 58505

• Includes 56319 Vacuum Sanding Pad, 80 mm wide by 130 mm long (approximately 3-1/4" x 5"), with eight vacuum holes.

### Model 58506 "Delta Style"

• Includes 56323 "Delta Style" Vacuum Sanding Pad, 99 mm wide (at wider end) by 143 mm long (approximately 4" x 5-3/4"), with seven vacuum holes. Unique pad has curved edges for sanding rounded areas, and pointed tip for reaching into tight corners.



Model Number	Motor hp (W)	Motor RPM	Sound Level	Maximum Air Flow SCFM (L/Min)	Hose I.D. Size Inch (mm)	Air Inlet Thread	Weight Pound (kg)	Length Inch (mm)	Height Inch (mm)
58501	.15 (112)	10,000	75 dB(A)	13 (368)	1/4 (6)	1/4" NPT	1.7 (.75)	8-1/4 (212)	3-1/2 (91)
58502	.15 (112)	10,000	81 dB(A)	13 (368)	1/4 (6)	1/4" NPT	1.6 (.7)	7 (180)	3-1/2 (91)
58504	.15 (112)	10,000	75 dB(A)	13 (368)	1/4 (6)	1/4" NPT	1.7 (.75)	8-3/4 (222)	3-3/4 (94)
58505	.15 (112)	10,000	81 dB(A)	13 (368)	1/4 (6)	1/4" NPT	1.6 (.7)	7-1/2 (190)	3-1/2 (91)
58506	.15 (112)	10,000	81 dB(A)	13 (368)	1/4 (6)	1/4" NPT	1.6 (.7)	8-3/4 (222)	3-1/2 (91)

Tune-Up Kit: No. 98222 (page 267) • Additional Specifications: Air Pressure 90 PSIG (6.2 Bar)

# GEAR-DRIVEN & FINISHING SANDERS

# **Dynaline Sander**

### **Air-Powered In-Line Finishing Sander**



**SANDING PADS PAGE 235** 


**ACCESSORIES PAGE 222** 

**BALL-SWIVEL PLUG PAGE 223** 

> **DYNAJET PAGE 224**

### Great on Wood, Composites & Solid Surfaces

- 2,400 strokes per minute at 90 PSIG (6.2 Bar).
- Uses adhesive-backed coated and non-woven nylon sheets and rolls.
- · Quality constructed pad is weight-mated to tool for low vibration, smooth operation and superior finishes.
- Comfort platform provides additional hand and wrist support.



In-Line Motion (All models on page)

FOR ABRASIVE SHEETS 2-3/4" x 8" (70 mm x 203 mm) **FOR ABRASIVE ROLLS** 2-3/4" (203 mm) wide SEE PAGES 277, 286



### Non-Vacuum

### Model 57400

• Includes 2-3/4" wide x 8" long vinyl-face non-vacuum Sanding Pad (57454).



Sanding Pad can be rotated 360° for adjusting to most efficient position per application.

**57405 Versatility Kit** 

 Includes 57400 Dynaline; 57852 Sanding Pad (3-2/3" wide x 7" long premium urethane, long nap, Hook-Face pad); plus medium grade (94951) and very fine (94956) abrasive impregnated non-woven nylon sheets.

### Model 57407 with Clips

- Includes 2-3/4" wide x 8" long vinyl-face non-vacuum Sanding Pad with clips (57460).
- · Accepts abrasives 2-3/4" wide x 11" long.
- . Up to four abrasive sheets may be attached, ideal for high-production workplaces.



### Self-Generated Vacuum

### Model 57401

- Includes 2-3/4" wide x 8" long vinyl-face, vacuum sanding pad (57455).
- · Ready for connection to optional portable self-contained dust collection systems.



### **Central Vacuum**

### Model 57404

- Includes 2-3/4" wide x 8" long vinyl-face, vacuum sanding pad (57455).
- . Has 1" outside diameter vacuum port for easy central vacuum hose connection.

See page 235 for Dynabrade Sanding Pads!



Model Number	Motor hp (W)	Motor RPM	Sound Level	Maximum Air Flow SCFM (L/Min)	Hose I.D. Size Inch (mm)	Air Inlet Thread	Weight Pound (kg)	Length Inch (mm)	Height Inch (mm)
57400	.3 (186)	2,400	79 dB(A)	18 (510)	1/4 (6)	1/4" NPT	2.6 (1.2)	7 (178)	3-3/4 (95)
57401	.3 (186)	2,400	79 dB(A)	18 (510)	1/4 (6)	1/4" NPT	2.6 (1.2)	7 (178)	3-3/4 (95)
57404	.3 (186)	2,400	80 dB(A)	18 (510)	1/4 (6)	1/4" NPT	2.6 (1.2)	7 (178)	3-3/4 (95)
57407	.3 (186)	2,400	79 dB(A)	18 (510)	1/4 (6)	1/4" NPT	2.6 (1.2)	7 (178)	3-3/4 (95)

Tune-Up Kit: No. 96107 (page 267) • Additional Specifications: Air Pressure 90 PSIG (6.2 Bar)

# 11" Long File Board Sander

### **Air-Powered In-Line Finishing Sander**




Ideal for Use on Wood, Metals, Composites and Solid Surfaces

FOR ABRASIVE ROLLS 2-3/4" (70 mm) wide SEE PAGE 286

### Model 51350

- File board excellent for industrial graining of stainless steel.
- Tool features high quality gear for smooth-running in-line sanding action.



In-Line Motion

- 2,400 strokes per minute. 3/8" (10 mm) long sanding stoke.
- For use with PSA (adhesive-backed) coated and non-woven sheets and rolls.
- Includes 2-3/4" wide x 11" long 57512 Premium Urethane PSA (adhesive-backed) Sanding Pad with clips.
- Also accepts 2-3/4" wide x 11" long pads without clips, and 2-3/4" wide x 8" long non-vacuum pads.





Model

51350

Ultra-smooth in-line sanding action is ideal on wood.

Model	Motor	Strokes	Sound	Maximum Air Flow	Hose I.D. Size	Air Inlet	Weight	Length	Height
Number	hp (W)	Per Minute	Level	SCFM (L/Min)	Inch (mm)	Thread	Pound (kg)	Inch (mm)	Inch (mm)
51350	.13 (186)	2,400	81 dB(A)	18 (510)	1/4 (6)	1/4" NPT	3.1 (1.4)	11 (279)	

Tune-Up Kit: No. 96531 (page 267) • Additional Specifications: Air Pressure 90 PSIG (6.2 Bar)

# **Dynabrade Industry Segment and Product Group Catalogs**

Each catalog features **Dynabrade** tool information and applications specific to **key markets!** 

- > Wood, Solid Surface & Composites (D11.08)
- > Tools for Wind Energy Market (D10.01)
- > Vacuum Tools & Accessories (D09.18)
- > "D3" Random Orbital Sanders (D09.08R)
- > Portable Abrasive Belt Tools (D08.02R)



Dynabrade.com!

# **Right Angle Denibber**

**SANDING PADS PAGE 241** 

**ACCESSORIES PAGE 222** 

**DYNASWIVEL® PAGE 223** 

**COUPLER/PLUG PAGE 228** 

FOR ABRASIVE DISCS

1-1/4" (32 mm) diameter SEE PAGE 276

# **Mini-Orbital Finishing Sander**

### For Quick, Efficient Repair of Dust Nibs and Defects

- Ideal for use on gelcoat and clearcoat paint systems, plus finesse sanding of small areas.
- Precise 1/8" orbital action minimizes swirl marks.
- · Lightweight design for operator comfort.
- · Front and rear exhaust models available.
- Each model includes 95848 Gear Oil and 95541 Push-Type Gun, for lubricating tool gears through "dual wick" system. Increasing gear life extends the life of your tool!
- · Optional safety-lock throttle lever is available (included in some regions).

### Model 58037 Front Exhaust Model 58039 Rear Exhaust

• Each model runs at 12,000 RPM and includes 1-1/4" diameter rubber sanding pad (54018). Also accepts optional sanding pads 54017, 54084 and 54088 (see page 241).

58037 Right Angle Denibber is ideal for quick spot repair.



**Orbital Motion** 

(All models on page)





### Model 58038 Front Exhaust Model 58034 Rear Exhaust

• Each model runs at 12,000 RPM and includes 1-1/4" diameter locking-type foam-face sanding pad (54031). Also accepts optional 54033 locking-type sanding pad (see page 241).



### Model 58035 Front Exhaust

• Tool runs at 15,000 RPM and includes 1-1/4" diameter vinyl-face sanding pad (54088). Also accepts optional sanding pads 54087 and 54088 (see page 241).



Denibber's precise 1/8" orbital action is effective for dry and wet applications (with water from an outside source).



58035 Denibber shown with optional 95745 Speed Control.

Model Number	Exhaust	Motor hp (W)	Motor RPM	Sound Level	Maximum Air Flow SCFM (L/Min)	Hose I.D. Size Inch (mm)	Orbit Inch (mm)	Air Inlet Thread	Weight Pound (kg)	Length Inch (mm)	Height Inch (mm)
58034	Rear	.4 (298)	12,000	79 dB(A)	21 (595)	1/4 (6)	1/8 (3)	1/4" NPT	1.4 (0.6)	7.5 (190)	4 (102)
58035	Front	.4 (298)	15,000	85 dB(A)	21 (595)	1/4 (6)	1/8 (3)	1/4" NPT	1.6 (0.7)	5.4 (137)	3.8 (97)
58037	Front	.4 (298)	12,000	85 dB(A)	20 (566)	1/4 (6)	1/8 (3)	1/4" NPT	1.6 (0.7)	5.4 (137)	3.8 (97)
58038	Front	.4 (298)	12,000	85 dB(A)	20 (566)	1/4 (6)	1/8 (3)	1/4" NPT	1.6 (0.7)	5.4 (137)	4 (102)
58039	Rear	.4 (298)	12,000	79 dB(A)	21 (595)	1/4 (6)	1/8 (3)	1/4" NPT	1.4 (0.6)	7.5 (190)	3.8 (97)

Tune-Up Kit: No. 96179 (page 267) • Additional Specifications: Air Pressure 90 PSIG (6.2 Bar)

# **GEAR-DRIVEN & FINISHING SANDERS**

# **Dynabrade Systems & Solutions**

**DYNABRADE** 

For Gear-Driven & Finishing Sanders – Suggested Tool/Accessory Combinations

T00L	ABRASIVE	ACCE	SSORIES
DynaLocke® Dual-Action Sander Model 58430 Two-Hand, Non-Vacuum 12,000 RPM Page 166	5" Dia. Abrasive Discs Non-Vacuum Page 275	Backup Pad 54326 Non-Vacuum Page 231	<b>Tune-Up Kit 98220</b> <i>Page 267</i>
Gear-Driven Sander Model 58446 Two-Hand, Central Vacuum 900 RPM Page 168	8" Dia. Abrasive Discs Vacuum Page 275	Backup Pad 56235 Vacuum Page 234	Grease & Grease Gun 95542, 95541 Page 254
Dynafine® Detail Sander Model 57900 7° Offset, 13,000 RPM, .12 hp Page 170	Triangular & Tear-Drop Abrasives Non-Vacuum and Vacuum Page 278	Triangular & Tear-Drop Pads Page 236	Raised Panel Pad Kit 57905 Page 236
Dynabug® Orbital Sander Model 57810 Non-Vacuum 10,000 RPM, .24 hp Page 175	Abrasive Sheets Non-Vacuum Page 277	Backup Pad 57850 Page 237	DynaJet Blow Gun 94467 Page 224
Dynabug® II Orbital Sander Model 58500 Non-Vacuum 10,000 RPM, .15 hp Page 176	Abrasive Sheets Non-Vacuum Page 277	Backup Pad 56315 Page 237	Ball-Swivel Plug 97016 Page 223

#### **ESSENTIAL ACCESSORIES**



**Metal Capture** 

**Downdraft Station** 









94300







# DYNABRADE RED TOOLS

DynaZip Air Tool	183
Auto File II	184
Disc Sanders	184
Die Grinders	18
Cut-Off Wheel Tools	186

Impact Wrench	.186
Right Angle Buffers	.187
Pistol Grip Buffer	.188
Dual-Piston Sander	.188
RED-TRED® Eraser Disc Tools	.189



The name Dynabrade Red identifies a separate line of tools targeted at the value-minded professional. These portable air tools are designed for workplaces with non high-production applications. As such, Dynabrade Red tools carry the following six-month warranty:

Following the reasonable assumption that any inherent defect which might prevail in a product will become apparent to the user within 6 months from the date of purchase, "Dynabrade Red" tools are warranted against defects in workmanship and materials under normal use and service. We shall, at our option, repair or replace at our factory, any "Dynabrade Red" tool which shall, within 6 months after delivery to the original purchaser, indicate upon our examination to have been defective. Our obligation is contingent upon proper use of "Dynabrade Red" tools in accordance with factory recommendations, instructions and safety practices. The warranty shall not apply in these cases: Normally wearable parts such as bearings, rotor blades, etc. Consumables such as sanding pads, etc. Misuse, neglect in maintaining tool or tool modification. Lack of lubrication or evidence of rust, dirt or corrosion. Tools requiring normal tune-up or cleaning. Tools being used after they are badly worn such as using ratchet with worn yoke. Ratchet anvils damaged by excessive hand torquing. Use in production-type applications. Products, to be considered for warranty, must be sent back to our factory, transportation prepaid by user. Please send tool back to attention "Repair Department" with note fully explaining the nature of the problem along with a copy of original invoice indicating model and serial number. Return product to: Dynabrade, Inc., Attn. Repair Department, 8989 Sheridan Drive, Clarence, NY 14031-1419.

# DynaZip Air Tool

#### **Surface Preparation Tool, 4" Diameter**

# ADD-ONS

DYNASWIVEL® PAGE 223

ACCESSORIES PAGE 222

#### FOR WIRE WHEELS & ERASER WHEELS 4" (102 mm) diameter SEE PAGE 247

#### Portable Air Tools for the Value-Minded Professional

- Excellent power for effectively removing seam sealer and paint.
- DynaZip tool outperforms conventional spiral-wound wheels without clogging.
- Tool duplicates sand-blasting effect without surface fatigue.

#### Model 18255 DynaZip Tool with Wire Wheel

 Tool with wheel guard and handle. Also includes 92245 Wire Wheel (4" dia. x 3/4" wide) and 92284 Hub Assembly. (Hub Assembly includes bolt, hub shield, hub cushion and drive plates for mounting either Wire Wheel or Eraser Wheel.)

#### Model 18253 DynaZip Tool Only

• Tool with wheel guard and handle only; no accessories.



#### Model 18258 DynaZip Eraser Tool

- Tool with wheel guard and handle. Also includes 92255 Eraser Wheel (4" dia. x 1-3/16" wide) and 92284 Hub Assembly. (Hub Assembly includes bolt, hub shield, hub cushion and drive plates for mounting either Wire Wheel or Eraser Wheel.)
- Excellent for removing two-sided adhesive molding tape and decal material.
- Eraser Wheel has serrations for improved cooling effect air flow.
   Also resists heat buildup and reduces "jumping" and vibration.



#### Model 18256 DynaZip Versatility Kit

- 18255 DynaZip Tool
- 92244 Coarse Wire Wheel (1/2" wire bristle width x 3/4" wide band)
- 92245 Coarse Wire Wheel (3/4" wire bristle width x 3/4" wide band)
- 92255 Eraser Wheel
- 92284 Wheel Hub Assembly



Model Number	Motor hp (W)	Motor RPM	Sound Level	Maximum Air Flow SCFM (L/Min)	Hose I.D. Size Inch (mm)	Air Inlet Thread	Spindle Thread	Weight Pound (kg)	Length Inch (mm)	Height Inch (mm)
18255	.4 (298)	3,200	87 dB(A)	28 (793)	3/8 (10)	1/4" NPT	1/4"-20 Male	2.5 (1.1)	12 (305)	5-1/2 (140)
18258	.4 (298)	3,200	87 dB(A)	28 (793)	3/8 (10)	1/4" NPT	1/4"-20 Male	2.5 (1.1)	12 (305)	5-1/2 (140)

# Auto File $\Pi$

#### **Multi-Purpose Abrasive Belt Tool**



COUPLER/PLUG **PAGE 228** 

**ACCESSORIES PAGE 222** 

**FOR ABRASIVE BELTS** 1/2" - 3/4" wide x 18", 20-1/2" long (13 mm - 19 mm x 457 mm, 521 mm) SEE PAGE 270

#### Portable Air Tools for the Value-Minded Professional

#### Model 18100 For 18" Long Belts

- Excellent multi-purpose tool for grinding sharp metal edges. rusted bolts, welds, etc. Effective for blending, scuffing grooves and contours.
- Tool includes 11206 Contact Arm for coated abrasive and non-woven nylon belts, 3/4" wide by 18" long.
- Will also run belts 1/2" wide by 18" long. (See page 14 for full array of compatible Contact Arms.)

#### **Model 18101** For 20-1/2" Long Belts

 Tool includes 11287 Contact Arm for coated abrasive and non-woven nylon belts, 5/8" or 3/4" wide by 20-1/2" long.



#### Four-In-One Versatility Kit: Belt Tool • Die Grinder • Cut-Off Tool • Disc Sander

· Each kit includes these convenient, quick-change accessories: 50292 Cut-Off Guard, 50269 Flange, 51347 Locking-Type Pad (3" dia., 3/8"-24), 40014 Belt Housing Assembly, 94300 Dynaswivel® (see page 223), Abrasive Belt, Abrasive Disc, Wrenches, all in deluxe carrying case.

#### Model 18025 For 18" Long Belts

• 18100 basic tool, with 11206 Contact Arm for coated abrasive and non-woven nylon belts, 3/4" wide by 18" long. Also includes 50010 Collet (1/4") for Die Grinder use.

#### Model 18026 For 20-1/2" Long Belts

• 18101 basic tool, with 11287 Contact Arm for coated abrasive and non-woven nylon belts, 5/8" or 3/4" wide by 20-1/2" long. Also includes 50015 Collet (6 mm) for Die Grinder use.



# Disc **S**anders

2" and 3" Diameter



**DYNASWIVEL® PAGE 223** 

**ACCESSORIES PAGE 222** 

#### Portable Air Tools for the Value-Minded Professional

- 7° offset handle for added comfort and control. Tool includes safety-lock lever. Gearless design: front exhaust.
- Composite tool grip absorbs vibration and reduces cold air transmission to the operator.

#### Model 18160 For 2" Diameter Abrasive Discs

• Includes pad for locking-type abrasive discs, 2" diameter.

#### Model 18180 For 3" Diameter Abrasive Discs

Includes pad for locking-type abrasive discs, 3" diameter.





Model Number	Motor hp (W)	Motor RPM	Sound Level	Maximum Air Flow SCFM (L/Min)	Hose I.D. Size Inch (mm)	Air Inlet Thread	Spindle Thread	Weight Pound (kg)	Length Inch (mm)	Height Inch (mm)
18100/18101	.5 (373)	20,000	81 dB(A)	22 (623)	3/8 (10)	1/4" NPT	-	2.8 (1.3)	15 (381)	5 (127)
18160	.5 (373)	20,000	78 dB(A)	22 (623)	3/8 (10)	1/4" NPT	1/4"-20 Male	1.8 (0.8)	8-1/2 (216)	5-1/2 (140)
18180	.5 (373)	20,000	78 dB(A)	22 (623)	3/8 (10)	1/4" NPT	3/8"-24 Male	1.9 (0.9)	8-1/4 (210)	5-1/4 (133)

# **Die Grinders**

#### Straight Line, Right Angle, 7° Offset

# ADD-ONS

COUPLER/PLUG PAGE 228

> DYNAJET PAGE 224

FOR CARBIDE BURRS, ROTARY FILES, MOUNTED POINTS, WHEELS AND DISCS SEE PAGE 251

#### Portable Air Tools for the Value-Minded Professional

#### Straight Line Die Grinder, .2 hp

- · Compact, lightweight design.
- Includes safety-lock lever; rear exhaust.
- Smooth, efficient air motor with built-in speed regulator.
- · Composite tool grip absorbs vibration and reduces cold air transmission.

#### Model 18000 1/4" Collet

#### Model 18001 6 mm Collet

• Optional 1/8" collet insert: 18432.

· Optional 6 mm collet insert: 18431.



#### Right Angle Die Grinder, .2 hp

- · Compact, lightweight design permits easy access to tight areas.
- Includes safety-lock lever; rear exhaust.
- Composite tool grip absorbs vibration and reduces cold air transmission to operator.

#### Model 18010 1/4" Collet

#### Model 18011 6 mm Collet

• Optional 1/8" collet insert: 18432.

• Optional 6 mm collet insert: 18431.



#### 7° Offset Die Grinder, .5 hp

#### Model 18020 1/4" Collet

- 7° offset handle offers added comfort and control.
- Includes safety-lock lever; front exhaust.
- Gearless design for reduced downtime and maintenance.
- Composite tool grip absorbs vibration and reduces cold air transmission to operator.





#### Die Grinder / Disc Sander Kit

#### Model 18015

- Kit offers two tools in one! Comes complete with accessories for easy conversion to Die Grinder or Disc Sander.
- Ideal for surface preparation, scuffing, deburring, etc.
- Includes 18010 Die Grinder (see above), locking-type backup pad (3" diameter), 1/4"-20 shank, 94300 Dynaswivel® (see page 223), assortment of 3" diameter abrasive discs (coated and non-woven nylon), all in durable carrying case.



Model Number	Motor hp (W)	Motor RPM	Sound Level	Maximum Air Flow SCFM (L/Min)	Hose I.D. Size Inch (mm)	Air Inlet Thread	Weight Pound (kg)	Length Inch (mm)	Height Inch (mm)
18000/18001	.2 (149)	25,000	80 dB(A)	28 (793)	3/8 (10)	1/4" NPT	1 (.45)	6-1/2 (165)	1-3/4 (44)
18010/18011	.2 (149)	20,000	78 dB(A)	19 (538)	3/8 (10)	1/4" NPT	1.3 (.59)	6-1/2 (165)	3 (76)
18020	.5 (373)	20,000	78 dB(A)	22 (623)	3/8 (10)	1/4" NPT	1.9 (0.9)	8 (203)	5-3/4 (146)

# **Cut-Off Wheel Tools**

7° Offset and Long Neck



**DYNASWIVEL® PAGE 223** 

**ACCESSORIES** 

**PAGE 222** 

**COUPLER/PLUG PAGE 228 ACCESSORIES** 

**PAGE 222** 

#### Portable Air Tools for the Value-Minded Professional

#### Model 18080 7° Offset Cut-Off Wheel Tool

- · Accepts optional Cut-Off Wheels, 3" in diameter with 3/8" center hole.
- 7° offset handle provides maximum comfort and control.
- · Gearless design for reduced downtime and maintenance.
- Front exhaust keeps work surface clear. 20,000 RPM.
- · Composite tool grip absorbs vibration and reduces cold air transmission to operator.
- Important: Speed of tool must not exceed maximum operating speed of accessory. Always use proper guards, wear eye gear and body protection.



#### Model 18075 Long Neck Cut-Off Wheel Tool

- Accepts optional Cut-Off Wheels. 3" in diameter with 3/8" center hole.
- Extension design offers easy access to tight or confined areas. Design also allows for easier straight-type cuts. Also offers improved visibility of work piece.
- Rear exhaust; 20,000 RPM.
- · Composite tool grip absorbs vibration and reduces cold air transmission to operator.
- Important: Speed of tool must not exceed maximum operating speed of accessory. Always use proper guards, wear eye gear and body protection.



# Impact Wrench

**Pin Retainer Design for Single Socket Use** 



#### Model 18063 Impact Wrench, 1/2" Drive

- · For efficient loosening and tightening of bolts, lug nuts, etc. Pistol grip with easy on/off trigger.
- · Tool's pin retainer design offers optimum long-term use of single socket.
- · Ideal for industrial operators employing one socket per wrench.
- Adjustable torque settings (torque: 600 ft./lbs.).
- 7,000 RPM; rear exhaust.



Model Number	Motor hp (W)	Motor RPM	Sound Level	Maximum Air Flow SCFM (L/Min)	Hose I.D. Size Inch (mm)	Air Inlet Thread	Weight Pound (kg)	Length Inch (mm)	Height Inch (mm)
18063	_	7,000	89 dB(A)	28 (793)	3/8 (10)	1/4" NPT	6 (2.7)	7-3/4 (197)	7-3/4 (197)
18075	.5 (373)	20,000	87 dB(A)	28 (793)	3/8 (10)	1/4" NPT	2 (0.9)	12 (305)	3-1/2 (89)
18080	.5 (373)	20,000	85 dB(A)	22 (623)	3/8 (10)	1/4" NPT	2.2 (1)	8-3/4 (222)	5 (127)

# **Right Angle Buffers**

3", 5"-8" Diameters



DYNAJET PAGE 224

ACCESSORIES
PAGE 222

FOR POLISHING BUFFS 3" (76 mm), 5"-8" (127 mm-203 mm) diameters SEE PAGE 239

#### Portable Air Tools for the Value-Minded Professional

#### Right Angle Buffer, 3" Diameter

- Tool includes 50126 Hook-Face Backup Pad (3" dia.) and 90034 Wool Buff (3-1/2" dia.).
- · Ideal for buffing and polishing in small areas.
- Built-in speed control.
- 3/8"-24 male spindle. Safety-lock lever. Rear exhaust.

Model 18055 *2,300 RPM* Model 18056 *3,200 RPM* 



#### Right Angle Buffer/Spot Sander Kit

#### **Model 18015**

 Excellent kit for spot repair and buffing/polishing. Angle-head tool design permits access to difficult areas.

#### Includes:

- 18055 2,400 RPM tool
- 50122 3" Hook-Face Backing Pad (3/8"-24)
- 90027 3" Terry Cloth Bonnet
- 90028 3" Synthetic Wool Pad
- 90034 3" Natural Wool Pad
- 90038 3" White Polishing Foam Pad
- 90044 3" Yellow Cutting Foam Pad
- 95723 4 oz. Finesse Creme

- 95727 4 oz. Dynabrade Glaze
- 54034 Random Orbit Sanding Head
- 54018 1-1/4" Sanding Pad
- 93191 Sample 9-Micron 1-1/4" Abrasive Discs
- 94300 Dynaswivel®
- Wrenches for Accessory Changes
- · Deluxe Storage/Carry Case





#### Right Angle Buffer, 5"-8" Diameter

#### **Model 18050**

- 0 2,500 RPM free speed. Accepts 5" to 8" diameter buffs.
- Insulated handle reduces cold air transmission to the operator.
- 5/8"-11 male spindle.
- · Lightweight and compact in size.
- Rear exhaust, variable speed safety-lock lever throttle.
- · Soft-grip handle can be positioned for right or left hand operation.
- Backup pad (50853) and polishing bonnet (90082) sold separately.

Model Number	Motor hp (W)	Motor RPM	Pad Size Inch (mm)	Sound Level	Maximum Air Flow SCFM (L/Min)	Hose I.D. Size Inch (mm)	Spindle Thread	Weight Pound (kg)	Length Inch (mm)	Height Inch (mm)
18050	.7 (522)	0-2,500	5-8 (127-203)	80 dB(A)	27 (765)	3/8 (10)	5/8"-11 Male	5.3 (2.4)	12 (305)	4 (102)
18055	.4 (298)	2,300	3 (76)	87 dB(A)	28 (793)	3/8 (10)	3/8"-24 Male	2 (0.9)	10-3/8 (263)	2-1/2 (63)
18056	.4 (298)	3,200	3 (76)	87 dB(A)	28 (793)	3/8 (10)	3/8"-24 Male	2 (0.9)	10-3/8 (263)	2-1/2 (63)

# **Pistol Grip Buffer**

#### **Accepts 3" Diameter Buffing Accessories**



DYNASWIVEL® PAGE 223

ACCESSORIES PAGE 222

Portable Air Tools for the Value-Minded Professional

Model 18068 3/8"-24 Thread

- Operates at 2,500 RPM, ideal for a variety of buffing applications.
- Includes 50126 Hook-Face Backing Pad, for accepting optional buffs and bonnets 3" (76 mm) in diameter (see Versatility Kit on page 189).
- Ergonomic pistol grip design enhances operator comfort.
- To run 92295 RED-TRED® Eraser Disc Assembly, order optional 55066 Adapter (converts 3/8"-24 spindle thread to 5/8"-11 thread).



Model Number	Motor hp (W)	Motor RPM	Pad Dia. Inch (mm)	Sound Level	Max. Air Flow SCFM (LPM)	Spindle Thread	Air Inlet Thread	Weight Pound (kg)	Length Inch (mm)	Height Inch (mm)
18068	.18 (134)	2,500	3 (72)	80 dB(A)	23 (651)	3/8"-24	1/4" NPT	1.7 (0.8)	5 (128)	6-3/8 (162)
18069	.18 (134)	2,500	4 (102)	80 dB(A)	23 (651)	5/8"-11	1/4" NPT	2.5 (1.1)	5.3 (135)	7 (178)
18072	.18 (134)	2,500	4 (102)	80 dB(A)	23 (651)	M14x2	1/4" NPT	2.5 (1.1)	5.3 (135)	7 (178)

Additional Specifications: Air Pressure 90 PSIG (6.2 Bar)

# **Dual-Piston Sander**

#### **In-Line Sander**

#### Achieve Consistent Finishes on Large Work Surfaces

#### **Model 18066**

- 2,500 strokes per minute.
- Long board air-powered sander, two-handed operation.
- Accepts 2-3/4" wide x 17" long (70 mm x 432 mm) abrasive sheets.
- Includes rubber backup pad, 2-3/4" wide by 16" long (70 mm x 406 mm), with clips for securing abrasive sheets.





Model	Maximum Air Flow	Air Pressure	Air Inlet	Weight	Stroke Length	Pad Size	Paper Size
Number	SCFM (LPM)	PSIG (Bar)	Thread	Pound (kg)	Inch (mm)	Inch (mm)	Inch (mm)
18066	14 (396)	90 (6.2)	1/4" NPT	6 (2.7)	1 (25)	2-3/4 x 16 (70 x 406)	

## **RED-TRED® Eraser Disc Tools**

For Use With RED-TRED® Eraser Disc (Page 247)



DYNAJET PAGE 224

ACCESSORIES PAGE 222

#### Ideal for Removing Decals, Pinstriping & Tapes

#### RED-TRED® Eraser Disc Pistol Grip Tool

• Fast graphics removal in pistol grip design!

# Model 18069 *5/8"-11 Thread* Model 18072 *M14x2 Thread*

- Model 18069 includes 92295 RED-TRED® Disc Assembly (5/8"-11 thread).
- Model 18072 includes 92296 RED-TRED® Disc Assembly (M14x2 thread).
- · Efficiently removes graphics, decals, pinstriping and tape without harming the paint.
- · Ergonomic pistol grip design enhances operator comfort.
- Tool is also ideal for running optional buffing accessories (see Versatility Kit).



For best results slowly pull tool toward you while moving it side-to-side, applying light to medium pressure. Start tool OFF work surface, then move tool OFF surface before stopping it.

FOR RED-TRED® ERASER DISCS SEE PAGE 247



#### Pistol Grip Eraser Disc/Buffing Versatility Kit

· Everything needed for graphics removal and buffing!

#### 18071 Kit

- 18068 Pistol Grip Buffer (see page 188), with 50126 Hook-Face Backing Pad
- 92295 RED-TRED® Eraser Disc Assembly (5/8"-11 thread)
- 90027 Terry Cloth Pad and 90080 Sheepskin Pad
- 90038 Polishing Foam Pad and 90044 Foam Cutting Pad
- 55066 Spindle Thread Adapter (converts 3/8"-24 thread to 5/8"-11)
- 95281 Open-End Wrench (19 mm)



#### RED-TRED® Eraser Disc Standard Duty Tool

#### Model 18067 5/8"-11 Thread, .4 hp

- 2,300 RPM right angle tool includes 92295 RED-TRED® Eraser Disc Assembly.
- Compact, comfortable design easily reaches into tight areas.
- Rear exhaust tool is speed-mated for optimum performance.
- Offers greater visibility on work surface. Includes fully adjustable side handle.



#### RED-TRED® Eraser Disc Heavy-Duty Tool

#### Model 51510 5/8"-11 Thread, .7 hp Model 51511 M14x2 Thread, .7 hp

- More powerful tool is ideal for aggressive applications.
- 2,500 RPM variable-speed tool includes 92295 RED-TRED® Eraser Disc Assembly.
- · Comfortable side handle is adjustable for left or right hand use.

Model Number	Motor hp (W)	Motor RPM	Pad Dia. Inch (mm)	Sound Level	Max. Air Flow SCFM (LPM)	Air Inlet Thread	Weight Pound (kg)	Length Inch (mm)	Height Inch (mm)
18067	.4 (298)	2,300	4 (105)	82 dB(A)	28 (793)	1/4" NPT	3 (1.4)	11-7/8 (301)	2-3/4 (71)
18069/18072	.18 (134)	2,500	4 (102)	80 dB(A)	23 (651)	1/4" NPT	2.5 (1.1)	5.3 (135)	7 (178)
51510/51511	.7 (522)	2,500	4 (105)	80 dB(A)	27 (765)	1/4" NPT	5 (2.7)	12-1/2 (319)	4-1/4 (108)

Additional Specifications: Air Pressure 90 PSIG (6.2 Bar)





# ABRASIVE MACHINERY

Bench & Pedestal Belt Grinders	191
Bench & Pedestal Disc Grinder	193
Versatility Grinder	194
Electric Tool Post Grinder	200

Air Tool Post Grinder	.201
SuperFinisher	202
Coolant Filtration System	203



## **Bench & Pedestal Belt Grinders**

#### **Versatile Three-Wheel Belt Grinding Machine**

#### Powers Abrasive Belts 2" wide by 60" long (51 mm x 1,524 mm)

FOR ABRASIVE BELTS
2" wide x 60" long
(51 mm x 1,524 mm)
SEE PAGE 272

NEW Dynabrade Bench & Pedestal Belt Grinder is ideal for a variety of applications, including grinding, deburring, finishing, shaping, fitting, plus removing flash and parting lines. Machine design allows smooth grinding from contact wheel, and sanding or finishing from slack of belt. Offered in complete range of electrical configurations (see chart below).


#### Models 67900 - 67913

- Amazing versatility grind from contact wheel or platen; finish from slack of belt.
- Fully guarded to meet all OSHA standards.
- · Work rest is adjustable to ensure accurate angle grinding.
- Quick and easy belt change minimizes downtime and increases efficiency.

 Can be bench-mounted or attached to optional 67500 adjustable Pedestal Stand, as shown.

 Optional 67965 Vacuum Scoop also available, for efficient capture of dust and debris.





Model Number	Motor hp (W)	Full Load Amperage	Voltage/Phase/Frequency	SFPM (SM/Min)	Sound Level	Weight Pound (kg)	Height Inch (mm)	Width Inch (mm)	Length Inch (mm)
67900	1.5 (1,119)	12.1	115 / 1 / 60	8,000 (2,438)	85 dB(A)	110 (50)	27 (686)	21 (533)	20 (508)
67901	1.5 (1,119)	6	230 / 1 / 60	8,000 (2,438)	85 dB(A)	110 (50)	27 (686)	21 (533)	20 (508)
67902	1.5 (1,119)	4.6	230 / 3 / 60	8,000 (2,438)	85 dB(A)	110 (50)	27 (686)	21 (533)	20 (508)
67903	1.5 (1,119)	2.3	460 / 3 / 60	8,000 (2,438)	85 dB(A)	110 (50)	27 (686)	22 (559)	20 (508)
67904	3 (2,238)	3	230 / 3 / 60	8,000 (2,438)	85 dB(A)	120 (54)	27 (686)	22 (559)	20 (508)
67905	3 (2,238)	3	460 / 3 / 60	8,000 (2,438)	85 dB(A)	120 (54)	27 (686)	21 (533)	20 (508)
67906	1.5 (1,119)	15.2	115 / 1 / 60	4,000 (1,219)	85 dB(A)	110 (50)	27 (686)	21 (533)	20 (508)
67907	1.5 (1,119)	7.6	230 / 1 / 60	4,000 (1,219)	85 dB(A)	110 (50)	27 (686)	21 (533)	20 (508)
67908	1.5 (1,119)	4.8	230 / 3 / 60	4,000 (1,219)	85 dB(A)	110 (50)	27 (686)	21 (533)	20 (508)
67909	1.5 (1,119)	2.4	460 / 3 / 60	4,000 (1,219)	85 dB(A)	110 (50)	27 (686)	21 (533)	20 (508)
67910	3 (2,238)	8.6	230 / 3 / 60	4,000 (1,219)	85 dB(A)	120 (54)	27 (686)	22 (559)	20 (508)
67911	3 (2,238)	4.3	460 / 3 / 60	4,000 (1,219)	85 dB(A)	120 (54)	27 (686)	22 (559)	20 (508)
67912	1.5 (1,119)	20	115 / 1 / 60	800-8,000 (244-2,438)	85 dB(A)	110 (50)	27 (686)	21 (533)	20 (508)
67913	1.5 (1,119)	10	230 / 1 / 60	800-8,000 (244-2,438)	85 dB(A)	110 (50)	27 (686)	21 (533)	20 (508)

## **Bench & Pedestal Belt Grinders**

#### **Versatile Two-Wheel Belt Grinding Machine for Heavy Duty Use**

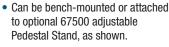
#### Powers Abrasive Belts 2-1/2" wide by 60" long (64 mm x 1,524 mm)

NEW Dynabrade Bench & Pedestal Belt Grinder is ideal for heavy duty grinding applications, working from the contact wheel or platen pad. Machine design allows rotation of housing from vertical to horizontal positions, for optimum grinding efficiency. Offered in complete range of electrical configurations (see chart below).

FOR ABRASIVE BELTS
2-1/2" wide x 60" long
(64 mm x 1,524 mm)
NOT INCLUDED




- Grind from contact wheel or platen; ideal for countless heavy duty applications.
- Fully guarded to meet all OSHA standards.
- · Work rest is adjustable to ensure accurate bevel grinding.
- Quick and easy belt change minimizes downtime and increases efficiency.



 Optional 67966 Vacuum Scoop also available, for efficient capture of dust and debris.





Model Number	Motor hp (W)	Full Load Amperage	Voltage/Phase/Frequency	SFPM (SM/Min)	Sound Level	Weight Pound (kg)	Height Inch (mm)	Width Inch (mm)	Length Inch (mm)
67800	1.5 (1,119)	12.1	115 / 1 / 60	8,000 (2,438)	85 dB(A)	110 (50)	29 (737)	21 (533)	29 (737)
67801	1.5 (1,119)	6	230 / 1 / 60	8,000 (2,438)	85 dB(A)	110 (50)	29 (737)	21 (533)	29 (737)
67802	1.5 (1,119)	4.6	230 / 3 / 60	8,000 (2,438)	85 dB(A)	110 (50)	29 (737)	21 (533)	29 (737)
67803	1.5 (1,119)	2.3	460 / 3 / 60	8,000 (2,438)	85 dB(A)	110 (50)	29 (737)	21 (533)	29 (737)
67804	3 (2,238)	3	230 / 3 / 60	8,000 (2,438)	85 dB(A)	120 (54)	29 (737)	22 (559)	29 (737)
67805	3 (2,238)	3	460 / 3 / 60	8,000 (2,438)	85 dB(A)	120 (54)	29 (737)	22 (559)	29 (737)
67806	1.5 (1,119)	15.2	115 / 1 / 60	4,000 (1,219)	85 dB(A)	110 (50)	29 (737)	21 (533)	29 (737)
67807	1.5 (1,119)	7.6	230 / 1 / 60	4,000 (1,219)	85 dB(A)	110 (50)	29 (737)	21 (533)	29 (737)
67808	1.5 (1,119)	4.8	230 / 3 / 60	4,000 (1,219)	85 dB(A)	110 (50)	29 (737)	21 (533)	29 (737)
67809	1.5 (1,119)	2.4	460 / 3 / 60	4,000 (1,219)	85 dB(A)	110 (50)	29 (737)	21 (533)	29 (737)
67810	3 (2,238)	8.6	230 / 3 / 60	4,000 (1,219)	85 dB(A)	120 (54)	29 (737)	22 (559)	29 (737)
67811	3 (2,238)	4.3	460 / 3 / 60	4,000 (1,219)	85 dB(A)	120 (54)	29 (737)	22 (559)	29 (737)
67812	1.5 (1,119)	20	115 / 1 / 60	800-8,000 (244-2,438)	85 dB(A)	110 (50)	29 (737)	21 (533)	29 (737)
67813	1.5 (1,119)	10	230 / 1 / 60	800-8,000 (244-2,438)	85 dB(A)	110 (50)	29 (737)	21 (533)	29 (737)

## **Bench & Pedestal Disc Grinders**

#### **Versatile Disc Grinding Machine for Countless Applications**

#### Powers Abrasive Discs 12" (305 mm) in Diameter

FOR ABRASIVE DISCS 12" (305 mm) diameter NOT INCLUDED

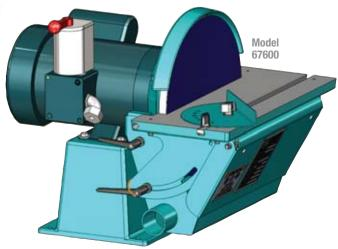
NEW Dynabrade Bench & Pedestal Disc Grinder is ideal for a variety of applications, including grinding and deburring castings or fabricated parts. Also used for shaping, flat grinding and contouring on metal, wood and plastic. Machine design allows quick disc change, and easy adjustment of work table for optimum efficiency. Offered in complete range of electrical configurations (see chart below).

#### Models 67600 - 67605

- Adjustable work table with miter ensures accurate angle grinding.
- · Runs in forward and reverse modes.
- Fully guarded with adjustable work rest to meet all OSHA standards.
- Quick and easy disc change minimizes downtime and increases efficiency.







## **67500 Pedestal Stand** *For All Bench & Pedestal Models*

- Quick and easy height adjustment, from 28" to 38" high.
- · Rigid assembly with capacity up to 300 pounds.
- 1/4" steel tool mount plate and pedestal base.

Model Number	Motor hp (W)	Full Load Amperage	Voltage/Phase/Frequency	RPM	Sound Level	Weight Pound (kg)	Height Inch (mm)	Width Inch (mm)	Length Inch (mm)
67600	1 (746)	13.4	115 / 1 / 60	1,725	70 dB(A)	90 (41)	17 (432)	21 (533)	18 (457)
67601	1 (746)	6.7	230 / 1 / 60	1,725	70 dB(A)	90 (41)	17 (432)	21 (533)	18 (457)
67602	1.5 (1,119)	20	115 / 1 / 60	500-1,725	70 dB(A)	90 (41)	17 (432)	21 (533)	18 (457)
67603	1.5 (1,119)	10	230 / 1 / 60	500-1,725	70 dB(A)	90 (41)	17 (432)	21 (533)	18 (457)
67604	1.5 (1,119)	6.9	230 / 3 / 60	500-1,725	70 dB(A)	90 (41)	17 (432)	21 (533)	18 (457)
67605	1.5 (1,119)	3.6	460 / 3 / 60	500-1,725	70 dB(A)	90 (41)	17 (432)	21 (533)	18 (457)

# **Versatility Grinder**

#### **Electric Abrasive Belt Machine**



CONTACT ARMS PAGE 196

ACCESSORIES PAGE 195

FOR ABRASIVE BELTS 1/4"-2" wide x 72" long (6 mm-51 mm x 1,829 mm) SEE PAGE 270

#### Ideal for an Extensive Variety of Finishing Applications

- Versatility Grinder powers 72" abrasive belts in widths from 1/4" to 2", to provide a wide variety of finishing solutions.
- Ideal for use on castings and forgings, turbine blades, medical implants, investment castings and more.
- Each model on page includes 67212 Contact Arm (see page 198).
- Sleek, compact design for easy space-saving set up.
- Combines linear tracking adjustment with conventional pivot tracking, for optimum belt tracking control.
- · Adjustable air belt tensioning; pivoting arm assembly.
- Includes efficient through-housing vacuum port (see page 195 for optional Vacuum Scoop Assembly).

#### Variable Speed Models

 Design allows change of belt direction from forward to reverse.

 Model 64900
 600 - 4,000 SFPM, 115 V (AC)

 Model 64901
 600 - 4,000 SFPM, 230 V (AC)

 Model 64902
 2,000 - 8,000 SFPM, 230 V (AC)

 Model 64903
 2,000 - 8,000 SFPM, 460 V (AC)

#### Fixed Speed Models

· Forward direction only.

**Model 64904** *5,400 SFPM, 115 V (AC)* **Model 64905** *5,400 SFPM, 230 V (AC)* 

#### Variable Speed Model

• Design allows change of belt direction from forward to reverse.

#### **Model 64881** *600 - 4,000 SFPM, 230 V (AC)*

- This model carries the CE (European Conformity) mark, signifying that it complies with all essential requirements of relevant European health, safety and environmental protection legislation.
- Shown with optional Vacuum Scoop Assembly (see page 195).







Model Number	Motor hp (W)	Abrasive Belt Size Inch (mm)	Max. SFPM (SM/Min)	Voltage	Phase	Frequency	Weight Pound (kg)	Length Inch (mm)	Height Inch (mm)
64881	1 (746)	1/4-2 (6-51) x 72 (1,829)	600-4,000 (183-1,219)	230	1	50 Hz	120 (55)	33 (838)	22 (559)
64900	1 (746)	1/4-2 (6-51) x 72 (1,829)	600-4,000 (183-1,219)	115	1	50/60 Hz	120 (55)	33 (838)	22 (559)
64901	1 (746)	1/4-2 (6-51) x 72 (1,829)	600-4,000 (183-1,219)	230	1	50/60 Hz	120 (55)	33 (838)	22 (559)
64902	3 (2,232)	1/4-2 (6-51) x 72 (1,829)	2,000-8,000 (610-2,438)	230	3	50/60 Hz	120 (55)	33 (838)	22 (559)
64903	3 (2,232)	1/4-2 (6-51) x 72 (1,829)	2,000-8,000 (610-2,438)	460	3	50/60 Hz	120 (55)	33 (838)	22 (559)
64904	1.5 (1,119)	1/4-2 (6-51) x 72 (1,829)	5,400 (1,647)	115	1	50/60 Hz	120 (55)	33 (838)	22 (559)
64905	1.5 (1,119)	1/4-2 (6-51) x 72 (1,829)	5,400 (1,647)	230	1	50/60 Hz	120 (55)	33 (838)	22 (559)

# **Versatility Grinder**

#### **Electric Abrasive Belt Machine**



CONTACT ARMS PAGE 196

ACCESSORIES BELOW

FOR ABRASIVE BELTS
2" wide x 72" long
(51 mm x 1,829 mm)
SEE PAGE 273

#### Ideal for an Extensive Variety of Finishing Applications

#### "Slack Action," Variable Speed Model

 Machine offers simplified design that eliminates belt tension rollers to reduce maintenance costs.

• Design also allows greater use of abrasive belt slack areas. Operator has flexibility to finish workpiece on belt slack in a variety of positions, for optimum efficiency.

• Grind on Contact Wheel for fast material removal, then polish with slack of belt.

• Ideal for use on castings and forgings, turbine blades, medical implants, golf club parts, piping, investment castings and more.

 Linear belt tracking adjustment works with conventional tracking system for superior abrasive belt control.

• Heavy-duty, 2" dia. x 2" wide Contact Arm (67215) included.

#### **Model 64860**

600 - 4,000 SFPM, 115 V (AC), 1 hp

#### Model 64861

600 - 4,000 SFPM, 230 V (AC), 1 hp

#### Model 64862

2,000 - 8,000 SFPM, 230 V (AC), 3 hp

#### Model 64863

2,000 - 8,000 SFPM, 460 V (AC), 3 hp



Model Number	Motor hp (W)	Abrasive Belt Size Inch (mm)	Max. SFPM (SM/Min)	Voltage	Phase	Frequency	Weight Pound (kg)	Length Inch (mm)	Height Inch (mm)
64860	1 (746)	2 (51) x 72 (1,829)	600-4,000 (183-1,219)	115	1	50/60 Hz	120 (55)	33 (838)	22 (559)
64861	1 (746)	2 (51) x 72 (1,829)	600-4,000 (183-1,219)	230	1	50/60 Hz	120 (55)	33 (838)	22 (559)
64862	3 (2,237)	2 (51) x 72 (1,829)	2,000-8,000 (610-2,438)	230	3	50/60 Hz	120 (55)	33 (838)	22 (559)
64863	3 (2,237)	2 (51) x 72 (1,829)	2,000-8,000 (610-2,438)	460	3	50/60 Hz	120 (55)	33 (838)	22 (559)

# **Versatility Grinder Accessories**

1 hp Electric Motor Variable Speed

#### 64870

1 hp (746 W),115 Volt,1 Phase, 50/60 Hz



• 1 hp (746 W), 230 Volt, 1 Phase, 50/60 Hz

1.5 HP Electric Motor Fixed Speed

#### 64872

• 1.5 hp (1,119 W), 115 Volt, 1 Phase, 50/60 Hz

#### 64873

• 1.5 hp (1,119 W), 230 Volt, 1 Phase, 50/60 Hz

#### 3 hp Electric Motor Variable Speed

#### 64874

 3 hp (2,237 W), 230 Volt, 3 Phase, 50/60 Hz

#### 64875

• 3 hp (2,237 W), 460 Volt, 3 Phase, 50/60 Hz

#### Vacuum Scoop Assembly

#### 64932

 Attaches to "thru-housing" vacuum port, for efficient collection of sanding debris.

# Platen Assembly 64962 • Ideal for

• Ideal for platen grinding.

#### Vacuum Adapter

#### 64923

• For connection to 2-1/2" (63mm) dia. vacuum hose.

#### Pedestal Assembly

#### 64895

 For easy positioning of machine.
 Frees up additional work space.



Part Number	Comments	Belt Size	Contact Wheel Assembly (includes bearing and shaft)	Platen Pad
11200	Work on broad areas     Leave in-line scratch     Blend spot welds     Maximum	1/2" x 72"	11088 5/8" dia. x 3/8" wide, rubber	11025 1/2" wide
11201	Enter channels as small as 7/16"     2,000 SFPM Maximum	1/2" x 72"	11068 5/16" dia. x 3/8" wide, steel	11027 1/2" wide
11202	• Enter 5/16" x 3/4" openings • 2,000 SFPM Maximum	1/4" x 72"	11074 5/8" dia. x 1/8" wide, rubber	11032 1/4" wide
11203	Grind over contact wheel or platen Order 11312 for heavy-duty, or 11325 for steel platen version 4,000 SFPM Maximum	1/2" x 72"	11078 5/8" dia. x 3/8" wide, rubber	11025 1/2" wide
11204	Unique offset design Strap polishing is easy 4,000 SFPM Maximum	1/8", 1/4", 5/16" or 1/2" x 72"	11080 1" dia. x 3/8" wide, radiused rubber	None
11206	Order 11326 for heavy-duty steel construction version     4,000 SFPM Maximum	5/8" or 3/4" x 72"	11282 3/4" dia. x 5/8" wide, rubber	11109 3/4" wide
11220, 11300, 11301, 11341	Offset design and miniature contact wheels     2" strap polish in offset	11220: 5/8" or 3/4" x 72"	11220: 11352 5/16" x 5/8" wide, steel	None
	area; polish turbine blades and other contours • 2,000 SFPM Maximum	All Others: 1/2" x 72"	11300: 11332 1/4" x 3/8" wide, steel	None
	_,,,,,,,,,,,,,,,,,,,,,,,,,,,,,,,,,,,,,,		11301: 11068 5/16" x 3/8" wide, steel	None
			11341: 11342 5/16" x 3/8" wide, rubber	None
11280	• Grind corners, enter grooves, strap polish waximum • "V" shape wheel	1/8" or 1/4" x 72"	11086 1" dia. x 3/8" wide, urethane, tapered	None
11286	11024 Steel Platen available     6-3/4" workable reach     4,000 SFPM Maximum	1/2" x 78"	11078 5/8" dia. x 3/8" wide	11025 1/2" wide
11287	Grind on wheel or platen 5-1/4" reach 4,000 SFPM Maximum	5/8"or 3/4" x 74-1/2"	11282 3/4" x 5/8" wide, rubber	11109 3/4" wide
11314	File round openings as small as 7/16" 2,000 SFPM Maximum	1/4" x 72"	11066 5/16" dia. x 1/8" wide, steel	11034 1/4" wide
11320 Offset Arm	For flat grinding using platen at or near corners and edges of large radius round     Contact wheel is offset to prevent gouging     4,000 SFPM Maximum	1/2" x 72"	5/8" dia. x 3/8" wide, rubber	11026 1/2" wide
11321	Work on contact wheel or platen pad     2,000 SFPM Maximum	1/2" x 72"	11070 7/16" dia. x 3/8" wide, rubber	11025 1/2" wide
11322	Guide-cut • 4,000 SFPM Maximum     Removes raised material within     .020" or less without undercutting	1/2" x 72" 60 to 80 grit	11090 5/8" dia. x 3/8" wide, rubber	None
11329	Extra length arm     17" workable reach     4,000 SFPM Maximum	1/2" x 98"	11078 5/8" dia. x 3/8" wide, rubber	11025 1/2" wide
11330	• Enter 1/2" x 1/2" openings • 2,000 SFPM Maximum	1/4" x 72"	11072 7/16" dia. x 1/8" wide, brass	11034 1/4" wide
11337	Enter channels as narrow as 9/16"     2,000 SFPM Maximum	1/2" x 72"	11076 7/16" dia. x 3/8" wide, steel	11027 1/2" wide
	I.	<u> </u>	I	

Part Number	Comments	Belt Size	Contact Wheel Assembly (includes bearing and shaft)	Platen Pad
11350	Excellent for cleaning oxide off electrical bus bars     Arm has a 12" workable reach     2,000 SFPM Maximum	3/4" x 88"	11352 5/16" dia. x 5/8" wide, steel	Optional 3/4" wide
11360	Unique offset design     Grind over contact wheels or strap polish     4,000 SFPM Maximum	1/2" x 72"	11078 5/8" dia. x 3/8" wide, rubber	None
15321	<ul><li>For flat grinding using platen pad</li><li>4,000 SFPM Maximum</li></ul>	1" x 72"	15320 3/4" dia. x 7/8" wide	15323 1" wide
15326	<ul><li>Allows for longer reach</li><li>Grind using platen pad</li><li>4,000 SFPM Maximum</li></ul>	1" x 78"	15320 3/4" dia. x 7/8" wide	15323 1" wide
15375	Great for strap polishing     6,000 SFPM Maximum	1" x 78"	15348 70 durometer 2" dia. x 1" wide, rubber	None
65133	Wide width for tight radius finishing     4,000 SFPM Maximum	1" x 72"	65135 70 durometer, flat 5/8" dia. x 1" wide, urethane	None
65182	3/8" (10 mm) wide radius wheel for blending     4,000 SFPM Maximum	1/4" to 1/2" x 72"	11080 70 durometer, radiused 1" dia. x 3/8" wide, urethane	11027 1/2" wide
67058	<ul><li>Offset design for strap finishing</li><li>2,000 SFPM Maximum</li></ul>	1/2" x 72"	11070 70 durometer 7/16" dia. x 1/2" wide, rubber	None
67200, 67201, 67202, 67203, 67237, 67242	Excellent for finishing shoulder areas as well as contact wheel grinding     CORSERM Maximum	67200 1" x 72"	11650 70 durometer, serrated 2" dia. x 1" wide, urethane	None
	• 6,000 SFPM Măximum	67201 3/4" x 72"	67045 70 durometer, serrated 2" dia. x 3/4" wide, urethane	None
		67202 5/8" x 72"	67044 70 durometer, serrated 2" dia. x 5/8" wide, urethane	None
		67203 1/2" x 72"	67043 70 durometer, serrated 2" dia. x 1/2" wide, urethane	None
		67237 1" x 72"	67326 50 durometer, 2" dia. x 1" wide flat smooth urethane	None
		67242 1" x 72"	67284 40 durometer, serrated 2" dia. x 5/8" wide, rubber	None
67204	Unique split wheel design allows grinding up against work area shoulders without arm interference     6,000 SFPM Maximum	1-1/2" x 72"	67181 70 durometer, serrated 2" dia., split wheel, urethane 2 Required	None
67205	<ul> <li>Unique split wheel design allows grinding up against work area shoulders without arm interference</li> <li>4,000 SFPM Maximum</li> </ul>	1-1/2" x 72"	67180 70 durometer 7/8" dia., split wheel, rubber 2 required	None
67206	<ul> <li>Using contact wheel, grind with 1-1/4" wide abrasives; 1-1/16" radius or greater</li> <li>6,000 SFPM Maximum</li> </ul>	1-1/4" x 72"	67101 70 durometer, serrated 2" dia. x 1-1/4" wide, urethane	None
67207	Using contact wheel, finish using 1-1/4" wide abrasives; 1/2" radius or greater 4,000 SFPM Maximum	1-1/4" x 72"	67107 70 durometer 7/8" dia. x 1-1/4" wide, urethane	None
67208	Soft durometer contact wheel with smooth face for fine finishing applications     6,000 SFPM Maximum	1-1/4" x 72"	67109 50 durometer, smooth 2" dia. x 1-1/4" wide, urethane	None
67209	70 durometer wheel provides a firm support for abrasive belt to allow base finishing of channel areas     8,000 SFPM Maximum	1/2" x 72"	67139 70 durometer, serrated 4" dia. x 1/2" wide, urethane	None

Polish contours without gouging workspace   1 1 1 1 1 1 1 1 1 1 1 1 1 1 1 1 1 1	Part Number	Comments	Belt Size	Contact Wheel Assembly (includes bearing and shaft)	Platen Pad
**B.000 SFPM Maximum	67210	workpiece	5/8" to 1" x 72"	11642 40 durometer, serrated, scoop	None
1.00	67211	tight radius work	1/2" to 1" x 72"	70 durometer, severe radius	None
1	67212	for grinding and finishing	1/2" x 72"	70 durometer	11025* Soft/sponge platen
To durometer, serrated or platen assembly   -6,000 SFPM Maximum   -6,000 SFPM Maximum	67213	incorporates a large diameter contact wheel and a raised platen assembly for complete finishing capabilities	2" x 78"	50 durometer, smooth	Hard/cork
*4,000 SFPM Maximum   2" x 72"   2" dia. x 2" wide, urethane	67214	the serrated contact wheel or platen assembly	1" x 72"	70 durometer, serrated	11605** Hard/cork platen
1-1/2" x72"   70 durometer, serrated   70 durometer, serrated   70 durometer, serrated   70 durometer, talt   70	67215, 67216	Aggressive grinding applications     4,000 SFPM Maximum		70 durometer, serrated	None
1-1/2" wide abrasives; 9/16" radius or greater				70 durometer, serrated	None
Work: use when extreme conformability is necessary.	67217	using 1-1/2" wide abrasives; 9/16" radius or greater	1-1/2" x 72"	70 durometer, flat	None
Castings, etc.	67218	work; use when extreme conformability is necessary.	1" x 72"	4" dia. x 1/2" wide	None
Grind, blend and polish welds; strap polish using slack of belt.	67219	Material removal applications, castings, etc.     6,000 SFPM Maximum	2" x 72"	2-3/4" dia. x 2" wide, rubber	None
• 2,000 SFPM Maximum   • Use 67238, 67239 for finishing in shoulder areas.   67221   11068   5/16" dia. x 3/8" wide, steel   None   67222   11352   11342   50 durometer   5/16" dia. x 3/8" wide, rubber   None   67238   1/2" x 72"   5/16" dia. x 3/8" wide, rubber   None   67238   1/2" x 72"   1364   40 durometer   5/16" dia. x 3/8" wide, rubber   None   67239   11364   40 durometer   5/16" dia. x 3/8" wide, rubber   1/2" x 72"   16" dia. x 3/8" wide, rubber   None   16" dia. x 3/8" wide, rubber   11" x 72"   16" dia. x 3/8" wide, rubber   11" x 72"   11620   40 durometer, rubber   40 durom	67220, 67221, 67222, 67223, 67238, 67239	<ul> <li>Great for strap polishing</li> </ul>			None
11352   11352   5/16" dia. x 5/8" wide, steel   None		<ul><li>2,000 SFPM Maximum</li><li>Use 67238, 67239 for</li></ul>			None
1/2" x 72"   50 durometer   5/16" dia. x 3/8" wide, rubber   67238   11342   50 durometer   5/16" dia. x 3/8" wide, rubber   67239   11364   40 durometer   7/16" dia. x 3/8" wide, rubber   67224   1 1620   40 durometer, rubber   4" dia. x 1" wide, smooth   67226, 67227   4 Access tight areas   2,000 SFPM Maximum   67226   11049   3/16" dia. x 3/8" wide, steel   3-1/8" reach, 3 required   None   1/2" x 72"   11049   3/16" dia. x 3/8" wide, steel   3-1/8" reach, 3 required   None   1/2" x 72"		nnisning in shoulder areas.	67222 3/4" x 72"	11352 5/16" dia. x 5/8" wide, steel	None
1/2" x 72"   50 durometer   5/16" dia. x 3/8" wide, rubber   67239   11364   40 durometer   7/16" dia. x 3/8" wide, rubber   67224   • Grind, blend and polish welds; strap polish using slack of belt.				50 durometer	None
67224  • Grind, blend and polish welds; strap polish using slack of belt. • 8,000 SFPM Maximum  • Access tight areas • 2,000 SFPM Maximum  1/2" x 72"  40 durometer 7/16" dia. x 3/8" wide, rubber 40 durometer, rubber 4" dia. x 1" wide, smooth  67226 1/2" x 72"  11620 40 durometer, rubber 4" dia. x 1" wide, smooth  None 3/16" dia. x 3/8" wide, steel 3-1/8" reach, 3 required				50 durometer	None
strap polish using slack of belt.  • 8,000 SFPM Maximum  • Access tight areas • 2,000 SFPM Maximum  67226 • 11049 3/16" dia. x 3/8" wide, steel 3-1/8" reach, 3 required			67239 1/2" x 72"	11364 40 durometer	None
• 2,000 SFPM Maximum  1/2" x 72"  3/16" dia. x 3/8" wide, steel 3-1/8" reach, 3 required	67224	strap polish using slack of belt.	1" x 72"	40 durometer, rubber	None
C7927 11040 None	67226, 67227	Access tight areas     2,000 SFPM Maximum	67226 1/2" x 72"	3/16" dia. x 3/8" wide, steel	None
1/2" x 78" 1/2" x 78" 3/16" dia. x 3/8" wide, steel 6-1/2" reach, 3 required			67227 1/2" x 78"	11049 3/16" dia. x 3/8" wide, steel 6-1/2" reach, 3 required	None

<sup>\*</sup> Also accepts 11026 Hard/Cork and 11027 Thin Platen

<sup>\*\*</sup> Also accepts 11604 Soft/Sponge Platen

Part Number	Comments	Belt Size	Contact Wheel Assembly (includes bearing and shaft)	Platen Pad
67228	Cutlery contact arm assembly for use on Versatility Grinder model 64860     8,000 SFPM Maximum	2" x 72"	67122 50 durometer, smooth 4" dia. x 2" wide, Rubber	11839 Hard/cork platen
67229	• 9" workable reach • 2,000 SFPM Maximum	1/4" x 82"	11074 5/8" dia. x 1/8" wide, rubber	11032 1/4" wide
67230	Using contact wheel, finish using 1-1/4" wide abrasives; 1/2" radius or greater 4,000 SFPM Maximum	1-1/4" x 72"	67105 50 durometer 7/8" dia. x 1.2" wide, flat urethane	None
67239	Grind and polish implants     2,000 SFPM Maximum	1/4" x 72"	11072 7/16" x 1/8" crowned brass	None
67245	Turbine blade clusters Great for strap polishing in offset areas 2,000 SFPM Maximum	1/2" x 72"	11332 1/4" dia. x 3/8" wide, flat steel	None
67250	Polish and Grind with slack of belt     6,000 SFPM Maximum	1/2"-2" x 96"	Slack Arm	None
67251	Polish golf club heads     Soft face excellent for polishing and blending     8,000 SFPM Maximum	2" x 82"	67285 6" x 1-1/2" wide, coated fabric	None
67264	Excellent for finishing shoulder areas as well as contact wheel grinding     6,000 SFPM Maximum	2" x 72"	67263 1-1/2" x 2" wide, flat rubber	None
67278	Work stop and guide keep grind perpendicular     Tight radius finishing     4,000 SFPM Maximum	1" x 72"	65135 5/8" x 1" wide, flat urethane	None

# **Contact Arm Extenders**

#### **Versatility Grinder Contact Arm Extenders**

- Allows use of longer abrasive belts! Versatility Grinder accepts standard 72" long abrasive belts. These extenders allow use of longer belts, as indicated.
- For use with only Versatility Grinder Contact Arms.

#### 67270 Extender

For 84" long belts

#### 67271 Extender

• For 90" long belts

#### 67272 Extender

• For 96" long belts

#### 67273 Extender

• For 102" long belts



# **Electric Tool Post Grinder**



**CONTACT WHEELS PAGE 201** 

**ACCESSORIES** 

**FOR ABRASIVE BELTS** 

2" wide x 36" or 48" long (51 mm x 914 mm, 1,219 mm)

SEE PAGE 272

#### **Electric Abrasive Belt Machine**

#### For Outer Diameter Grinding, Surface Preparation and Finishing

#### For 2" Wide x 48" Long Belts • Mounts to Standard Lathes

- · Air-powered belt tensioning. Easily accessible belt-tracking and air belt-tensioning adjustments.
- Easy-to-dress Contact Wheel. 90 durometer fixed Contact Wheel (66619) is standard. Uses flexible diamond and other abrasive belts.
- Also accepts optional 66621 Contact Wheel (50 durometer).
- · Coolant nozzle with adjustable flow valve.

#### Fixed Speed Models

#### Model 65750 7,200 SFPM Model 65751 6,000 SFPM

- · Fixed speed for faster cutting.
- · Water-tight on/off switch and built-in ammeter measures load.

# Drip-pans (included) catch and deflects stray coolant.

#### Variable Speed Models

#### Model 65752 230 Volt, 2,500-10,500 SFPM **Model 65753** 460 Volt, 2,500-10,500 SFPM

• These models include a variable speed rate motor. A digital display shows the operating speed and can be adjusted via keypad to any desired belt speed, even when the tool is in operation. Display also shows load percentage on the motor itself.



Ideal for use on steel, hard chrome, tungsten carbide, ceramics, thermal spray.

Model Number	Motor hp (W)	Motor RPM	Max. SFPM (SM/Min)	Voltage	Phase	Frequency	Weight Pound (kg)	Length Inch (mm)	Height Inch (mm)	Width Inch (mm)
65750	3 (2,237)	3,450	7,200 (2,187)	230	1	60 Hz	108 (49)	19 (483)	18 (457)	17 (432)
65751	3 (2,237)	2,850	6,000 (1,823)	230	1	60 Hz	108 (49)	19 (483)	18 (457)	17 (432)
65752	3 (2,237)	N/A	2,500-10,500 (762-3,200)	230	3	50/60 Hz	108 (49)	19 (483)	18 (457)	17 (432)
65753	3 (2,237)	N/A	2,500-10,500 (762-3,200)	460	3	50/60 Hz	108 (49)	19 (483)	18 (457)	17 (432)

Additional Specifications: Air Pressure 90 PSIG (6.2 Bar)

#### For 2" Wide x 36" Long Belts

- Air-powered belt tensioning. Easily accessible belt-tracking and air belt-tensioning adjustments.
- 90 durometer fixed Contact Wheel (65338) is standard. Uses flexible diamond and other abrasive belts. See page 201 for more Contact Wheels.
- · Coolant nozzle with adjustable flow valve.
- · Rigidly mounts to all standard lathes.

Model 64991 60 Hz, 4,500 SFPM Model 64993 50 Hz, 4,500 SFPM

· These models feature air-powered belt tensioning.

Model 65014 60 Hz, 4,500 SFPM Model 65016 50 Hz, 4,500 SFPM

These models feature a manual tensioning lever.



Model Number	Motor hp (W)	Motor RPM	Max. SFPM (SM/Min)	Voltage	Phase	Frequency	Weight Pound (kg)	Length Inch (mm)	Height Inch (mm)	Width Inch (mm)
64991	2 (1,491)	3,450	4,500 (1,367)	230	1	60 Hz	89 (40)	16 (406)	13-1/2 (343)	17 (432)
64993	2 (1,491)	2,850	4,500 (1,367)	230	1	50 Hz	89 (40)	16 (406)	13-1/2 (343)	17 (432)
65014	2 (1,491)	3,450	4,500 (1,367)	230	1	60 Hz	89 (40)	16 (406)	13-1/2 (343)	17 (432)
65016	2 (1,491)	2,850	4,500 (1,367)	230	1	50 Hz	89 (40)	16 (406)	13-1/2 (343)	17 (432)

# **Air Tool Post Grinder**

#### **Air-Powered Abrasive Belt Machine**



CONTACT WHEELS BELOW

ACCESSORIES RFI OW

FOR ABRASIVE BELTS 1-1/2" wide x 24" long (38 mm x 610 mm) SEE PAGE 272

#### For Outer Diameter Grinding, Surface Preparation, Finishing

For 1-1/2" Wide x 24" Long Belts

#### Model 66402

- Lightweight only 19 lbs. (8.6 kg)!
- For use on metal, glass, stone, rubber, ceramic, carbide composites and other hard-to-grind materials.
- Use with standard lathes. Simple tool holder mounting. Holds close tolerances.
- · Rigid stainless steel and aluminum alloy machine construction.
- Surface finishes of 2-3 Ra obtainable using micron-grade abrasive belts.
- Reduce surface finish on materials prior to a superfinishing process.
- In-line belt tracking prevents uneven belt stretching as found on conventional belt tracking arrangements.
- Fingertip controls for both motor on/off and adjustable air-belt tensioning.
- · Cutaway housing allows working into workpiece shoulders from right to left.
- 66430 Plain-Faced Contact Wheel, 1-1/2" wide x 4" diameter (38 mm x 102 mm) is 70 durometer, with other densities and styles available.



Model	Motor	Motor	Maximum Air Flow	Maximum	Air Inlet	Hose Size	Weight	Length	Height	Width
Number	hp (W)	RPM	CFM (SCFM)	SFPM (SM/Min)	Thread	Inch (mm)	Pound (kg)	Inch (mm)	Inch (mm)	Inch (mm)
66402	1.86 (1,387)	7,200	9 (66)	4,700 (1,428)*	3/8" NPT	1/2 (13)	19 (8.6)	15 (381)	10 (254)	

Additional Specifications: Air Pressure 90 PSIG (6.2 Bar) \*At Maximum Load

#### Accessories for Models 64991, 64993, 65014, 65016

#### **Tool Post Grinder Contact Wheels**

Part Number	Diameter Inch (mm)	Width Inch (mm)	Face Material		
65237	4 (102)	2 (51)	70 Duro Rubber		
65338*	4 (102)	2 (51)	90 Duro Rubber		
65339	4 (102)	2 (51)	50 Duro Rubber		
65340	4 (102)	2 (51)	Steel		

<sup>\*</sup>Standard on machine. All include 2 each of 97502 Bearing.

#### **65415 Slack Belt Attachment**

- 2" (51 mm) x 36" (915 mm).
- Specialized contact arm assembly allows slack polishing of workpieces up to 20" (508 mm) diameter.



# Accessories for Models 65750-65753

#### 66643 Slack Belt Attachment

- 2" (51 mm) x 48" (122 cm).
- Specialized contact arm assembly allows slack polishing of workpieces up to 20" (508 mm) diameter.





#### **Accessories for Model 66402**

#### **Contact Wheel Assembly Parts** (Sold Separately)



**66417** Contact Wheel Shaft



**66432** Contact Wheel



**97516**Contact Wheel Bearing

97435 Retaining Ring

#### 66402 Tool Post Grinder Contact Wheels

Part Number	Diameter Inch (mm)	Width Inch (mm)	Face Material
66429	4 (102)	1-1/2 (38)	50 Duro Plain Neoprene
66430	4 (102)	1-1/2 (38)	70 Duro Plain Neoprene
66431	4 (102)	1-1/2 (38)	90 Duro Plain Neoprene
66432	4 (102)	1-1/2 (38)	70 Duro Serrated Neoprene
66433	4 (102)	1-1/2 (38)	90 Duro Serrated Neoprene

#### 66439 Mount

 Allows offset tool installation for "facing" passes.





# **SuperFinisher**

#### **Slow-Speed Microfinishing Machine**



**COOLANT FILTRATION PAGE 203** 

> **ACCESSORIES PAGE 203**

FOR MICROFINISHING ROLLS 1"-4" wide (25 mm-102 mm) SEE PAGE 287

#### Achieves Consistent, Repeatable Finishes



SuperFinisher achieves repeatable high-quality finishes on cylindrical parts and rolls. Moving microfinishing rolls as slowly as 1/16" per minute, finishes are achieved of less than 1 Ra, and are repeatable at any time! Ideal on tungsten carbide, chilled iron, stainless steel, tool steel, forged steel, chrome plating, nickel, brass, copper, aluminum, epoxy, thermal spray, composites, stone, ceramics, polyurethane, rubber and nylon. For industries including steel mills, paper mills, textiles, aluminum rolls, film extruders, decorative stainless, copper foil electron-deposition and more.

#### **Adjustable Abrasive Roll Feed**

Adjustable from 1/6" to 1-1/2" per minute, allowing abrasive to be fully consumed, eliminating waste of expensive abrasives.

#### **Adaptable Control Box**

Mounts on back or side of SuperFinisher or remotely with optional 15' flexible conduit for optimal customization to your lathe.

#### **Locking Controls**

Control knobs lock to maintain exact repeatability. Also reduces the possibility of setting changes if machine is bumped.

#### **Precision Air Pressure Regulator**

Ensures a uniform contact force between the workpiece and roller.

Allows 2" shoulder

clearance on workpiece.

#### **Changeable Contact** 5" Diameter Wheels **Contact Wheel**

1". 2". 3" and 4" wide Contact Wheels are mountable for a variety of applications.

#### **Mounting Bracket**

Has ground face for easier setup. Mounts to lathe in less than 5 minutes!

#### Features & Benefits

#### Model 64000 115 Volt

#### Model 64001 230 Volt

**Maintenance Hour Meter** 

Allows operator to see when to grease bushings on the

oscillating head, extending the service life of unit.

- Mounts to standard machine shop lathes in 5 minutes!
- Constantly advances new abrasive at a speed from 1/16" to 1-1/2" per minute.
- · Precision air pressure regulator ensures a uniform contact force between the workpiece and roller.
- Abrasive speeds as low as 1/16" means utilizing all the abrasive, extending the abrasive life and eliminating re-use of roll with possible variance in finish. Designed with new diamond abrasives in mind.
- Replaces polishing steps using diamond super-abrasives and lapping film, finishes less than 1 Ra are attainable.
- Compact design makes the unit easier to fit onto almost any size lathe, and provides good visibility of workpiece.
- Balanced oscillating head with adjustable 0-15 cycles/second for smooth operation.
- Front-of-lathe or back-of-lathe mounting configuration for user preference or lathes without reverse rotation.
- No tools needed to change abrasive rolls. Simple pneumatic clamping mechanism for quick abrasive changes.
- GFI protection.

Model Number	Length Inch (mm)	Width Inch (mm)	Height Inch (mm)	Machine Weight Pound (kg)	Motor hp (W)	Oscillation Amplitude	Electrical Volts / Phase / Hz	Air Inlet Thread	Abrasive Advance Inch (mm) Per Minute
64000	32 (813)	13 (330)	18 (457)	115 (52.16)	.5 (373)	1/4"	115 / 1 / 60	1/4" NPT	1/16 (1.53) - 1-1/2 (38)
64001	32 (813)	13 (330)	18 (457)	115 (52.16)	.5 (373)	1/4"	230 / 1 / 60	1/4" NPT	1/16 (1.53) - 1-1/2 (38)
64003	32 (813)	13 (330)	18 (457)	115 (52.16)	.5 (373)	1/4"	230 / 1 / 50	1/4" NPT	1/16 (1.53) - 1-1/2 (38)



# **SuperFinisher Accessories**

#### **Contact Wheel Assemblies**



Wheel Duro	1" wide (25 mm)	2" wide (51 mm)	3" wide (76 mm)	4" wide (102 mm)		
50	63980	63983	63986	63989		
70	63981	63984	63987	63990		
90	63982	63985	63988	63991		

#### **15' Extended Length Conduit**

#### Part No. 63979

- Use to mount control box remotely.
- Order a quantity of 2 for 30' length (maximum).
- Factory installed.



# **Coolant Filtration System**

Superfinishing requires very clean coolant. If the coolant is not filtered, the grinding residue will act as an abrasive slurry, which can affect the final finish. Dynabrade's 68000 Coolant Filtration System filters the coolant to  $1\mu$ , eliminating this problem.

Model 68000 115 Volt, 1 Phase Model 68100 230 Volt, 1 Phase Model 68101 230 Volt, 3 Phase

- 120 Volt System for easy hookup.
- 2-stage filters to prevent 1-micron filter from clogging prematurely.
- 40 gallon tank removable for cleaning.
- · Unit on casters for easy portability.
- Compact construction.
- Transparent Tank for viewing coolant level.
- Easy access for changing filters.
- Self-priming Centrifugal Pump.
- · GFI protection.

#### **Replacement Filters**

#### 66631

. 1-micron Disposable Filter Cartridge.

#### 66635

· 5-micron Disposable Filter Cartridge.



Model Number	Motor hp (W)	Flow Rate Per Minute	Voltage	Phase	Frequency	Weight Pound (kg)	Length Inch (mm)	Height Inch (mm)	Width Inch (mm)
68000	.5 (373)	1.5 gal.	115	1	60 Hz	103 (46.7)	36 (914.4)	28 (711.2)	28 (711.2)
68100	.5 (373)	1.5 gal.	230	1	60 Hz	103 (46.7)	36 (914.4)	28 (711.2)	28 (711.2)
68101	.5 (373)	1.5 gal.	230	3	60 Hz	103 (46.7)	36 (914.4)	28 (711.2)	28 (711.2)



# SOURCE CAPTURE SYSTEMS

Downdraft Sanding Tables	.205
Metal Capture Downdraft Table	.207
Metal Capture Downdraft Station	.208
Electric Portable Vacuum System	.209
Electric Industrial Portable Vacuum	.211
Electric Portable Vacuum Accessories	.214
Pneumatic Portable Vacuum System	.215
Vacuum Hoses & Cuffs	216

Conversion Kits, Swivel Adapters, Accessories	218
Dust Collection Receptacles, Self-Contained Systems	219
Downdraft Table Replacement Filters Respirator Masks	
Random Orbital Sander Overskirt Shrouds	220
Disc Sander Vacuum Shrouds, Conversion Kits	221
Pencil Grinder Vacuum Shrouds	221



## **Downdraft Sanding Tables Eliminate Airborne Dust and Contaminants While Sanding**

#### Products on this page not available in Europe.

(See page 206 for European models.)

## For Use with Non-Metallic Surfaces Only

#### Standard Duty Tables

Model 64201 Working Area of 33" W x 41" L Model 64699 Working Area of 33" W x 60" L Model 64700 Working Area of 36" W x 72" L

- · Ideal for use with vacuum or non-vacuum tools.
- Dual filtration accepts MERV 8 pleated paper filters, 20" W x 25" L. (Models 64201 and 64699 include two filters; model 64700 includes three.) See page 220.
- Each model also includes one pre-filter blanket.
- Rhino Linings® coated tabletop surface is durable and anti-slip.
- 5" diameter casters allow easy maneuverability of table.
- · Two handy storage compartments for tools and accessories.
- · Two convenient dust-tight electric outlets.



See Downdraft Table Replacement Filters on page 220

#### **Heavy Duty Table**

#### **Model 64657** *Working Area of 48" W x 96" L*

- Includes eight 20" x 25" paper filters (64658) and four 16" x 25" paper filters (64659).
- Dual filtration pre-filter blanket and MERV 8 paper filters. (See page 220.)
- Up to 70% more filter area than competitive brands.
- · High quality reverse incline blowers. Heavy duty TEFC twin electric motors.
- · Base unit is all-metal construction with CNC milled 3/4" MDF tabletop.
- Anti-static, anti-slip mat (64970) is included, and available separately. Optional 5" diameter casters also available.



Model Number	Motor hp	Volts/Hz	Phase	Air Flow	Current Amps	Working Area Width Inch (mm)	Working Area Length Inch (mm)	Height Inch (mm)	Shipping Weight Pound (kg)
64201	1	115/60	1	3,000 CFM	13	33 (838)	41 (1,041)	36 (914)	275 (125)
64699	1	115/60	1	3,000 CFM	13	33 (838)	60 (1,524)	36 (914)	285 (129)
64700	1	115/60	1	3,000 CFM	13	36 (914)	72 (1,829)	36 (914)	365 (166)
64657	1.5 (Dual)	115/60	1	7,000 CFM	15	48 (1,219)	96 (2,438)	37 (940)	970 (440)
64205	1	230/60	1	3,000 CFM	7	33 (838)	41 (1,041)	36 (914)	275 (125)
64206	1	230/60	1	3,000 CFM	7	33 (838)	60 (1,524)	36 (914)	285 (129)
64207	1	230/60	1	3,000 CFM	7	36 (914)	72 (1,829)	36 (914)	365 (166)
64208	1	230/60	3	3,000 CFM	4	33 (838)	41 (1,041)	36 (914)	275 (125)
64209	1	230/60	3	3,000 CFM	4	33 (838)	60 (1,524)	36 (914)	275 (125)
64210	1	230/60	3	3,000 CFM	4	36 (914)	72 (1,829)	36 (914)	365 (166)
63208	1	460/60	3	3,000 CFM	2	33 (838)	41 (1,041)	36 (914)	275 (125)
63209	1	460/60	3	3,000 CFM	2	33 (838)	60 (1,524)	36 (914)	285 (129)
63210	1	460/60	3	3,000 CFM	2	36 (914)	72 (1,829)	36 (914)	365 (166)
64493	1	220/50	1	3,000 CFM	13	33 (838)	41 (1,041)	36 (914)	275 (125)
64490	1	220/50	1	3,000 CFM	13	33 (838)	60 (1,524)	36 (914)	285 (129)
64492	1	220/50	1	3,000 CFM	13	36 (914)	72 (1,829)	36 (914)	365 (166)

# **Downdraft Sanding Tables**

#### **Available in EUROPEAN COUNTRIES ONLY**

For Use with Non-Metallic Surfaces Only.
Eliminates Airborne Dust and Contaminants While Sanding.

#### Standard Duty Tables

#### Model 64202

Working Area of 84 cm x 104 cm (33" x 41")

#### Model 64203

Working Area of 84 cm x 152 cm (33" x 60")

#### Model 64204

Working Area of 91 cm x 183 cm (36" x 72")

- · Eliminates airborne dust and contaminants while sanding.
- Easy to clean and a very mobile solution for all work areas.
- Ideal for using non-vacuum, central vacuum, or self-generated portable vacuum tools.
- Rhino Linings® coated tabletop surface is durable and anti-slip.
- Dual filtration system accepts MERV 8 pleated paper filters (see page 220).



#### **Downdraft Table Accessory Pack**

#### Model 22070

- Option sold separately or already mounted on the Downdraft Table.
- The air manifold requires only one incoming airline and has 6 outgoing air plugs from the manifold, allowing up to 6 tools to be connected. No need to disconnect one tool in order to use a second tool, saving operation time.
- The Filter-Regulator-Lubricator (FRL) ensures that uncontaminated air is supplied to motors of pneumatic tools. Lubrication through the air supply reduces friction and wears in components of air motors.
- Includes On/Off air valve, 10681 Filter-Regulator-Lubricator, Air Manifold fitted with four 64689 1/4" air couplers, two 98270 3/8" air couplers, two 22057 vacuum ports, and all fittings and screws required for assembly.



#### Downdraft Tables Mounted with Accessory Pack

#### **Model 64192** Working Area of 84 cm x 104 cm (33" x 41")

Downdraft Table 64202 mounted with accessory pack Model 22070.

#### **Model 64193** *Working Area of 84 cm x 152 cm (33" x 60")*

Downdraft Table 64203 mounted with accessory pack Model 22070.

#### **Model 64194** Working Area of 91 cm x 183 cm (33" x 72")

Downdraft Table 64204 mounted with accessory pack Model 22070.

Model Number	Motor W	Volts/Hz	Phase	Vacuum Suction	Sound Level	Working Area Width	Working Area Length	Height	Shipping Weight
64202/64192	550 W (.75 hp)	230/50	1	1900 CFM	72 dB(A)	84 cm (33")	104 cm (41")	91 cm (36")	120 kg (264.5 lb.)
64203/64193	550 W (.75 hp)	230/50	1	1900 CFM	72 dB(A)	84 cm (33")	152 cm (60")	91 cm (36")	130 kg (286.6 lb.)
64204/64194	550 W (.75 hp)	230/50	1	1900 CFM	72 dB(A)	91 cm (36")	183 cm (72")	91 cm (36")	150 kg (330.7 lb.)

# **Metal Capture Downdraft Table**

#### **Capture Combustible Metal Grinding Particles in Water**

Ideal for Capturing Aluminum or Titanium Dust.
Utilized in Aircraft & Military Operations, Refineries, Foundries, More.

#### Meets These NFPA Requirements:

- Interlock Pneumatic Valve with Blower and Time-Delay. Tools operate only when Downdraft Table is running!
- Class II, Group E Explosion-Proof Motor
- Aluminum Top for Non-Spark Work Surface
- Non-Spark Aluminum Blower on Collector's Clean-Air Side
- Automatic Water Level Control
- Vented Sump (Main Tank)
- Low Voltage Control
- Lockable Fused Power Disconnect

#### Features & Benefits:

#### Models 64400 - 64405

- Working area of 36" wide x 60" long accommodates large work pieces.
- Includes casters for easy maneuvering; casters also lock securely into place.
- Choice of models that direct exhaust down, up, or to the side.
- · Overload protection / fused disconnect for safety.
- · Sturdy 12-gauge construction.
- Includes shields for both sides and back of table.
- Work piece capacity / load rating of 2,000 pounds.
- 42 gallon capacity; 1,800 CFM at 4" static pressure.
- Easy system maintenance. No paper filters to replace!







CE certification is pending for European countries. Please contact us for availability.

Model Number	Motor hp	Volts	Phase	Frequency	CFM	Exhaust Direction	Current Amps	Working Area Width Inch (mm)	Working Area Length Inch (mm)	Height Inch (mm)	Shipping Weight Pound (kg)
64400	3	230	3	60 Hz	1,800	Down	6	36 (914)	60 (1,524)	33 (838)	700 (318)
64402	3	230	3	60 Hz	1,800	Up	6	36 (914)	60 (1,524)	33 (838)	700 (318)
64404	3	230	3	60 Hz	1,800	Side	6	36 (914)	60 (1,524)	33 (838)	700 (318)
64401	3	460	3	60 Hz	1,800	Down	3.3	36 (914)	60 (1,524)	33 (838)	700 (318)
64403	3	460	3	60 Hz	1,800	Up	3.3	36 (914)	60 (1,524)	33 (838)	700 (318)
64405	3	460	3	60 Hz	1,800	Side	3.3	36 (914)	60 (1,524)	33 (838)	700 (318)

Additional Specifications: Sound Level 85 dB(A)

# **Metal Capture Downdraft Station**

#### **Entraps Combustible Filings & Dust in Air/Water Mixing Zone**

Ideal for Capturing Aluminum or Titanium Dust.
Utilized for Aircraft Maintenance, Medical Implants, Foundries, More.

#### Meets These NFPA Requirements:

- Interlock Pneumatic Valve with Blower and Time-Delay. Tools operate only when Downdraft Table is running!
- Class II, Group E Explosion-Proof Motor
- Aluminum Top for Non-Spark Work Surface
- Non-Spark Aluminum Blower on Collector's Clean-Air Side
- Automatic Water Level Control
- Vented Sump (Main Tank)
- Low Voltage Control
- Lockable Fused Power Disconnect

#### Features & Benefits:

#### Models 64300, 64304, 64350, 64354

- Greatly decreases potential flammability of work area, when removing material from volatile substances.
- Models 64300/64304 include working area 18" wide x 36" long.
- Models 64350/64354 include larger working area of 26" wide x 36" long.
- Unique "tabletop" design is available only from Dynabrade!
- Sturdy stainless steel construction, with powder coat finish.
- 25 gallon capacity; 1,000 CFM.
- · Overload protection / fused disconnect for safety.
- · Requires no tools to access internal compartment.
- Optional side shields are available.
- Easy system maintenance. No paper filters to replace!

#### **Optional Accessories:**

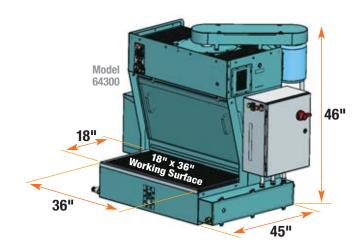
#### 64331 Side Shield Kit

· Increases dust capture when disc grinding.

#### 64330 Front & Side Shield Kit

• Includes clear panel to enclose work zone.





CE certification is pending for European countries. Please contact us for availability.

Model Number	Motor hp	Volts	Phase	Frequency	CFM	Current Amps	Sound Level	Working Area (W x L) Inch (mm)	Shipping Weight Pound (kg)
64300	1	230	3	60 Hz	1,000	3	85 dB(A)	18 x 36 (457 x 914)	461 (209)
64350	1	230	3	60 Hz	1,000	3	85 dB(A)	26 x 36 (660 x 914)	518 (235)
64304	1	460	3	60 Hz	1,000	1.5	85 dB(A)	18 x 36 (457 x 914)	461 (209)
64354	1	460	3	60 Hz	1,000	1.5	85 dB(A)	26 x 36 (660 x 914)	518 (235)

# **Electric Portable Vacuum System**

#### **Connect and Operate Two Tools Simultaneously**

#### For Vacuuming on Non-Metallic Surfaces Only

#### Models 61300-61311

- Choose from 9.9 (36 liters) or 17 gallon (64 liters) models. Dry vacuum only.
- Two-tool setup: two pneumatic outlets and two vacuum hose ports.
- Heavy-duty stainless steel drum. Drum can be removed for special applications or locations.
- 100 CFM vacuum flow.
- Electric configurations available for use outside USA see chart below.
- HEPA filtration (0.3 micron) with felt insert and paper bag.
- · Variable vacuum control; max flow internal pneumatic workings.
- Electronic thermal protection device prevents heat overload of motor.
- Includes disposable paper bag, which fits inside steel drum for convenient collection/disposal of debris. (Reorder part number 64682 for 9.9 gal. [36 L] vacuum; part number 80076 for 17 gal. [64 L] vacuum.)
- 7.5' (229 cm) water static lift/230 mbar vacuum.
- Two lightweight coaxial hoses, 1-1/4" (32 mm) dia. x 20' (6 m) long (see page 210).
- Auto on/off switch, 26' (8 m) electrical cord.
- UL (United States and Canada), CE and GOST approved/listed.
- Features Dynabrade's Composite-Style Couplers and Vacuum Hose Swivel Adapter.







#### See Portable Vacuum Accessories on Page 214!

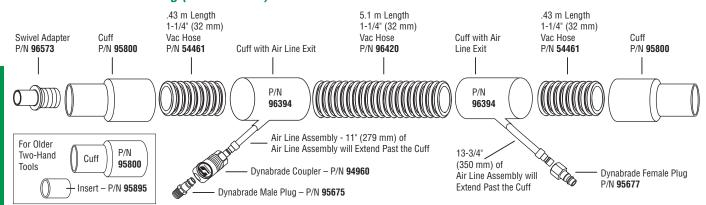
Model Number	Tank Size Gallon (Liter)	Voltage/ Frequency	Watts	Plug (Region)	Tool Air Pressure PSIG (Bar)	Water Static Lift Inch/cm/mbar	Sound Level	Shipping Weight Pound (kg)	Height Inch (mm)	Width Inch (mm)
61300	9.9 (36)	120V/60 Hz	1,300	US (US/Canada)	90 (6.2)	90/229/224	76 dB(A)	48.4 (22)	38-1/2 (98)	20-7/8 (53)
61301	17 (64)	120V/60 Hz	1,300	US (US/Canada)	90 (6.2)	90/229/224	76 dB(A)	61.6 (28)	44-7/8 (114)	27-5/8 (70)
61302	9.9 (36)	230V/50 Hz	1,400	UK (UK)	90 (6.2)	90/229/224	76 dB(A)	48.4 (22)	38-1/2 (98)	20-7/8 (53)
61303	17 (64)	230V/50 Hz	1,400	UK (UK)	90 (6.2)	90/229/224	76 dB(A)	61.6 (28)	44-7/8 (114)	27-5/8 (70)
61304	9.9 (36)	110V/60 Hz	1,300	UK (UK)	90 (6.2)	90/229/224	76 dB(A)	48.4 (22)	38-1/2 (98)	20-7/8 (53)
61305	17 (64)	110V/60 Hz	1,300	UK (UK)	90 (6.2)	90/229/224	76 dB(A)	61.6 (28)	44-7/8 (114)	27-5/8 (70)
61306	9.9 (36)	230V/50 Hz	1,400	CEE7/XVII (Europe)	90 (6.2)	90/229/224	76 dB(A)	48.4 (22)	38-1/2 (98)	20-7/8 (53)
61307	17 (64)	230V/50 Hz	1,400	CEE7/XVII (Europe)	90 (6.2)	90/229/224	76 dB(A)	61.6 (28)	44-7/8 (114)	27-5/8 (70)
61308	9.9 (36)	230V/50 Hz	1,400	None (International)	90 (6.2)	90/229/224	76 dB(A)	48.4 (22)	38-1/2 (98)	20-7/8 (53)
61309	17 (64)	230V/50 Hz	1,400	None (International)	90 (6.2)	90/229/224	76 dB(A)	61.6 (28)	44-7/8 (114)	27-5/8 (70)
61310	9.9 (36)	220V/60 Hz	1,400	(Far East)	90 (6.2)	90/229/224	76 dB(A)	48.4 (22)	38-1/2 (98)	20-7/8 (53)
61311	17 (64)	220V/60 Hz	1,400	(Far East)	90 (6.2)	90/229/224	76 dB(A)	61.6 (28)	44-7/8 (114)	27-5/8 (70)

# **Coaxial Vacuum Hose Assembly**

For Dynabrade Portable Vacuum Models 61300-61311

#### Part No. 94941

1-1/4" Diameter x 20' Long (32 mm x 6 m)

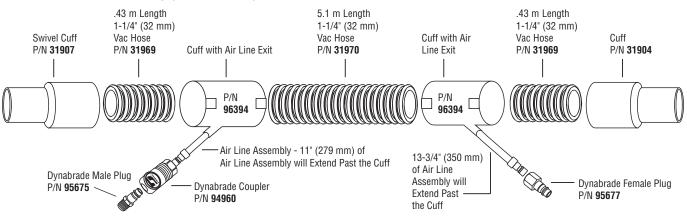


# **Conductive Vacuum Hose Assemblies**

For Dynabrade Portable Vacuum Models 61300-61311

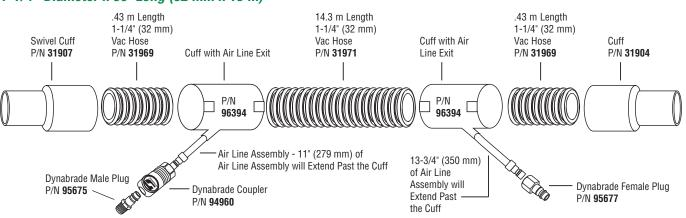
#### Part No. 31962

1-1/4" Diameter x 20' Long (32 mm x 6 m)



#### Part No. 31963

#### 1-1/4" Diameter x 50' Long (32 mm x 15 m)



# **Electric Industrial Portable Vacuum**

#### **Industrial Quality, for Dry or Wet Applications**

#### For Vacuuming on Non-Metallic Surfaces Only

#### Model 61500

- · Captures dust and debris for cleaner, safer workplace.
- Includes HEPA Filter Assembly, certified 99.97% efficient at 0.3 microns.
- Allows use of two tools simultaneously! Includes 31960 Conductive Hose Assembly with conductive Y-hose adapter, conductive dual hose and cuffs, plus dual air lines. (All accessories also sold separately.)
- 10 gallon (38 liter) dry capacity; 12 gallon (45 liter) wet capacity.
- 120 CFM vacuum flow.
- Sealed motorhead design protects motor components from dust, ensuring longer life.
- Three-position switch for automatic start-up of tool, or manual operation.
- 10-second "power down" delay allows debris to be cleared from hose after tool deactivation.
- Convenient warning light indicates filter needs replacing.
- · Large 10 gallon (38 liter) paper filter collection bag.
- Sturdy 20 gallon (76 liter) stainless steel tank.



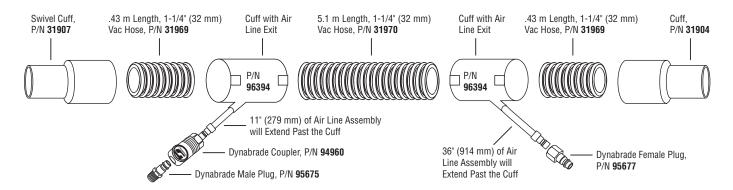
Model Number	Dry Capacity Gallon (Liter)	Wet Capacity Gallon (Liter)	Voltage/ Frequency	Watts	Plug (Region)	Air Pressure PSIG (Bar)	Water Static Lift Inch/cm	Weight Pound (kg)	Height Inch (mm)
61500	10 (38)	12 (45)	115V/50-60 Hz	1,400	USA/Canada/Mexico	90 (6.2)	88 (224)	64 (29)	40 (102)

# **Conductive Vacuum Hose Assembly**

For Use With 61500 Industrial Portable Vacuum

#### Part No. 31960

1-1/4" Diameter x 20' Long (32 mm x 6 m)



# **Electric Portable Vacuum System**

#### **Available in EUROPEAN COUNTRIES ONLY**

#### For Vacuuming on Non-Metallic Surfaces Only

- Ready for connection to Dynabrade vacuum-ready tools, these systems efficiently remove dust and debris, while providing versatility and portability.
- Dry vacuum only. Heavy duty stainless steel drum.
- Two-tool setup: two pneumatic outlets and two vacuum hose ports.
- HEPA filtration (0.3 micron) with felt insert and paper bag
- Classified in the dust class "M" in accordance with the European Standard EN 60335-2-69.
- Variable vacuum control.
- Electronic thermal protection device prevents heat overload of motor.
- · Heavy duty four-wheel trolley with easy tilt 'n clean drum. Drum can be removed for special applications or locations.
- Disposable paper bag fits inside steel drum for convenient collection/disposal of debris. One disposable paper bag included with vacuum. Part number 64682 for 36 L (9.9 gal.) vacuum; part number 80076 for 64 L (17 gal.) vacuum.
- Max flow internal pneumatic workings.
- 2.3 m (7.5') water static lift/230 mbar vacuum.
- Two lightweight coaxial hoses, 32 mm (1-1/4") dia. x 6 m (19.7') long.
- Auto on/off switch, 8 m (26-1/4') electrical cord.
- UL (United States and Canada), Gost and CE approved/listed.
- All models feature Dynabrade Composite-Style Couplers for maximum air flow to tools and easy connect/disconnect by single push-button action.
- Also includes Vacuum Hose Swivel Adapter. Lightweight vacuum hose connection swivels to add flexibility to your vacuum hose connection.





61296



NOTE: Dynabrade Portable Vacuum is to be used only when working on non-metallic surfaces.

Model Number	Capacity Liter (Gal.)	Voltage/ Frequency	Watts	Water Static Lift cm/Inch/mbar	Plug (Region)	Sound Level	Air Pressure Bar (PSIG)	Shipping Weight	Height cm (Inch)	Width cm (Inch)
61292	36 (9.9)	230V/50 Hz	1,400 W	229/90/230	UK (G-B)	76 dB(A)	6.2 (90)	22 kg (48.4 lb.)	98 (38-1/2)	53 (20-7/8)
61294	36 (9.9)	110V/60 Hz	1,300 W	229/90/230	UK (G-B)	76 dB(A)	6.2 (90)	22 kg (48.4 lb.)	98 (38-1/2)	53 (20-7/8)
61296	36 (9.9)	230V/50 Hz	1,400 W	229/90/230	CEE7/XVII (Europe)	76 dB(A)	6.2 (90)	22 kg (48.4 lb.)	98 (38-1/2)	53 (20-7/8)
61293	64 (17)	230V/50 Hz	1,400 W	229/90/230	UK (G-B)	76 dB(A)	6.2 (90)	28 kg (61.6 lb.)	114 (44-7/8)	70 (27-5/8)
61297	64 (17)	230V/50 Hz	1,400 W	229/90/230	CEE7/XVII (Europe)	76 dB(A)	6.2 (90)	28 kg (61.6 lb.)	114 (44-7/8)	70 (27-5/8)

#### **Vacuum Cartridge Filter**

• For use with European Portable Vacuum.

#### Part No. 80040 **HEPA Cartridge Filter**

- · True HEPA filtration is recognized as one of the most efficient air filtration methods available and has been proven to remove airborne particles.
- · Our HEPA Cartridge Filter is certified 99.97% efficient in capturing 0.3 micron respirable-size-particles. (One micron equals 1 millionth of a meter.)



#### **Pre-Filters**

- For use with European Portable Vacuum.
- Made of Polypropylene.
- · Creates a "Faraday" cage around the HEPA filter.
- · Prevents clogging.

#### Part No. 80041

 Pre-Filter used for 36L model Vacuum Systems.

#### Part No. 80039

 Pre-Filter used for 64L model Vacuum Systems.



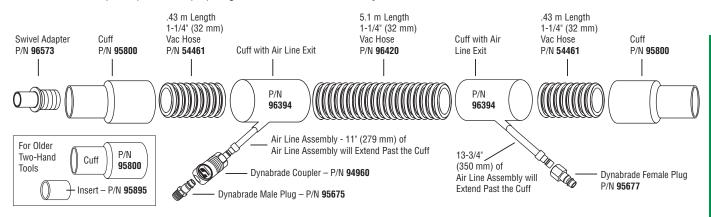
# **Coaxial Vacuum Hose Assemblies**

#### **For EUROPEAN Portable Vacuum Systems**

#### For use with Dynabrade Vacuum Systems

#### Part No. 94941

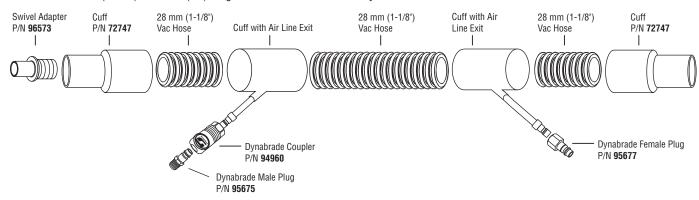
• Standard 32 mm (1-1/4") dia. x 6 m (20') Long Coaxial Vacuum Hose Assembly.



#### For use with Dynabrade Vacuum Systems

#### Part No. 72745

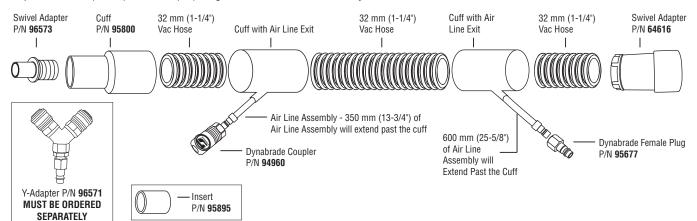
• Standard 28 mm (1-1/8") dia. x 6 m (20') Long Coaxial Vacuum Hose Assembly.



#### For use with Non-Dynabrade Vacuum Systems

#### Part No. 94943

• Optional 32 mm (1-1/4") dia. x 6 m (20') Long Coaxial Vacuum Hose Assembly.



# **Electric Portable Vacuum Accessories**

**Customize Your Portable Electric Vacuum System** 

#### **Vacuum Tray**

Part No. 96567 9.9 gallon (36 liters) Part No. 96563 17 gallon (64 liters)

- · A convenient, heavy duty storage tray for work-related items.
- Shown with optional **96581 Hanger**, ideal for hanging vacuum hoses.



#### **Vacuum Cleaning Kit**

#### Part No. 96558

- Includes 6' (1.8 m) long x 1-1/4" (32 mm) dia. vacuum hose, curved handle and two extension pipes along with round brush, crevice tool and coarse dirt nozzle attachments.
- For use with all electric portable vacuums.



#### **Conductive "Y" Connector & Inlet**

· Parts are carbon-impregnated to shield operator from electrostatic discharge (ESD).

#### Part No. 31968 **Conductive "Y" Connector**

· Connects two tools to vacuum simultaneously. (64686 Non-Conductive "Y" Connector also available.)

#### Part No. 31964 **Conductive Inlet**

 Allows attachment of "Y" Connector to Portable Vacuum.





#### **Locking-Front Wheel Assembly**

#### Part No. 80051

· Lock vacuum in place with the simple ease of a push-lock system.



#### **Replacement Brushes**

Part No. 80057 110 V - 60 Hz.

· Quantity of two.

Part No. 80058 230 V - 50 Hz.

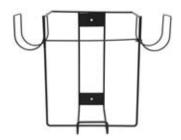
· Quantity of two.



#### **Wall Mount Bracket**

#### Part No. 96534

 Keep vacuum off floor for convenient storage.





#### **Vacuum Edge Guard**

#### Part No. 61361

- Non-marring protective edge allows vacuum unit to be placed on finished surfaces.
- · For use with 9.9 gallon (36 litres) models only.



#### **Cartridge Filters for Portable Vacuum Systems**

For Vacuum Models 61300-61311

#### Part No. 64683 Paper Cartridge Filter

 Cartridge filtration capturing one-micron respirable-size particles.



#### Part No. 64684 **HEPA Cartridge Filter**

- True HEPA filtration is recognized as one of the most efficient air filtration methods available and has been proven to remove airborne particles.
- Our HEPA Cartridge Filter is certified 99.97% efficient in capturing 0.3 micron respirable-size-particles. (One micron equals 1 millionth of a meter.)





# **Pneumatic Portable Vacuum System**

#### **For Use With Dynabrade Vacuum Tools**

#### For Vacuuming on Non-Metallic Surfaces Only

#### Model 64625

- Powerful industrial vacuum for commercial use, particularly where use of electric equipment is hazardous or where electric supply is not available.
- · Connect and operate two tools simultaneously.
- 10 gal. (37.8 liters) capacity; developed to be safe and portable.
- Top of the vacuum head is designed to work as a shelf to hold air tools, sandpaper, etc.
- 100 CFM vacuum flow.
- The filter element is water resistant and washable.
- · Also accepts optional 64630 HEPA Filter.
- Includes a set of five dust bags (Part No. 64627). Also sold separately.
- USA Government National Stock Number 7910015614879.

#### Model 64635

Includes two 64639 Conductive Coaxial Hose Assemblies.



Model 64625 10 Gallon/37.8 Liter, Dry Air-Powered Vacuum.

Model Number	Capacity Gallon (Liter)	Air Inlet Pressure PSIG (Bar)	Air Consumption SCFM (L/Min)	Static Lift Inch of water / cm of water / mbar	Sound Level	Shipping Weight Pound (kg)	Height Inch (mm)	Width Inch (mm)
		80 (5.5)	35 (991)	57 / 145 / 142			44 (1,118)	19 (483)
		90 (6.2)	37 (1,048)	60 / 152 / 149	73 dB(A) 48.4 (			
64625	10 (07 0)	95 (6.6)	41 (1,161)	67 / 170 / 167		40.4 (00)		
04023	10 (37.8)	100 (6.9)	44 (1,246)	70 / 178 / 174	73 UD(A)	48.4 (22)		
		105 (7.2)	45 (1,274)	73 / 185 / 182				
		110 (7.6)	47 (1,331)	76 / 193 / 189				

# **Disposable Bags**

#### For Dynabrade Electric & Pneumatic Portable Vacuum Systems

Part No.	Description	For Use With
50692	1-2 Micron (400/case)	95575 Bag 'n Box System and 54288 Bag 'n Box System
50693	1-2 Micron (24/pkg.)	95575 Bag 'n Box System and 54288 Bag 'n Box System
64682	5 Micron (10/pkg.)	Portable Vacuum Models 61300, 61302, 61304, 61306 and 61308
80076	5 Micron (10/pkg.)	Portable Vacuum Models 61301, 61303, 61305, 61307 and 61309
64627	Plastic (12/pkg.)	Portable Vacuum Model 64625
62004	5 Micron (12/pkg.)	Portable Vacuum Model 61500
64601	5 Micron (5/pkg.)	Portable Vacuum Model 64600 (discontinued)
64606	5 Micron (5/pkg.)	Portable Vacuum Model 64605 (discontinued)



# **Non-Conductive Vacuum Hoses**

#### **Configurations to Match Various Systems**

#### Ideal for Use with Dynabrade Vacuum Tools and Portable Vacuum Systems



Hose Diameter	Part No.	Length	Cuffs
0/48	52036	2-1/2' (76 cm)	1
3/4" (19 mm)	50834 5' (152 cm)		2
(10 11111)	95729	Specify - up to 50' (15-1/4 cm)	0*
	50638	18" (46 cm)	2
4.11	50682	6' (183 cm)	2
1" (25 mm)	95596	4-1/2' (137 cm)	1
(20 11111)	95709 10' (305 cm)		2
	95395	Specify - up to 50' (15-1/4 cm)	0**
	54201	4-1/2' (137 cm)	0
1-1/4" (32 mm)	54202	2 6' (183 cm)	
(02 11111)	54205	Specify - up to 50' (15-1/4 cm)	0
1-1/2" (38 mm)	95847	Specify - up to 50' (15-1/4 cm)	0

<sup>\*</sup>NOTE: Optional 95602 Factory-Installed Cuffs available



#### **Vacuum Hose Reduction Assembly**

96580 – Non-Conductive 31945 – Conductive

> 2" (51 mm) Non-Thread Tool Connection to 1-1/4" (32 mm) Vacuum Connection



- For connecting tools with 2" (51 mm) vacuum port to Dynabrade Portable Vacuum.
- Use to connect Dynabrade 8" (203 mm) dia. Central Vacuum Random Orbital and Gear-Driven Sanders.

# **Conductive Vacuum Hoses & Cuffs**

#### **Carbon-Impregnated to Shield Operator from Electrostatic Discharge (ESD)**

# Ideal for Use with Dynabrade Vacuum Tools and Portable Vacuum

- Conductive Vacuum Hoses & Cuffs shield operator from ESD, by surrounding the static charge and safely conducting it to ground.
- Conductive parts are carbon-impregnated and have no wearable coating.
   They provide permanent protection for the life of the hose or cuff.



#### **Conductive Vacuum Hoses**

Specify Length – up to 50' (15-1/4 cm)

Hose Diameter / Length	Part No.
1-1/4" (specify length)	31920
1" (specify length)	31921
1-1/2" (specify length)	31923
1" dia. x 6' long	31924
3/4" (specify length)	31925

#### **Conductive Hose Cuffs**

Connection (To Hose / To Tool)	Part No.
1" Thread / 1" Non-Thread	31900
1-1/2" Thread / 1" Non-Thread	31901
1-1/4" Thread / 1" Non-Thread	31902
1-1/4" Thread / 1-1/4" Non-Thread	31904
1-1/4" Thread / 1-1/4" Non-Thread - Swivel	31905
1-1/4" Thread / 1" Non-Thread - Swivel	31907
3/4" Thread / 3/4" Non-Thread	31908
1" Thread / 1-1/4" Non-Thread	31909
1-1/2" Thread / 1-1/4" Thread - Swivel	31914
1-1/2" Thread / 2" Non-Thread	31915
3/4" Thread / 1" Non-Thread	97180

<sup>\*\*</sup>NOTE: Optional 95599 Factory-Installed Cuffs available

# **Non-Conductive Vacuum Hose Cuffs**

# **Configurations to Match Various Systems**

### Ideal for Use with Dynabrade Vacuum Tools and Portable Vacuum Systems

Part Number	Connection to Vacuum Hose	Hose Cuff	Connection to Vacuum Tool
95601	3/4" Thread		3/4" Non-Thread
95396	1" Thread		1" Non-Thread
54208	1" Thread		1-1/4" Non-Thread
95894	1-1/4" Thread	insert to mount to tool's vacu	1" Non-Thread
		Thiself to mount to tool's vacu	um oduet directly
96006	1-1/4" Thread	Swivel Cuff	1" Non-Thread
	— Includes 95895	Insert to mount to tool's vacu	ium outlet directly
96004	1-1/4" Thread	Swivel Cuff	1-1/4" Non-Thread
95800	1-1/4" Thread		1-1/4" Non-Thread
0	- Includes 95895	Insert to mount to tool's vacu	um outlet directly
96412	1-1/4" Thread  Use to	o connect two 1-1/4" (32 mm)	1-1/4" Thread
96413	1-1/4" Thread		1-1/2" Thread

Part Number	Connection to Vacuum Hose	Hose Cuff	Connection to Vacuum Tool
96300	1-1/4" Thread	Includes water line port	1-1/4" Thread
96414	1-1/4" Thread		1-1/2" Non-Thread
96103	1-1/2" Thread	5 Insert to mount to tool's vacu	1" Non-Thread
	Includes 95090	Thiself to mount to tool 3 vacu	um outlet unectly
96104	1-1/2" Thread	Geeps the air line out of the wa	1" Non-Thread
		teeps the all line out of the wa	
96102	1-1/2" Thread		1-1/4" Non-Thread
0	— Includes 95895	Insert to mount to tool's vacu	um outlet directly
95699	1-1/2" Thread		1-1/4" Non-Thread
97051	1-1/2" Thread		2" Non-Thread
95700	2-1/4" Thread		1-1/4" Non-Thread
Inc	ludes 95699 Cuff A	Adapter and 95698 Swivel Cuf	f (2" [51 mm])
95698	2-1/4" Thread	Swivel Cuff	2" Non-Thread

# Vacuum Conversion Kits

# For Dynabrade Random Orbital Sanders

- Pad diameter determines which kit is right for your tool.
- Conversion Kit allows user to change tool into desired vacuum configuration.





Pad Diameter	Converts Tool To	Kit Part Number
3-1/2" (89 mm)	Self-Generated Vacuum	57118
3-1/2" (89 mm)	Central Vacuum	57119
5" (127 mm)	Self-Generated Vacuum	57120
5" (127 mm)	Central Vacuum	57121
6" (152 mm)	Self-Generated Vacuum	57122
6" (152 mm)	Central Vacuum	57123

# Vacuum Hose Swivel Adapters

# **SWIVELS for Tool Maneuverability**

- Ideal for Dynabrade Random Orbital Sanders.
- 1" (25 mm) connection to tool.

# Part No. 96572 1" Swivel Adapter

• 1" (25 mm) connection to vacuum hose.

#### Part No. 96573 1-1/4" Swivel Adapter

• 1-1/4" (32 mm) connection to vacuum hose.











# Vacuum Hose Assemblies/Accessories

### **Vacuum Hose/Air Line Assembly**

#### Part No. 95820

#### 1" (25 mm) Dia. x 10' (3 m) Long

- · For use with Dynabrade Random Orbital Sanders.
- 95709 Flex Hose: 1" (25 mm) x 10' (3-1/4 m) long with cuffs.
- 95816 Air Line: 1/4" (6 mm) dia. x 11' (3.375 m) long
- 95362 Rubber Connectors.



#### **Vacuum Hose Cover**

#### Part No. 95986

#### 5' (1.5 m) Long Cloth Cover

- · Covers air line and vacuum hose (not included).
- · Eliminates damage from hose dragging on the work surface.



### **Rubber Connectors**

# Part No. 95362 (5/pkg.)

 Used to strap tool air line to tool's vacuum hose for easy "all-in-one" maneuverability.



# **Dust Collection Receptacles**

Easily Attach to Dynabrade Self-Generated Vacuum Tools

### Mini-Reusable Felt Bag

#### Part No. 50694



 One-micron filter rating. Bag traps over 99% of vacuum particles one micron or larger.

### **Reusable Felt Bag**

# Part No. 50683 Hook-Face Closure

- 14-1/2" (368 mm) long x 7-1/2" (191 mm) wide.
- One-micron filter rating. Bag traps over 99% of vacuum particles one micron or larger.



### **Reusable Felt Bag**

# Part No. 56304 Zipper-Lock Closure

- 14-1/2" (368 mm) long x 7-1/2" (191 mm) wide.
- One-micron filter rating. Bag traps over 99% of vacuum particles one micron or larger.



# **Durable Box Receptacle**

#### Part No. 95575

- A pre-punched hole accepts 1" (25 mm) diameter Dynabrade vacuum hoses.
- Houses paper vacuum bag.
- Paper bag reorder (50692 400/case), (50693 24/pkg).



# **Self-Contained Dust Collection Systems**

# **Easily Attach to Dynabrade Self-Generated Vacuum Tools**

### **Mini-Flex-Hose System**

#### Part No. 54284

- 95580 Air Line 1/4" (6 mm) dia. x 28" (711 mm) long.
- 50638 Flex-Hose 1" (25 mm) dia. x 18" (457 mm) long.
- 50694 Mini-Reusable Felt Bag.



### **6' (1.8 m) Long Flex-Hose Systems**

1" (25 mm) dia. 50682 Flex-Hose

#### Part No. 50617

• Includes 50683 Bag with hook-face closure.

#### Part No. 56303

• Includes 56304 Bag with zipper-lock closure.

#### 1-1/4" (32 mm) dia. 54202 Flex-Hose

#### Part No. 54218

• Includes 50683 Bag with hook-face closure.

#### Part No. 54219

• Includes 56304 Bag with zipper-lock closure.



### "Bag-in-Box" System

#### Part No. 54290

- Includes: 95361 Air Line, 5' (1.5 m) long, 50682 Flex-Hose (1" [25 mm] dia. x 6' [1.8 m] long) and 95575 Durable Box Receptacle (to house bag and store tool).
- Sample paper bag included. Paper bag reorder: 50692 (400/case) or 50693 (24/pkg.)



# "Bag-In-Bag" System

#### Part No. 54288

- 50692 Disposable Vacuum Bag fits inside reusable 50697 Mesh-Style Bag, which attaches to operator's belt for added maneuverability.
- Includes: 50682 Flex Hose (1"
  [25 mm] dia. x 6' [1.8 m] long),
  95361 Air Line (1/4" 96 mm) dia. x
  5' [1.5 m] long) and 94996 Belt Strap.



# Downdraft Table Replacement Filters

# For Use with Dry Downdraft Sanding Tables

#### Filters for Standard Duty Tables (Pages 205-206)

Part Number	Filter Description	Dimensions (W x L x D)	Filter Quantity in Table (33" x 41" and 33" x 60")	Filter Quantity in Table (36 x 72")
64671	Pleated Panel Filter	20" x 25" x 2"	2	3
64672	Class I Non-Flammable	20" x 25" x 2"	2	3
64985	Pre-Filter Blanket	30" x 39" x 1/2"	1	N/A
64986	Pre-Filter Blanket	30" x 59" x 1/2"	N/A	1

# 64672

#### Filters for 64657 Heavy Duty Table (Page 205)

Part Number	Filter Description	Dimensions (W x L x D)	Filter Quantity (in Table 64657)
64658	Pleated Panel Filter	20" x 25" x 1"	8
65659	Pleated Panel Filter	16" x 25" x 1"	4
64987	Pre-Filter Blanket	48" x 96" x 1/2"	1

# Respirator Masks from Dynabrade

# Filter Out Airborne Particles for Cleaner, Safer Workplace!

- Dynabrade's new Respirator Masks help filter out airborne particles. Ideal for workplaces where grinding, sanding, deburring and buffing take place.
- N95 NIOSH approved. N95 rating indicates the mask blocks 95% of particles 0.3 microns in size and larger!
- Both styles are double-strapped and feature adjustable nosepiece for added comfort.
- 15462 Mask includes Exhalation Valve, which allows exhaled air to exit without outside air returning into valve.
- Masks are packaged 20 per box.



# **Dverskirt Shrouds**

### **For Dynabrade Random Orbital Sanders**

#### **Overskirt Shrouds**

- · Has built-in vacuum port.
- Replace standard lip-seal shrouds in seconds.
- · Protects pad edges when working near workpiece sides.



Part No.	Pad Diameter	Tool Compatibility
57094	3" (76 mm)	Random Orbital Sanders
57084	3-1/2" (89 mm)	nanuoni oibilai sanueis
57086	5" (127 mm)	Random Orbital Sanders
56063	5" (127 mm)	Wet Random Orbital Sanders
57087	6" (152 mm)	Random Orbital Sanders
56065	6" (152 mm)	Wet Random Orbital Sanders

### **Overskirt Shroud Conversion Kits**

- · All-in-one kit allows conversion of non-vacuum tools to self-generated or central vacuum tools.
- For use on 5" (127 mm) or 6" (152 mm) Dynorbital-Spirit® and Dynorbital® Supreme sanders.



Part No.	Pad Diameter	Conversion Type
57556	5" (127 mm)	Self-Generated Vacuum
57557	5" (127 mm)	Central Vacuum
57558	6" (152 mm)	Self-Generated Vacuum
57559	6" (152 mm)	Central Vacuum

# **Vacuum Shrouds for Disc Sanders**

**Replacement Shrouds for Vacuum Disc Sanders (pages 85-88)** 

### 2" (51 mm) Diameter Vacuum Shroud

#### Part No. 52742

- For use with 2" Vacuum Disc Sanders.
- Lightweight, flexible, non-marring.
- Clear urethane allows optimum view of work surface.
- Accommodates optional abrasive discs, 2" (51 mm) in diameter.



### **3" (76 mm) Dia. Vacuum Shrouds**

#### **50789 Trimmed Shroud**

- For use with 3" Vacuum Disc Sanders.
- Lightweight, flexible, non-marring.
- Clear urethane, with "view port" for optimum work surface visibility.
- For use with optional coated abrasive and non-woven nylon discs.

#### **50771 Standard Shroud**

- For use with 3" Vacuum Disc Sanders.
- · Lightweight, flexible, non-marring.
- Clear urethane, with "view port" for optimum work surface visibility.
- For use with optional bristle-type discs.
- May also be trimmed for customized use.





# **Disc Sander Vacuum Conversion Kits**

Converts 3" (76 mm) Dia. Non-Vacuum Disc Sander to Central Vacuum

For Use with Models 48530, 48531, 48532 (page 74)

#### 54603 Conversion Kit Trimmed Shroud

• Includes 50789 Trimmed Shroud, vacuum hose, swivel hose cuff assembly with 1-1/4" (38 mm) port, hose clamp.

#### 54602 Conversion Kit Standard Shroud

• Includes 50771 Standard Shroud, vacuum hose, swivel hose cuff assembly with 1-1/4" (38 mm) port, hose clamp.

# **Vacuum Shrouds for Pencil Grinders**

**Replacement Shrouds for Vacuum Pencil Grinders (page 50)** 

#### 51739 Standard Shroud

- Lightweight, flexible, non-marring Vacuum Shroud.
- For use with Dynabrade standard (non-extension) Pencil Grinders.
- Shroud opening of 1-3/8" (35 mm) allows capture of dust and contaminants.



#### 51785 Extension Shroud

- Lightweight, flexible, non-marring Vacuum Shroud.
- For use with Dynabrade Extension Pencil Grinders.
- Shroud opening of 1-3/4" (44 mm) allows capture of dust and contaminants.











# DYNABRADE

# AIR TOOL ACCESSORIES

Air Line Assemblies - Flexible,	
Swivel-Style	226
Air Line Assemblies - Lightweight	225
Air Line Fittings	227
Air Motor Tune-Up Kits	267
Arbors, Accessories	248
Bench Mount	255
Buffing Pads, Hook-Face	239
Carbide Burrs	251
Contact Wheels & Assemblies	256
Couplers, Coupler/Plug Assemblies	228
Disc Sanding Pads & Assemblies	242
Drop-In Motors	265
Dynabug®, Dynabug® II, Dynabug® "Model T" Pads	237
Dynacushion® Pneumatic Wheels	244
Dynafine® Sanding Pads	
Dynaflex Expander Wheels	
DynaJet In-Line Blow Guns	224
Dynaline Sanding Pads	235
DynaMitt Sanding Glove	253
Dynaswivel® Air Line Connectors	
DynaWheel Pneumatic Wheels	245
DynaZip Accessories, Overhose Assemblies	247
Dynūba, Lubricants and Grease	
File Board Sanding Pads	
Filter-Regulator-Lubricator	
Finesse Sanding Creme & Glaze	

Foam-Backed Sanding Pads	240
Gear-Driven Sanding Pads	234
Handles for Various Tools	253
Hanger for Right Angle Denibber	241
Hangers for Various Tools	253
Interface Pads, Pad Conversions	238
Leveling Jacks	252
Mini-Dynorbital® Disc Pads	240
Mini-Dynorbital® Sanding Heads	241
Mini-Dynorbital® Sanding Pads	241
Pneumatic Wheels, Accessories	243
Portable Wet Tank Assembly	255
Random Orbital Sanding Pads,	
Overview	229
Random Orbital Sanding Pads,	
Vinyl-Face	230
Random Orbital Sanding Pads,	221
Hook-Face	23
Specialty	232
Random Orbital Sanding Pads,	
Additional	233
Random Orbital / Gear-Driven	
Sanding Pads	235
RED-TRED® Eraser Disc, Accessories .	247
Safety-Lock Throttle Levers	253
Slotted Wheels	246
Threaded Adapters	250
Wet/Dry Sander Disc Pads	240

# Dynaswivel® Air Line Connectors

# **Never Fight an Air Tool Again! For Use with Most Air Tools**





- The Dynaswivel® is a "universal-joint" that connects portable air tools to an air line.
- · It improves tool maneuverability, minimizes operator fatigue and extends hose life.
- · Patented; works great on air tools or paint guns.

### **Non-Marring Composite Construction**

#### Double Pivot

 Swivels 360° AT TWO PIVOT POINTS allowing the air hose to drop directly to the floor while providing superb tool handling.

#### **Double Pivot, Flow Control**

 Swivels 360° AT TWO PIVOT POINTS allowing the air hose to drop directly to the floor while providing superb tool handling.

· Fingertip air-flow control dial.

#### Display Pak

 Includes countertop display box and ten 94300 Dvnaswivel® Connectors.



Part Number	Thread Size	Flow Control	Air Flow Range SCFM (L/Min)	Weight oz. (kg)
94300*	1/4" NPT	No	up to 33 (935)	2.15 (.06)
94407**	1/4" NPT	Yes	up to 46 (1,303)	2.40 (.08)

<sup>\*</sup>USA Government National Stock Number 4730012932930

#### Aluminum and Stainless Steel Construction

#### Single Pivot

- Right angle "single-pivot" swivels 360° at one location.
- · Designed to permit air hose to extend horizontally away from tool while allowing 360° tool maneuverability.
- · Great for stationary equipment.

Part Number	Thread Size	Flow Control	Air Flow Range SCFM (L/Min)	Weight lb. (kg)
95590	1/4" NPT	No	up to 25 (708)	0.11 (0.05)
95591	3/8" NPT	No	26-45 (736-1,275)	0.26 (0.12)
95592	1/2" NPT	No	46-65 (1,303-1,841)	0.46 (0.21)

#### **Aluminum and Stainless Steel Construction**

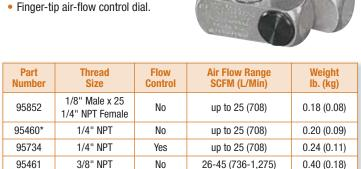
#### **Double Pivot**

 Swivels 360° AT TWO PIVOT POINTS allowing the air hose to drop directly to the floor while providing superb tool handling.

#### **Double Pivot, Flow Control**

 Swivels 360° AT TWO PIVOT POINTS allowing the air hose to drop directly to the floor while providing superb tool handling.

Finger-tip air-flow control dial.



Number	Size	Control	SCFM (L/Min)	lb. (kg)
95852	1/8" Male x 25 1/4" NPT Female	No	up to 25 (708)	0.18 (0.08)
95460*	1/4" NPT	No	up to 25 (708)	0.20 (0.09)
95734	1/4" NPT	Yes	up to 25 (708)	0.24 (0.11)
95461	3/8" NPT	No	26-45 (736-1,275)	0.40 (0.18)
95462	1/2" NPT	No	46-65 (1,303-1,841)	0.80 (0.36)
95690	3/4" NPT	No	above 65 (1,840)	1.50 (0.68)

# **Ball-Swivel Plug**

#### Part No. 97016

#### Plug "swivels" for great tool maneuverability!

- 97016 Ball-Swivel Plug offers 53° conical range of motion. for added tool maneuverability and operator comfort.
- A natural fit with Dynabrade palm-style Random Orbital Sanders!
- Ported plug design allows air flow of up to 74 SCFM (2,095 L/Min).
- Maximum air pressure of 90 PSIG (6.2 Bar).



<sup>\*\*</sup>USA Government National Stock Number 4730015023159

# **DynaJet In-Line Blow Guns**

# **Clean Off Work Surfaces Without Disconnecting**

- Only connect once... permanently mounts between coupler and air hose to purge air line of water and contaminants before starting up air tools.
- Durable aluminum construction, weighs only 2 oz. (0.06 kg).

#### Part No. 94466 Standard Design

· Provides no restriction of air line pressure.

#### Part No. 94467 Safety Tip Design

- Reduces line pressure down to 30 PSIG (2 Bar).
- Meets O.S.H.A. requirements of special relief hole in nozzle, which limits pressure to 30 PSIG (2 Bar) when dead-ended and used on an air line of 150 PSIG (10.3 Bar) or less.

Part Number	Thread Size	Weight	Recommended Air Flow Range SCFM (L/Min)
94466	1/4" Female NPT	0.06 kg	up to 35 SCFM (991 L/Min)
94467	1/4" Female NPT	0.06 kg	up to 35 SCFM (991 L/Min)

10.3 Bar (150 PSIG) maximum on all models



#### Proper Installation for DynaJet Blow Gun Connection



# Filter-Regulator-Lubricator

# **Cost-Effective Maintenance for Air Supply Systems**

#### Filter-Regulator-Lubricator

 Unit has modular connections with mounting brackets for easy installation.

Part Number	Air Inlet Thread	
10681	1/2" NPT	

# Filter-Regulator

 Unit has modular connections with mounting brackets for easy installation.

Part Number	Air Inlet Thread	
10677	1/2" NPT	

#### **Regulator-Lubricator**

 Unit has modular connections with mounting brackets for easy installation.

Part Number	Air Inlet Thread	
10679	1/2" NPT	

#### **FRL Flow Characteristics**

Air Flow SCFM (L/Min)	Pressure Drop Across FRL PSI (Bar)
15 (425)	2.0 (.14)
30 (850)	3.0 (.21)
45 (1,274)	6.0 (.41)
60 (1,699)	7.0 (.48)
75 (2,124)	8.0 (.55)







#### **Filter**

- · Five-micron filter element is standard.
- Manual push-button drain easily discharges contaminants.

Part Number	Air Inlet Thread	
10671	1/2" NPT	



#### Regulator

- Compensation built into unit responds faster to changes in incoming pressure and flow.
- Built-in PSI pressure dial guage.

Part Number	Air Inlet Thread
10673	1/2" NPT



#### Lubricator

- Built-in check valve permits tool to be filled with oil without having to turn off air pressure.
- Adjustable oil drop to meter amount of oil into air system.

Part Number	Air Inlet Thread		
10675	1/2" NPT		



Each unit includes two bushings for easy conversion to 3/8" NPT.

Additional Specifications: Maximum Operating Pressure 145 PSIG.

# **Lightweight Air Line Assemblies**

### Cost-Effective Air Tool Connections • 8 mm and 10 mm I.D.

#### Lightweight Air Lines - 8 mm I.D.

- · Air lines are 66% lighter than conventional hoses!
- Great flexibility and tool maneuverability, reducing operator fatigue.
- Lines include "non-crimp" fittings (see below), ensuring air line integrity.
- Narrow bending radius prevents "choking" of air tool.

Part Number	Length Feet (Meters)	Line I.D.	Line O.D.	Fittings Included
94861	2 (.6)	8 mm	12.7 mm	Female (1/4") / Male (1/4")
94874	5 (1.5)	8 mm	12.7 mm	Male (1/4") / Male (1/4")
94863	5 (1.5)	8 mm	12.7 mm	Female (1/4") / Male (1/4")
94851	12 (3.7)	8 mm	12.7 mm	Male (1/4") / Male (1/4")
94852	12 (3.7)	8 mm	12.7 mm	Female (1/4") / Male (1/4")
94876	25 (7.6)	8 mm	12.7 mm	Male (1/4") / Male (1/4")
94892	25 (7.6)	8 mm	12.7 mm	Female (1/4") / Male (1/4")
94853	50 (15)	8 mm	12.7 mm	Male (1/4") / Male (1/4")
94854	50 (15)	8 mm	12.7 mm	Female (1/4") / Male (1/4")
94860	328 (100)	8 mm	12.7 mm	not included*
96569	Specify	8 mm	12.7 mm	not included*

<sup>94863</sup> 

8 mm Air Lines are ideal for connecting to Filter-Regulator-Lubricator (page 224)

#### **Lightweight Air Line – 8 mm I.D. (with Dynaswivel®)**

- Air line is 66% lighter than conventional hoses!
- · Great flexibility and tool maneuverability, reducing operator fatigue.
- Line includes "non-crimp" fittings (see below), ensuring air line integrity.
- · Narrow bending radius prevents "choking" of air tool.

Part	Length	Line	Line	Fittings
Number	Feet (Meters)	I.D.	O.D.	Included
94855*	5 (1.5)	8 mm	12.7 mm	Male (1/4") / Male (1/4")

<sup>\*</sup>Includes 94300 Composite Dynaswivel®. See page 223.



#### **Lightweight Air Lines – 10 mm I.D.**

- Air lines are 66% lighter than conventional hoses!
- Great flexibility and tool maneuverability, reducing operator fatigue.
- Lines include "non-crimp" fittings (see below), ensuring air line integrity.
- Narrow bending radius prevents "choking" of air tool.

Part Number	Length Feet (Meters)	Line I.D.	Line O.D.	Fittings Included
94856	5 (1.5)	10 mm	15 mm	Male (1/4") / Male (1/4")
94857	12 (3.7)	10 mm	15 mm	Male (1/4") / Male (1/4")
94858	25 (7.6)	10 mm	15 mm	Male (1/4") / Male (1/4")
94859	164 (50)	10 mm	15 mm	not included*
94865	Specify	10 mm	15 mm	not included*



#### **Reusable Fittings**

#### "Non-Crimp" Design Ensures Air Line Integrity

Part Number	Connects to Inside Diameter	Connection Thread
94897	8 mm	1/4" NPT Male
94898	10 mm	1/4" NPT Male



<sup>\*</sup>Installed fittings may be ordered: 96491 – Female (1/4") / Male (1/4") 96497 – Male (1/4") / Male (1/4")

<sup>\*</sup>Fittings may be ordered separately. See page 227.

# **Air Line Assemblies**

# **Cost-Effective Air Tool Connections • Flexible and Swivel-Style**

### Flexible Air Lines - 1/4" I.D.

Part Number	Length Feet (Meters)	Line I.D.	Fittings Included
95580	28" (711 mm)	1/4"	Female (1/4") / Male (1/4")
95361	5 (1.5)	1/4"	Female (1/4") / Male (1/4")
95816	10 (3)	1/4"	Female (1/4") / Male (1/4")
95807	Specify	1/4"	not included*

<sup>\*</sup>Installed fittings may be ordered: 95938 - Female (1/4") / Male (1/4")



### Flexible Air Lines - 3/8" I.D.

Part Number	Length Feet (Meters)	Line I.D.	Fittings Included
96339	5 (1.5)	3/8"	Female (1/4") / Male (1/4")
11292	8 (2.5)	3/8"	Male (1/4") / Male (1/4")
96323	10 (3)	3/8"	Female (1/4") / Male (1/4")
95101	Specify	3/8"	not included*

<sup>\*</sup>Fittings may be ordered separately. See page 227.



#### Flexible Air Line - 1/2" I.D.

Part	Length	Line	Fittings
Number	Feet (Meters)	I.D.	Included
95870	5 (1.5)	1/2"	Female (1/2") / Male (1/2")



### Swivel Air Lines - 1/4" 0.D.


Part Number	Length Feet (Meters)	Line O.D.	Fittings Included
96217	3 (0.9)	1/4"	Female (1/4") / Male (1/4")
96218	3 (0.9)	1/4"	Female (1/4") / Male (1/8")
96219	6 (1.8)	1/4"	Female (1/4") / Male (1/4")
96220	6 (1.8)	1/4"	Female (1/4") / Male (1/8")
96221	Specify	1/4"	not included*

<sup>\*</sup>Fittings may be ordered separately. See page 227.

#### Swivel Air Lines - 3/8" O.D.

Part Number	Length Feet (Meters)	Line O.D.	Fittings Included
96222	3 (0.9)	3/8"	Female (1/4") / Male (1/4")
96223	6 (1.8)	3/8"	Female (1/4") / Male (1/4")
96224	Specify	3/8"	not included*

<sup>\*</sup>Fittings may be ordered separately. See page 227.



# **Air Line Fittings**

### **Cost-Effective Air Tool Connections**

### **Press-On Fittings (for Swivel Air Lines Only)**

Part Number	Connects to Inside Diameter	Connection Thread
96225	1/4"	1/4" NPT Female
96226	1/4"	1/4" NPT Male
96227	1/4"	1/8" NPT Male
96228	3/8"	1/4" NPT Female
96229	3/8"	1/4" NPT Male





For use with Swivel Air Lines only (see page 226)

#### **Barbed Fittings**

Part Number	Connects to Inside Diameter	Connection Thread
95804	1/4"	1/4" NPT Female
95805	1/4"	1/4" NPT Male
95806	1/4"	Ferrule
96320	8 mm	1/4" NPT Male
96321	8 mm	1/4" NPT Female
96305	8 mm	Ferrule
94870	3/8"	1/4" NPT Female
94871	3/8"	1/4" NPT Male
98290	3/8"	3/8" NPT Male Swivel
96409	3/8"	Ferrule



# "Mega Flow" Plugs

# **Ported Design to Prevent Starving of the Air Tool**

- Durable zinc-plated steel construction.
- · Provides up to twice the air flow of a standard plug design.

Body Size	Part Number	Thread Size (NPT)	Air Flow Range SCFM (L/Min)
	95675	1/4" Male	
1/4"	95677	1/4" Female	Up to 74 (2,095)
	96005	3/8" Male	
3/8"	98263	3/8" Male	Un to 120 (2 000)
3/0	98264	3/8" Female	Up to 138 (3,900)
1/0"	98271	1/2" Male	Un to 120 (2 000)
1/2"	98272	1/2" Female	Up to 138 (3,900)



# **Speed Control Dial**

# **Connects Directly to Air Tool**

Hose and Tool Connections	Part Number	Air Flow Range SCFM (L/Min)
1/4" NPT	95745	Up to 25 (708)
3/8" NPT	95746"	Up to 26-45 (736-1,274)



# **Couplers and Coupler/Plug Assemblies**

# **Provide Maximum Air Flow to Tools • Plugs Also Sold Separately**

#### **Steel and Brass Couplers**

- Durable nickel-plated steel and brass construction.
- Single action quick-connect by just inserting plug into coupler. Pull back on sleeve of coupler for quick disconnect.



Coupler Body Size	Part Number	Thread Size NPT	Air Flow Range SCFM (L/Min)
1/4"	95674	1/4" Female	Up to 74 (2,095)
1/4	95684	1/4" Male	υρ to 74 (2,095)
3/8"	98261	3/8" Female	Up to 138 (3,900)
3/0	98262	3/8" Male	Up to 136 (3,900)
1/2"	98269	1/2" Female	Up to 138 (3,900)
1/2"	98270	1/2" Male	υμ το 136 (3,900)

### **Composite-Style Couplers**

- Composite-style design provides maximum air flow to tools.
- · Heavy duty construction.
- Easy connect/disconnect by single push-button action.
- · Shock-proof, low-vibration, crush-resistant.
- Lightweight 1.4 oz. (0.04 kg), non-marring composite material.



· Designed for Industrial Interchange plugs.

Coupler Body Size	Part Number	Color	Thread Size NPT	Air Flow Range SCFM (L/Min)
	95674	Black	1/4" Female	Up to 54 (1,529)
1/4"	95684	Black	1/4" Male	Up to 54 (1,529)
1/4	98261	Teal	1/4" Female	Up to 37 (1,048)
	98262	Teal	1/4" Male	υρ to 37 (1,046)

#### **Safety Couplers**

- Unique "Two Step" Safety
   Disconnect System releases air
   pressure before tool is disconnected.
- Engineered to minimize air leakage and eliminates "hose whip."
- Aerodynamically-designed valve improves air flow to tool.
- Ergonomically designed for easy one-hand operation.
- Advanced anti-static composite and stainless steel construction; cannot rust or corrode.
- Impact resistant with non-scratch surface.
- Conforms to ISO 4414 standard, and these specifications: 7.2/7.4 European full flow profile.

Coupler Body Size	Part Number	Thread Size NPT	Air Flow Range SCFM (L/Min)	
1/4"	97566	1/4" Female	Up to 55 (1,558)	
1/4	97567	1/4" Male	op to 55 (1,556)	



### **Coupler/Plug Assemblies**

- · Assemblies include one coupler and one plug.
- · Maximum working pressure: 150 PSIG (10 Bar).
- Temperature Range: -4°F to 212°F (-20°C to 100°C).



### **Plugs with Steel and Brass Couplers**

Coupler Body Size	Part Number	Coupler Thread Size (NPT)	Plug Body Size	Plug Thread Size (NPT)	Air Flow Range SCFM (L/Min)	
	95676	1/4" Female	1/4"	1/4" Male		
1/4"	95850	1/4" Female	1/4"	1/4" Female	Up to 74 (2 005)	
1/4	95685	1/4" Male	1/4"	1/4" Male	Up to 74 (2,095)	
	95851	1/4" Male	1/4"	1/4" Female		
	98265	3/8" Female	3/8"	3/8" Male		
3/8"	98266	3/8" Female	3/8"	3/8" Female	Un to 120 (2.000)	
3/0	98267	3/8" Male	3/8"	3/8" Male	Up to 138 (3,900)	
	98268	3/8" Male	3/8"	3/8" Female		
	98273	1/2" Female	1/2"	1/2" Male		
1/2"	98274	1/2" Female	1/2"	1/2" Female	Un to 120 (2.000)	
1/2"	98275	1/2" Male	1/2"	1/2" Male	Up to 138 (3,900)	
	98276	1/2" Male	1/2"	1/2" Female		

### **Plugs with Black Composite-Style Couplers**

Coupler Body Size	Part Number	Coupler Thread Size (NPT)	Plug Body Size	Plug Thread Size (NPT)	Air Flow Range SCFM (L/Min)
	94990	1/4" Female	1/4"	1/4" Male	
1/4"	94991	1/4" Female	1/4"	1/4" Female	Un to E4 (1 E20)
1/4"	94992	1/4" Male	1/4"	1/4" Male	Up to 54 (1,529)
	94993	1/4" Male	1/4"	1/4" Female	

### **Plugs with Safety Couplers**

	Coupler Body Size	Part Number	Coupler Thread Size (NPT)	Plug Body Size	Plug Thread Size (NPT)	Air Flow Range SCFM (L/Min)	
ſ		97572	1/4" Female	1/4"	1/4" Male		
	1/4"	97573	1/4" Female	1/4"	1/4" Female	Up to EE (1 EEQ)	
	1/4"	97574	1/4" Male	1/4"	1/4" Male	Up to 55 (1,558)	
L		97575	1/4" Male	1/4"	1/4" Female		

# DYNABRADE PREMIUM SANDING PADS

# Faster Sanding, Finer Finishes, LOWER COSTS!



Dynabrade Random Orbital Sanding Pads are precision engineered for ULTRA-SMOOTH performance and LONGER LIFE! Remember to "Ask for the Orange" for the pad advantages that increase your efficiency and lower your costs:

- ➤ SINGLE-PIECE Hub Design = LOWEST "Face Run-Out"!
- **► LOWEST "Face Run-Out" = LESS Pad Vibration!**
- **► LESS Vibration** = *EXTENDED Bearing Life, LONGER Tool Life!*
- **► LESS Vibration** = *REDUCED Operator Fatigue!*
- **► LESS Vibration** = *SWIRL-FREE Finishes, FASTER Sanding!*





SINGLE-PIECE Hub Design



Pads are perfectly WEIGHT-MATED to Dynabrade Random Orbital Sanders, for LOWEST Vibration Levels!

BETTER FINISHES, LONGER LIFE, LESS REWORK, HIGHER PROFITS...



**Dynabrade Sanding Pads Make the Difference!** 

# Vinyl-Face Random Orbital Sanding Pa

### With Dynabrade's Exclusive Single-Piece Hub Design!

- Exclusive single-piece hub design reduces pad vibration and ensures smooth performance.
- PREMIUM URETHANE Sanding Pads are perfectly weight-mated to Dynabrade tools. for achieving consistent swirl-free finishes.





#### **Vinyl-Face Pads**

Ideal for PSA-type disc adhesion. Remove abrasive adhesive paper liner and press abrasive to vinyl-face sanding pad. Quick disc removal.



#### **Non-Vacuum Pads**

High quality backup pad. Weight-mated for smooth running and minimal tool vibration.



#### Vacuum Pads

Holes are precisely located to achieve proper alignment with abrasive discs, for optimum vacuum capabilities.



#### Channel Vacuum Pads

1/8" (3 mm) deep recessed channel. No need to align abrasive holes with pad holes!



### **Non-Vacuum Pads**

Pad Diameter	Part Number	Thickness	Density
3" (76 mm)	56084	5/8" (16 mm)	Medium
	56086	5/8" (16 mm)	Soft
2 1/2   (00 mm)	56097	5/8" (16 mm)	Soft
3-1/2" (89 mm)	56098	5/8" (16 mm)	Medium
	56102	3/8" (10 mm)	Soft
	56106	3/8" (10 mm)	Medium
5" (127 mm)	56175	5/8" (16 mm)	Medium
	56185	5/8" (16 mm)	Soft
	56273	1/2" (13 mm)	Extra Soft
	56103	3/8" (10 mm)	Soft
6" (152 mm)	56107	3/8" (10 mm)	Medium
0 (132 11111)	56177	5/8" (16 mm)	Medium
	56187	5/8" (16 mm)	Soft
8" (203 mm)	56234	3/8" (10 mm)	Medium

All Pads: 13,000 RPM maximum operating speed; 5/16"-24 male thread.



See Sanding Pad Display Packs on Page 233

### **Vacuum Pads**

D 10: 1	B 111 1			
Pad Diameter	Part Number	Holes	Thickness	Density
3" (76 mm)*	56084	0	5/8" (16 mm)	Medium
3 (7011111)	56086	0	5/8" (16 mm)	Soft
3-1/2" (89 mm)*	56097	0	5/8" (16 mm)	Soft
3-1/2 (09 11111)	56098	0	5/8" (16 mm)	Medium
	56100	5	3/8" (10 mm)	Soft
	56104	5	3/8" (10 mm)	Medium
5" (127 mm)	56176	5	5/8" (16 mm)	Medium
5 (127 111111)	56186	5	5/8" (16 mm)	Soft
	56241	6	3/8" (10 mm)	Medium
	56274	5	1/2" (13 mm)	Extra Soft
	56101	6	3/8" (10 mm)	Soft
6" (152 mm)	56105	6	3/8" (10 mm)	Medium
6" (152 mm)	56178	6	5/8" (16 mm)	Medium
	56188	6	5/8" (16 mm)	Soft
8" (203 mm)	56235	5	3/8" (10 mm)	Medium

All Pads: 13,000 RPM maximum operating speed; 5/16"-24 male thread.

\*NOTE: Our 3" (76 mm) and 3-1/2" (89 mm) pads, without holes, can be used for vacuum sanding. Vacuum pick-up is around periphery of pad.

# **Exclusive Single-Piece Hub Design**

 All Dynabrade Sanding Pads feature our exclusive single-piece hub design, which reduces pad vibration and ensures smooth performance!



- · Competitive pads have a hub assembled from three separate pieces, which can contribute to pad "wobbling" and uneven sanding - meaning lost time and lost profits!
- "Face Run-Out" of Dynabrade Pads measures only .002 .005. Competitive pads measure as high as .015 - .040!

### **Channel Vacuum Pads**


Pad Diameter	Part Number	Holes	Thickness	Density
	56251	5	3/8" (10 mm)	Soft
Ell (127 mm)	56252	5	3/8" (10 mm)	Medium
5" (127 mm)	56254	5	5/8" (16 mm)	Medium
	56256	5	5/8" (16 mm)	Soft
	56261	6	3/8" (10 mm)	Soft
6" (152 mm)	56262	6	3/8" (10 mm)	Medium
6 (132 111111)	56264	6	5/8" (16 mm)	Medium
	56266	6	5/8" (16 mm)	Soft

# Hook-Face Random Orbital Sanding Pa

### With Dynabrade's Exclusive Single-Piece Hub Design!

- Exclusive single-piece hub design reduces pad vibration and ensures smooth performance.
- PREMIUM URETHANE Sanding Pads are perfectly weight-mated to Dynabrade tools. for achieving consistent swirl-free finishes.





#### **Hook-Face Pads**

Short nap pads for use with reattachable discs.

Long nap pads for use with non-woven nylon discs.



#### **Non-Vacuum Pads**

High quality backup pad. Weight-mated for smooth running and minimal tool vibration.



#### **Vacuum Pads**

Holes are precisely located to achieve proper alignment with abrasive discs,

for optimum vacuum capabilities.



#### **Channel Vacuum Pads**

1/8" (3 mm) deep recessed channel. No need to align abrasive holes with pad holes!



#### **Non-Vacuum Pads**

Pad Diameter	Part Number	Thickness	Nap	Density
	56087	5/8" (16 mm)	Short	Medium
3" (76 mm)	56090	5/8" (16 mm)	Long	Medium
	56145	1/2" (13 mm)	Short	Medium
	54311	5/8" (16 mm)	Short	Soft
3-1/2" (89 mm)	54313	5/8" (16 mm)	Short	Hard
	54314	5/8" (16 mm)	Long	Medium
	54325	3/8" (10 mm)	Short	Medium
	56157	3/8" (10 mm)	Short	Soft
5" (127 mm)	56180	5/8" (16 mm)	Short	Medium
	56195	5/8" (16 mm)	Short	Soft
	56271	1/2" (13 mm)	Short	Extra Soft
	54327	3/8" (10 mm)	Short	Medium
	56103	3/8" (10 mm)	Short	Medium
	56107	3/8" (10 mm)	Short	Soft
6!! (1E2 mm)	56158	3/8" (10 mm)	Short	Soft
6" (152 mm)	56177	5/8" (16 mm)	Short	Medium
	56182	5/8" (16 mm)	Short	Medium
	56187	5/8" (16 mm)	Short	Soft
	56197	5/8" (16 mm)	Short	Soft
8" (203 mm)	56236	3/8" (10 mm)	Short	Medium

All Pads: 13,000 RPM maximum operating speed; 5/16"-24 male thread.

#### Vacuum Pade

vacuum ra	เนอ				• )
Pad Diameter	Part Number	Holes	Thickness	Nap	Density
3" (76 mm)*	56087	0	5/8" (16 mm)	Short	Medium
	56090	0	5/8" (16 mm)	Long	Medium
	56142	6	1/2" (13 mm)	Short	Medium
	54311	0	5/8" (16 mm)	Short	Soft
3-1/2" (89 mm)*	54313	0	5/8" (16 mm)	Short	Hard
	54314	0	5/8" (16 mm)	Long	Medium
	54326	5	3/8" (10 mm)	Short	Medium
	56155	5	3/8" (10 mm)	Short	Soft
	56181	5	5/8" (16 mm)	Short	Medium
5" (127 mm)	56196	5	5/8" (16 mm)	Short	Soft
	56240	6	3/8" (10 mm)	Short	Medium
	56320	44	3/8" (10 mm)	Short	Medium
	56272	5	1/2" (13 mm)	Short	Extra Soft
	54328	6	3/8" (10 mm)	Short	Medium
	56156	6	3/8" (10 mm)	Short	Soft
6" (152 mm)	56183	6	5/8" (16 mm)	Short	Medium
	56198	6	5/8" (16 mm)	Short	Soft
	56321	52	3/8" (10 mm)	Short	Medium
0   /202 mm\	56322	48	3/8" (10 mm)	Short	Medium
8" (203 mm)	56327	8	3/8" (10 mm)	Short	Medium

All Pads: 13,000 RPM maximum operating speed; 5/16"-24 male thread.

\*NOTE: Our 3" (76 mm) and 3-1/2" (89 mm) pads, without holes, can be used for vacuum sanding. Vacuum pick-up is around periphery of pad.

### **Channel Vacuum Pads**

Pad Diameter	Part Number	Holes	Thickness	Nap	Density
5" (127 mm)	56250	5	3/8" (10 mm)	Short	Medium
	56253	5	3/8" (10 mm)	Short	Soft
	56255	5	5/8" (16 mm)	Short	Medium
	56257	5	5/8" (16 mm)	Short	Soft
	56260	6	3/8" (10 mm)	Short	Medium
6!! (152 mm)	56263	6	3/8" (10 mm)	Short	Soft
6" (152 mm)	56265	6	5/8" (16 mm)	Short	Medium
	56267	6	5/8" (16 mm)	Short	Soft

### 15-Hole Vacuum Pad\*

Pad Diameter	Part Number	Holes	Thickness	Nap	Density
611 (150 mm)	54331	15	5/8" (16 mm)	Short	Medium
6" (152 mm)	56297	15	3/8" (10 mm)	Short	Medium

\*NOTE: This pad has unique "8+6+1" hole pattern.

It accepts 6" (152 mm) diameter abrasive discs with these hole patterns:

• 6-Hole • 6+1 • 8+1 • 8+6+1 • 21-Hole • Mesh or Multi-Hole

# SPECIALTY RANDOM ORBITAL SANDING PADS

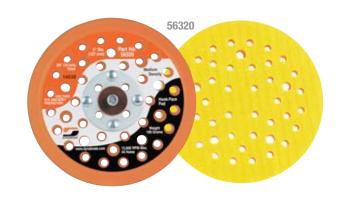
# **Mesh Abrasive Pads**

# **Multi-Hole Patterns are Compatible with Mesh Abrasive Discs**

- · For use with Random Orbital Sanders; eliminates "pilling" problems.
- · For improved dust-free sanding of body fillers and primer.
- 13,000 max. operating speed; medium density; 5/16"-24 male thread.

#### **Vacuum Pads**

Pad Diameter	Part Number	Face	Holes	Thickness	Nap
5" (127 mm)	56320	Hook	44	3/8" (10 mm)	Short
6" (152 mm)	56321	Hook	52	3/8" (10 mm)	Short
8" (203 mm)	56322	Hook	48	3/8" (10 mm)	Short
11" (279 mm)	53997	Hook	15	3/8" (10 mm)	Short



#### **Vacuum and Mesh Conversion Kits**

- Transform a Non-Vacuum tool into a Self-Generated Vacuum tool/Mesh Kit.
- Kits include Mesh Abrasive Pad, shroud and conversion parts, bag-in-bag vacuum system, extra disposable vacuum bags and scratch-proof belt strap.

Part No. 58055 5" Diameter Kit

• Includes 56320 Pad (5" diameter).

Part No. 58060 6" Diameter Kit

Includes 56321 Pad (6" diameter).



# **Radius Edge Pads**

# **Features Rounded Foam Edge**

- · For use with Random Orbital Sanders.
- Rounded foam edge of soft density pad conforms to shape of coves and corners.
- Hook-Face attachment is offset from pad edge, allowing abrasive to flex around radius.
- Ideal for use with scalloped-edge abrasives.
- 13,000 maximum operating speed; soft density; 5/16"-24 male thread.





### **Non-Vacuum Pads**

Pad Diameter	Part Number	Radius Edge	Nap	Thickness
3-1/2" (89 mm)	57796	3/8" (10 mm)	Short	5/8" (16 mm)
5" (127 mm)	57792	3/8" (10 mm)	Medium	5/8" (16 mm)
5" (127 mm)	57795	3/8" (10 mm)	Short	5/8" (16 mm)

### **Vacuum Pad**


Pad Diameter	Part Number	Radius Edge	Nap	ap Holes Thickn	
5" (127 mm)	57799	3/8" (10 mm)	Short	5	5/8" (16 mm)

# ADDITIONAL RANDOM ORBITAL SANDING PADS

# **Rubber Random Orbital Sanding Pads**

**Rubber Sanding Pads for the Economy-Minded Professional** 

12,000 RPM Maximum Operating Speed • 5/16"-24 Male Thread • Medium Density



# Diamond Pattern Low-cost alternative to premium urethane pads for the economy-minded professional. Use with PSA-type abrasives.



Post Pattern
Grooves in bottom
of pad allow for
enhanced vacuum
pick-up. No need to
align vacuum holes
with abrasive holes.
Use with PSA-type
abrasives.



Long Nap Hook-Face Use with non-woven nylon discs.

### **Non-Vacuum Pads**

Pad Diameter	Part Number	Face	Nap	Thickness
Ell (127 mm)	50630	Diamond	-	1/2" (13 mm)
5" (127 mm)	50605	Hook	Long	1/2" (13 mm)
6" (152 mm)	50632	Diamond	-	1/2" (13 mm)
6 (13211111)	50606	Hook	Long	1/2" (13 mm)

### **Vacuum Pads**

Pad Diameter	Part Number	Face	Nap	Holes	Thickness
	50631	Diamond	-	5	1/2" (13 mm)
5" (127 mm)	50695	Post Pattern	-	5	1/2" (13 mm)
	50607	Hook	Long	5	1/2" (13 mm)
	50633	Diamond	-	6	1/2" (13 mm)
6" (152 mm)	50696	Post Pattern	-	6	1/2" (13 mm)
	50610	Hook	Long	6	1/2" (13 mm)

# **Value Pad**

### **Quality Sanding Pad**

- · Vinyl-face.
- Medium density pad for use with Random Orbital Sanders.
- 5/16"-24 male thread.



### **Non-Vacuum Pads**

Pad Diameter	Part Number	Thickness	Density
5" (127 mm)	56205	3/8" (10 mm)	Medium
6" (152 mm)	56206	3/8" (10 mm)	Medium

### **Vacuum Pads**

Pad Diameter	Part Number	Holes	Thickness	Density
5" (127 mm)	56207	6	3/8" (10 mm)	Medium
6" (152 mm)	56208	6	3/8" (10 mm)	Medium

# **Display Packs**

# Display Pads in Refillable Dynabrade Box

- Each display pack consists of ten Dynabrade Random Orbital Sanding Pads.
- Pads fit Dynabrade tools as well as other manufacturers' sanders.



Pad Diameter	Pack Part No.	Pad Part No.	Vacuum Type	Holes
Ell (127 mm)	95994	56106	Non-Vacuum	0
5" (127 mm)	95995	56104	Vacuum	5
GII (1E2 mm)	95996	56107	Non-Vacuum	0
6" (152 mm)	95997	56105	Vacuum	5

# Vinyl-Face Gear-Driven Sanding Pads

# 5", 6" and 8" Diameter Pads for Use with Gear-Driven Sanders



#### **Vinyl-Face Pads**

Ideal for PSA-type disc adhesion. Remove abrasive adhesive paper liner and press abrasive to vinyl-face sanding pad. Quick disc removal.

#### Non-Vacuum Pads

Pad Diameter	Part Number	Max. RPM	Thickness	Screws
5" (127 mm)	57761	12,000	3/8" (10 mm)	5
6" (152 mm)	57762	12,000	3/8" (10 mm)	5
8" (203 mm)	56234	10,000	1/2" (13 mm)	5

- 5 screw-mount system for tool models 58441-58446.
- All pads: PREMIUM URETHANE; medium density.



#### Vacuum Pads

Pad Diameter	Part Number	Max. RPM	Thickness	Holes	Screws
6" (152 mm)	57763	12,000	3/8" (10 mm)	6	5
8" (203 mm)	56235	10,000	1/2" (13 mm)	8	5

# Hook-Face Gear-Driven Sanding Pads

# 5", 6" and 8" Diameter Pads for Use with Gear-Driven Sanders



#### **Hook-Face Pads**

Short nap pads for use with reattachable discs.

All pads: PREMIUM URETHANE; medium density.

#### **Non-Vacuum Pads**

// >				
5" (127 mm)	57760	12,000	3/8" (10 mm)	5
6" (152 mm)	57387	10,000	3/8" (10 mm)	6
0 (132 11111)	57764	12,000	3/8" (10 mm)	5
8" (203 mm)	56236	10,000	1/2" (13 mm)	5

5 screw-mount system for tool models 58441-58446.

#### **Vacuum Pads**



Pad Diameter	Part Number	Max. RPM	Thickness	Holes	Screws
6" (152 mm)	57765	12,000	3/8" (10 mm)	6	5
8" (203 mm)	56237	10,000	1/2" (13 mm)	8	5

### **Channel Vacuum Pad**

Pad Diameter	Part Number	Max. RPM	Thickness	Holes	Screws
6" (152 mm)	57766	12,000	3/8" (10 mm)	8	5

# Rubber

# Gear-Driven Sanding Pads

- 8" (203 mm) diameters only.
- Rubber pads for the economy-minded professional.
- Hook-Face pads mount with five screws.
- · Medium density.



#### Non-Vacuum Pads

Pad Diameter	Part Number	Nap	Thickness
8" (203 mm)	54332	Long	1/2" (13 mm)
	54335	Short	1/2" (13 mm)

### **Vacuum Pads**

Pad Diameter	Part Number	Holes	Nap	Thickness
Oll /202 mm\	54333	8	Long	1/2" (13 mm)
8" (203 mm)	54336	8	Short	1/2" (13 mm)

Model

58480

# 11" Random Orbital & **Gear-Driven Sanding Pads**

**Premium Foam Pads for Large Diameter Sanders –** For use on Both Non-Vacuum and Vacuum Models

3,000 RPM Maximum Operating Speed

Mounts with Five Screws • Five Holes • Medium Density



#### Vinyl-Face Pads

Ideal for PSA-type disc adhesion. Remove abrasive adhesive paper liner and press abrasive to Vinyl-Face sanding pad. Quick disc removal.



**Hook-Face Pads** 

Short nap pads for use with reattachable discs.



Model 58040

### **Non-Vacuum/Vacuum Pads**

Pad Diameter	Part Number	Face	Nap	Thickness
1111 (070)	56230	Vinyl	-	1/2" (13 mm)
11" (279 mm)	56231	Hook	Short	1/2" (13 mm)

# **Dynaline Sanding Pads**

3/8" (10 mm) Thick, Medium Density Pads

Pads mount with two screws.

#### **Non-Vacuum Pads**

Diameter	Part Number	Face	Nap	Screws
0.0/411011	57454	Vinyl	-	2
2-3/4" x 8" (70 mm x 203 mm)	57456	Hook	Short	2
(70 mm x 200 mm)	57471	Hook	Long	2
0.0/40 00	57850	Vinyl	-	2
2-3/4" x 8" (70 mm x 203 mm)	57851	Hook	Short	2
	57852	Hook	Long	2

### **Non-Vacuum Pad with Clips**

Diameter	Part Number	Face	Nap	Screws
2-3/4" x 8" (70 mm x 203 mm)	57460	Vinyl	_	2

#### **Channel Vacuum Pads**

Diameter	Part Number	Face	Nap	Screws
3-2/3" x 7"	57870	Vinyl	_	4
(93 mm x 178 mm)	57871	Hook	Short	4







#### **Vacuum Pads**

Diameter	Part Number	Face	Nap	Screws
2-3/4" x 8"	57455	Vinyl	-	6
(70 mm x 203 mm)	57457	Hook	Short	6
3-2/3" x 7"	57855	Vinyl	-	10
(93 mm x 178 mm)	57856	Hook	Short	10

#### **Contoured Pads**

- Vinyl-face, premium urethane, medium density.
- Accepts 2-3/4" (70 mm) wide x 8" (203 mm) long PSA abrasive sheets.

Part Number	Pad Type
57462	Backsplash
57458	"Bull-nose"





# **Dynafine® Sanding Pads**

### **Round Shape**

	Diameter	Part No.	Vacuum Type	Thickness	Holes	Attachment	Nap	Density	Screws
2II (7C)	58044	Vacuum	3/8" (10 mm)	6	Vinyl-Face	-	Soft	2	
l	3" (76 mm)	58047	Vacuum	3/8" (10 mm)	6	Hook-Face	Short	Soft	2



# **Triangular Shape**

Diameter	Part No.	Vacuum Type	Thickness	Attachment	Nap	Density	Screws
0.7/011 0.4/011	57950	Non-Vacuum	3/8" (10 mm)	Vinyl-Face	_	Medium	2
2-7/8" x 3-1/8" (73 mm x 79 mm)	57951	Non-Vacuum	3/8" (10 mm)	Hook-Face	Short	Medium	2
(70 11111 x 73 11111)	57955	Non-Vacuum	3/8" (10 mm)	Hook-Face	Long	Medium	2



### **Tear Drop Shape**

Diameter	Part No.	Vacuum Type	Thickness	Attachment	Nap	Density	Screws
2.2/4   ~ 0.2/0	57952	Non-Vacuum	3/8" (10 mm)	Vinyl-Face	_	Medium	2
3-3/4" x 2-3/8" (95 mm x 60 mm)	57953	Non-Vacuum	3/8" (10 mm)	Hook-Face	Short	Medium	2
(30 11111 x 00 11111)	57954	Non-Vacuum	3/8" (10 mm)	Hook-Face	Long	Medium	3



### **Raised Panel Shape**

Diameter	Part No.	Vacuum Type	Thickness	Attachment	Nap	Density	Screws
4" x 3/4" (102 mm x 19 mm)	57956	Non-Vacuum	3/8" (10 mm)	Hook-Face	Short	Soft	2
4" x 1-1/4" (102 mm x 32 mm)	57957	Non-Vacuum	3/8" (10 mm)	Hook-Face	Short	Soft	2



**NOTE:** 98293 Complete Raised Panel Pad Assembly includes 57956 pad, mounting plate and two screws. 57905 Kit includes 57956 pad and eight abrasive strips. 98292 Adapter mounts to tool (no pad included).

# **Dynafine® Backsplash Sanding Pads**

**Excellent for Fabricating Solid Surface Coved Backsplashes** 

· Choose radius pads or reverse radius pads.



### **Radius Non-Vacuum Pads**

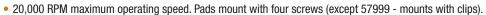
Radius Dimension	Shape	Part Number	Face
1/4" (6 mm)		58020	Vinyl
3/8" (10 mm)		58021	Vinyl
1/2" (13 mm)	igcup	58022	Vinyl
5/8" (16 mm)		58023	Vinyl



### **Reverse Radius Non-Vacuum Pad**

Radius Dimension	Shape	Part Number	Face
3/4" (19 mm)		58024	Vinyl

# Dynabug® "Model T" Pads





### **Vinyl-Face, Non-Vacuum Pads**

Pad Dimensions	Part Number	Thickness	Density
5" (127 mm) Dia.	56246	5/8" (16 mm)	Soft
5 (127 IIIIII) Dia.	56249	3/8" (10 mm)	Medium
6" (152 mm) Dia.	56269	3/8" (10 mm)	Medium
o (192 IIIII) Dia.	56287	5/8" (16 mm)	Soft
4" W x 4-5/16" L (102 mm x 110 mm) with Clips	57999	1/4" (6 mm)	Medium
4-1/4" W x 4-1/2" L	56244	3/8" (10 mm)	Medium
(108 mm x 114 mm)	56245	5/8" (16 mm)	Soft

### **Vinyl-Face, Vacuum Pads**

Pad Dimensions	Part No.	Holes	Thickness	Density
4.4/40.00	56286	6	1/4" (6 mm)	Medium
4-1/4" W x 4-1/2" L (108 mm x 114 mm)	56291	6	3/8" (10 mm)	Medium
(100 11111 X 114 11111)	56293	6	5/8" (16 mm)	Soft

### **Hook-Face, Non-Vacuum Pads**

Pad Dimensions	Part Number	Thickness	Density
5" (127 mm) Dia.	56247	5/8" (16 mm)	Soft
5 (127 IIIIII) Dia.	56248	3/8" (10 mm)	Medium
6" (152 mm) Dia.	56268	3/8" (10 mm)	Medium
o (132 IIIIII) Dia.	56288	5/8" (16 mm)	Soft
4-1/4" W x 4-1/2" L	57996	5/8" (16 mm)	Soft
(108 mm x 114 mm)	57998	3/8" (10 mm)	Medium

### **Hook-Face, Vacuum Pads**

Pad Dimensions	Part No.	Holes	Thickness	Density
5" (127 mm) Dia.	58086*	5	1/2" (13 mm)	Medium
6" (152 mm) Dia.	58093*	6	1/2" (13 mm)	Medium
4 4 / 4    1    1    1    1    1    1	56292	6	3/8" (10 mm)	Medium
4-1/4" W x 4-1/2" L (108 mm x 114 mm)	56294	6	5/8" (16 mm)	Soft
(100 11111 X 114 111111)	56295	6	3/16" (5 mm)	Medium

<sup>\*</sup>For use with Wet Dynabug® "Model T" (page 174)

# **Dynabug<sup>®</sup> Sanding Pads**

• 3/8" (10 mm) thick, medium density pads. Pads mount with four screws.

#### **Non-Vacuum Pads**

Pad Dimensions	Part Number	Face	Nap	Screws
0.0/011 711	57850	Vinyl	-	4
3-2/3" x 7" (93 mm x 178 mm)	57851	Hook	Short	4
(30 11111 × 170 11111)	57852	Hook	Long	4

#### **Vacuum Pads**

Pad Dimensions	Part Number	Face	Nap	Screws
3-2/3" x 7"	57855	Vinyl	_	4
(93 mm x 178 mm)	57856	Hook	Short	4



### **Channel Vacuum Pads**

Pad Dimensions	Part Number	Face	Nap	Screws
3-2/3" x 7"	57870	Vinyl	_	4
(93 mm x 178 mm)	57871	Hook	Short	4

# **Dynabug<sup>®</sup> II Pads**

• 3/8" (10 mm) thick, medium density pads. Pads mount with four screws.

#### **Non-Vacuum Pads**

Pad Dimensions	Part Number	Face
2-3/4" x 7" (68 mm x 175 mm)	56354	Vinyl
3" x 4-1/4"	56315	Hook
(74 mm x 109 mm)	56355	Vinyl
3-1/4" x 5"	56317	Hook
(80 mm x 130 mm)	56357	Vinyl
4-1/4" x 4-1/2"	56330	Vinyl
(108 mm x 114 mm)	56331	Hook

### Vacuum Pads





Pad Dimensions	Part Number	Vacuum Holes	Face
2-3/4" x 7-3/4" (68 mm x 196 mm)	56326	8	Hook
3" x 4-1/4"	56316	4	Hook
(74 mm x 109 mm)	56356	4	Vinyl
0.4/411	56318	8 (4+4)	Hook
3-1/4" x 5" (80 mm x 130 mm)	56319	8	Hook
(00 mm x 100 mm)	56359	8	Vinyl
3-7/8" x 5-5/8" (99 mm x 143 mm)	56323	7 "Delta-Style"	Hook

# **Interface Pads and Pad Conversions**

### For Combining with Standard Dynabrade Pads for Increased Versatility

### **Dynafoam Interface Pads**

- Attaches between sanding pad and Hook-Face abrasive.
- Soft foam increases conformability allowing operator to easily follow contours. Converts standard pad into a fine finishing and finessing pad!
- · Interface pad easily contours to most surfaces.

#### Hook-Face pad

Hook-Face interface pad attaches between sanding pad and Hook-Face abrasive





#### **For Random Orbital Sanders**

Part No.	Diameter	
53974	3" (76 mm)	0
53976	3-1/2" (89 mm)	0
53978	5" (127 mm)	
53980	6" (152 mm)	
53965	6" (152 mm)	
53982	8" (203 mm)	

#### For Dynafine® Detail Sanders

Part No.	Shape	
53970	Tear Drop	$\bigcirc$
53972	Triangle	

#### For 11" Sanders

Part No.	Diam	eter
53998	11"	

#### For Dynaline and Dynabug® Sanders

Part No.	Dimensions
53984	2-3/4" (70 mm) x 11" (279 mm) For the Dynaline
53986	2-3/4" (70 mm) x 8" (203 mm) For the Dynaline
53988	3-2/3" (93 mm) x 7" (175 mm) For the Dynaline and Dynabug®

### **Vinyl-to-Hook Conversions**

 Thin sticky-back sheet adheres to current vinyl-face pad and accepts Hook-Face abrasives and Hook-Face interface pads.

#### Vinyl-face pad

Thin sticky-back sheet with Hook-Face bottom

Hook-Face interface pad can be attached between sanding pad and Hook-Face abrasive

**Hook-Face abrasive** 



Thin stickyback sheet adheres \_\_\_\_\_ to current vinyl-face pad



Hook-Face accepts abrasives and Hook-Face interface pads

#### **For Random Orbital Sanders**

Part No.	Diameter	
53975	3" (76 mm)	$\circ$
53977	3-1/2" (89 mm)	0
53979	5" (127 mm)	
53981	6" (152 mm)	

#### For Dynafine® Detail Sanders

Part No.	Shape	
53971	Tear Drop	$\bigcirc$
53973	Triangle	$\triangle$

#### For Dynaline and Dynabug® Sanders

Part No.	Dimensions			
53985	2-3/4" (70 mm) x 11" (279 mm) For the Dynaline			
53987	2-3/4" (70 mm) x 8" (203 mm) For the Dynaline			
53989	3-2/3" (93 mm) x 7" (175 mm) For the Dynaline and Dynabug®			


# **Hook-to-Vinyl Conversions**

Hook-Face pad

Thin velcro-backed sheet attaches to standard Hook-Face pad and accepts PSA-type abrasives



Loop material attaches to standard —— Hook-Face sanding pad



Premium vinyl-face for PSA-type abrasives

#### **Non-Vacuum and Vacuum**

Part No.	Diameter	Diameter		
53992	5" (127 mm)			

Part No.	Diameter	
53993	6" (152 mm)	

# 11" File Board Sanding Pads

3/8" (10 mm) Thick, Medium Density Pads

#### Pads Mount with Two Screws



Vinyl-Face Pads
Ideal for PSA-type adhesion.
Press abrasive sheet directly
to Vinyl-Face sanding pad.
Quick abrasive removal.



**Hook-Face Pads** 

Short nap pads for use with reattachable sheets.

Long nap pads for use with non-woven nylon sheets.





#### **Non-Vacuum Pads**

Pad Dimensions	Part Number	Face	Nap
0.0/411 4411	57511	Vinyl	_
2-3/4" x 11" (70 mm x 278 mm)	57513	Hook	Short
(70 mm x 270 mm)	57514	Hook	Long

# **Non-Vacuum Pad with Clips**

Pad Dimensions	Part Number	Face
2-3/4" x 11" (70 mm x 278 mm)	57512	Vinyl

# **Hook-Face Buffing Pads**

# For Use with Dynabrade Buffing Tools



Yellow Foam
Cutting - foam cells
are larger and
further apart than
White Foam cells
making the action
more aggressive.



White Foam
Polishing - foam cells
are smaller and
closer together than
Yellow Foam cells
making the action
less aggressive.



Foam
Use during
compounding stage
to remove swirl and
haze marks.

**Orange Waffle** 



**Terry Cloth**Application and removal of waxes and polishes.



**Synthetic Wool** Final finishing and polishing.



Natural Sheepskin Final finishing and polishing; softer feel than synthetic wool.

Pad Dimensions	nensions Part No. Description Type		Color	
	90027	Terry Cloth	Polishing	White
	90028	Synthetic Wool	Polishing	White
3" (76 mm)	90038	Foam Flat	Polishing	White
	90044	Foam Flat	Cutting	Yellow
	90080	Natural Sheepskin	Polishing	White
3-1/4" (83 mm)	90070	Foam Waffle	Polishing	Orange
3-1/2" (89 mm)	90034	Natural Sheepskin	Polishing	Tan
3-3/4" (95 mm)	90071	Foam Waffle	Polishing	Orange
4" (102 mm)	90024	Cotton Buff	Polishing	White
	90036	Natural Sheepskin	Polishing	Tan
5" (127 mm)	90040	Foam Flat	Polishing	White
5 (127 111111)	90045	Foam Flat	Cutting	Yellow
	90081	Natural Sheepskin	Polishing	White
5-1/4" (133 mm)	90063	Foam Waffle	Polishing	Orange
	54330*	Foam Flat	Polishing	Yellow
6" (152 mm)	90046	Foam Flat Cutting		Yellow
	90047	Foam Flat	Polishing	White
7" (178 mm)	90082	Natural Sheepskin	Polishing	White
0   (202 mm)	90041	Foam Flat	Polishing	Blue
8" (203 mm)	90083	Synthetic Wool	Cutting	White

\*NOTE: Part Number 54330 has 5/16"-24 male thread





# Foam-Backed Sanding Pads

# **Soft Density Sanding Pads**



Foam Backing
Soft, dual density
bonded dual action
pad for use on
curved and contour

surfaces.



Hook-Face Pads
Short nap pads
for use with
reattachable discs.



For use with PSA and screen abrasives.



**Non-Vacuum Pads** 

Pad Diameter	Part Number	MOS (RPM)	Face	Mounts with	Thickness
6" (152 mm)	50828	3,200	Rubber	5/8"-11 Female Thread	1-1/4" (32 mm)
8" (203 mm)	50829	3,200	Rubber	5/8"-11 Female Thread	1-1/4" (32 mm)
, ,	54337	1,500	Hook	5 Screws	1" (25 mm)

NOTE: Part Number 54337 is weight-mated to Model 58445 (8" Gear-Driven Orbital Sander)


# **Wet/Dry Sander Disc Pads**

**Hook-Face Pads** 

For Use With 4" to 8" Dia. Wet/Dry Sanders



Urethane
Pads are long
tapered with an
extremely flexible
edge for sanding
contours.



Rigid Backing
For finishing flat
surfaces with
non-woven nylon
abrasive discs.



Foam Backing
Soft, dual density
bonded dual action
pad for use on
curved and contour
surfaces.

### **Non-Vacuum Pads**

Pad Diameter	Part No.	Туре	Nap	MOS RPM	Thread
4"-5"	50146	Rigid	Short	6,000	1/4"-20 Female
(102-127 mm)	50147	Rigid	Short	6,000	3/8"-24 Female
	50155	Rigid	Long	10,000	5/8"-11 Female
	50156	Rigid	Long	10,000	3/8"-24 Female
5" (127 mm)	50884	Rigid	Short	10,000	M14 x 2
	57542	Urethane	Short	4,800	M14 x 2
	57544	Urethane	Short	4,800	5/8"-11 Female
	50946	Foam	Short	3,200	5/8"-11 Female
6" (152 mm)	57543	Urethane	Short	4,800	M14 x 2
	57545	Urethane	Short	4,800	5/8"-11 Female
7-1/4"	50853	Foam	Short	3,200	5/8"-11 Female
(184 mm)	50854	Foam	Short	3,200	M14 x 2
0   (202 mm)	50855	Foam	Short	3,200	5 Screws
8" (203 mm)	50947	Foam	Short	3,200	5/8"-11 Female

# Mini-Dynorbital<sup>®</sup> Disc Pads

**Rigid, Foam and Soft Urethane Pads** 

### **Rigid and Foam Backing**

- 3" (76 mm) dia. pads are compatible with angle-head and palm-style Mini-Dynorbital® sanders; Angle-Head Buffers.
- Hook-face pads accept reattachable abrasive discs as well as polishing buff pads.
- 5,000 RPM maximum.

#### **Soft Urethane**

- 3-1/2" (89 mm) pads have loop-facing to mount to rigid backing pads (P/N 50125 and P/N 50126).
- 5,000 RPM maximum.



**Foam Backing** 

Part Number	Thread Size
50120	1/4"-20 Female
50122	3/8"-24 Female



**Rigid Backing** 

Part Number	Thread Size
50125	1/4"-20 Female
50126	3/8"-24 Female



**Soft Urethane** 

Part Number	Face
54486	Vinyl
54488	Hook

# Mini-Dynorbital<sup>®</sup> Sanding Pads

# **Enhance the Versatility of Your Mini-Dynorbital® Sander**















54017

54087

540

34 5409

#### 3/4" (19 mm) Dia, Sanding Pads

Part No.	Max. RPM	Material	Density	Face	Thread
54017	12,000	Foam	Medium	Rubber	1/4"-20 Female
54085	12,000	Foam	Very Soft	Vinyl	1/4"-20 Female
54087	15,000	Foam	Soft	Vinyl	1/4"-20 Female
54089	7,500	Nylon	Hard	Hook	1/4"-20 Female
54091	15,000	Urethane	Soft	Vinyl	1/4"-20 Female

**NOTE:** To mount pads that have 1/4"-20 female thread directly to tool for conventional rotary action, use 54021 Adapter

### 1-1/4" (32 mm) Dia. Sanding Pads

Part No.	Max. RPM	Material	Density	Face	Thread
54018	12,000	Foam	Medium	Rubber	1/4"-20 Female
54037	12,000	Nylon	Soft	Vinyl	Locking-Type
54084	15,000	Urethane	Soft	Vinyl	1/4"-20 Female
54086	12,000	Foam	Very Soft	Vinyl	1/4"-20 Female
54088	15,000	Foam	Soft	Vinyl	1/4"-20 Female
54090	7,500	Nylon	Hard	Hook	1/4"-20 Female

**NOTE:** To mount pads that have 1/4"-20 female thread directly to tool for conventional rotary action, use 54021 Adapter

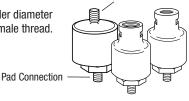
# Mini-Dynorbital<sup>®</sup> Sanding Heads

Tool Connection

**Enhance the Versatility of Your Mini-Dynorbital® Sander** 

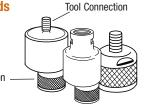
#### For 1/4"-20 Female Thread Pads

 Accepts 76 mm (3") and smaller diameter sanding pads with 1/4"-20 female thread.



For Ma	ale	Lock	ing-Ty	pe '	Threa	id Pac	ls
_							

 Accepts 76 mm (3") and smaller dia. sanding pads with male locking-type threads.



Pad Connection

Part Number	Tool Connection	Pad Connection
54028	1/4"-28 Male	1/4"-20 Male
54034	3/8"-24 Female	1/4"-20 Male
54476	1/4"-20 Female	1/4"-20 Male

Part Number	<b>Tool Connection</b>	Pad Connection
54029	1/4"-28 Male	Locking-Type Female Thread
54035	3/8"-24 Female	1/4"-20 Male
54030*	1/4"-28 Male	1/4"-20 Male

<sup>\*</sup>For Rotary Sanding

# **Hanger for Right Angle Denibber**

**Attaches to Tool for Convenient Workplace Storage** 

### 97161 Tool Hanger

 Lightweight Hanger easily attaches to all models of Dynabrade's Right Angle Denibber, sold separately.

See additional Tool Hangers on page 253!







# **Disc Sanding Pads and Assemblies**

Follow Tool RPM and Abrasive Maximum Operating Speed as Guidelines

#### **Thermoplastic Pads**

- Accepts abrasive discs with 7/8" (22 mm) center hole.
- Fins help expel heat from disc pad extending disc life.
- Flange nut included.



Pad Diameter	Part Number	Pad MOS RPM	Center Hole Diameter	Female Thread	Density
	50150	13,000		M14 x 2	Medium
4.4/011	50288	13,000	5/8"		Hard
4-1/2" (114 mm)	50289	13,000		3/8"-24	Hard
(11411111)	51148	13,000	5/8"		Medium
	51149	13,000		5/8"-11*	Medium
	50151	12,000		M14 x 2	Medium
5" (127 mm)	50296	12,000	5/8"		Hard
(127 11111)	51150	12,000	5/8"		Medium
711	50152	8,500		M14 x 2	Medium
7" (178 mm)	50297	8,500	5/8"		Hard
(170 11111)	51151	8,500	5/8"		Medium

<sup>\*</sup>Includes 51152 Adapter for mounting to 3/8"-24 spindle

### **Rubber Molded Pad with Spiral Ribs**

- Accepts abrasive discs with 7/8" (22 mm) center hole.
- Spiral ribs provide contact points and form air-flow channels, extending disc life.
- · Slotted hub draws cool air behind disc.
- Flange nut included.



Pad Diameter	Part Number	Pad MOS RPM	Thread	Density
4-1/2" (114 mm)	50157	13,500	M14 x 2	Medium
4-1/2 (114 11111)	50281	13,500	5/8"-11 Female	Medium
5" (127 mm)	50282	13,000	5/8"-11 Female	Medium
5 (127 111111)	50317	13,000	M14 x 2	Medium
7" (178 mm)	50283	8,600	5/8"-11 Female	Medium

### **50261 Fibre Disc Phenolic Backing Pad**

#### 4-1/4" (108 mm) Dia. Pad

- · Accepts center hole abrasive discs.
- 5/8"-11 female thread.
- Includes 50267 Pad Assembly with 50268 Locking Nut. (50267 Assembly included with 50321 Disc Sander.)



Pad Diameter	Part Number	Pad MOS RPM	Thread	Density
4-1/4" (108 mm)	50261	25,000	5/8"-11 Female	Hard

#### **50111 Disc Pad Conversion Assembly**

2" (51 mm) Dia. Pad

 Includes 50107 PSA Disc Pad and 50103 Pad Adapter. Converts 1/4"-20 female thread to 1/4" dia. shank, for use with Collets and Chucks.



Pads for PSA-Type 2" (51 mm) Dia. Pad	Discs
Easy application and removal of disc. Remove the disc's liner to reveal a pressure-sensitive adhesive coating. Peel the old disc off the pad, and press on the new disc!	

Pad Diameter	Part Number	Pad MOS RPM	Thread	Density
2" (51 mm)	50107	20,000	1/4"-20 Female	Medium
2 (31 11111)	50109	20,000	3/8"-24 Female	Medium

# Pads for Locking-Type Discs

2" (51 mm), 3" (76 mm) and 4" (102 mm) Dia. Pads

- A quick turn of the disc locks it into place.
- 2" (51 mm) and 3" (76 mm) dia. pads include 50103 Pad Adapter to convert 1/4"-20 female thread to 1/4" dia. shank, for use with Collets and Chucks.



Pad Diameter	Part Number	1 010		Density
2" (51 mm)	51344*	30,000	1/4"-20 Female	Medium
2 (51 111111)	51345	30,000	3/8"-24 Female	Medium
3" (76 mm)	51346*	20,000	1/4"-20 Female	Medium
3 (70 111111)	51347	20,000	3/8"-24 Female	Medium
4" (102 mm)	50191	12,000	3/8"-24 Female	Medium
4 (102 11111)	50192	12,000	3/8"-24 Female	Hard

\*Includes 50103 Pad Adapter to convert 1/4"-20 female thread to 1/4" dia. shank for use with collets and chucks



# **Pneumatic Wheels**

# For Use on Dynastraight® and Dynisher Tools

 When fitted with an abrasive belt and inflated to the desired firmness, our Pneumatic Wheels are ideal for countless grinding and finishing applications.

 Dynabrade Pneumatic Wheels support coated abrasive and non-woven nylon belts for use on metal, wood, plastic, ceramic, fiberglass and composites.

#### **Pneumatic Wheels**

#### **Standard Wheels**

- For general finishing jobs.
- 1/8" thick natural, 65 durometer rubber.

#### **Heavy Duty Wheels**

- When you need a more aggressive wheel for more stock removal.
- 1/4" thick natural, 65 durometer rubber.
- · Extremely durable when used properly wheel is very resistant to gouging.





#### **Wheel Hubs**

#### **Composite Hub**

- · Molded; lightweight design.
- Available with standard construction rubber wheels only.

#### **Heavy Duty Aluminum Hub**

- · Precision machined for balance run-out and thread quality.
- · Easily replace rubber wheel.
- Available with both wheel construction types.





#### **Universal Arbor**

· Pneumatic wheels with a universal arbor include three reducer bushings (1/2", 5/8", 3/4") to greatly increase the wheel compatibility.







# **Inflation Devices and Accessories**

### **Wheel Inflation Tool**

#### Part No. 94465

- · Controlled inflation for valve assemblies that are flush with the hub surface.
- 1/4" female NPT.
- 95633 Nozzle replacement available.



# **Air Pump Assembly**

#### Part No. 98091

Easy slide pump; no compressor needed.



# **Dynastraight® Wheel Shields**

#### Part No. 13032

- For wheels up to 8" dia. x 2" wide.
- Built-in handle.

#### Part No. 13033

- For wheels up to 5" diameter.
- Built-in handle.



# **Dynacushion® Pneumatic Wheel Kits**

#### Part No. 94478

 Includes: 94473 Dynacushion® Pneumatic Wheel (5" dia. x 3-1/2" wide, composite hub, 3/4" bore), coarse non-woven nylon belt and 80-grit DynaCut Belt.

#### Part No. 94479

• Includes: 94472 Dynacushion® Pneumatic Wheel (5" dia. x 3-1/2" wide, composite hub, 5/8"-11 thread), coarse non-woven nylon belt and 80-grit DynaCut Belt.



# **Dynacushion<sup>®</sup> Pneumatic Wheels**

# For Polishing and Blending with Dynastraight® and Dynisher Tools







For full information on Dynastraight® and Dynisher tools, please see pages 32-41.

#### Each Dynacushion® Wheel includes 98130 Low Flow Air Chuck!

• Controlled inflation for hard-to-reach valve assemblies. 1/4" female NPT.



Dimensions Dia. x W	Part No.	Hub Composition	Arbor Hole	Wheel Part No.	Wheel Type	Belt Size W x L	Max. RPM	Recommended Dynabrade Tools	
2-1/4" x	92858	Aluminum	1/2"-13 Thread	94433	Standard	3" x	9,000	Not applicable	
3"	94432	Aluminum	5/8"-11 Thread	34433	Standard	7-3/8"	9,000	13204, 13505, 13509, 13515, 13519, 13520	
	92846		1/2"-13 Thread	92643	Standard			Not applicable	
3" x	92847	Aluminum	5/8"-11 Thread	ozo io otandara		2-1/4" x	7,000	13204/205/209, 13515/519/520	
2-1/4"	92848	7 11 11 11 11 11 11	1/2"-13 Thread	92644	Heavy Duty	W x L     R       3" x 7-3/8"     9,       rd 9-3/4"     7,       rd 100 mm x 289 mm     7,       rd 2-3/4" x 15-1/2"     3,	1,000	Not applicable	
	92849		5/8"-11 Thread	02011	Houry Duty			13204/205/209, 13515/519/520	
	92824		1/2"-13 Thread	92646	Standard			Not applicable	
	92825	Aluminum	5/8"-11 Thread	32040	Standard			13204, 13505, 13515, 13520	
0.4/411.5	92827	Alullillulli	1/2"-13 Thread	92647	Heavy Duty	011.4		Not applicable	
3-1/4" x 3"	92828		5/8"-11 Thread	32047	ricavy Duty		7,000	13204, 13505, 13515, 13520	
ŭ	94507*	Composite	5/8" Bore	94500	Standard			13101/102, 13202/205/207, 13300, 13503/506/508/516/518	
	94508		5/8"-11 Thread					13204, 13505, 13515, 13520	
90 mm x 100 mm	92863*	Aluminum	19 mm w/ 6 mm Slot	92651	Standard		7,000	Not applicable	
	92811	Aluminum	5/8"-11 Thread				3,500	12204 12505/515/521/521	
	94492	Composite	5/8"-11 Thread					13204, 13505/515/521/531	
5" x 2-3/4"	92935	Aluminum	Universal 1/2", 5/8" or 3/4" Bore	94482	Standard			1/2": 13206, 13507	
	92936	Composite	Universal 1/2", 5/8" or 3/4" Bore					5/8": 13207, 13508	
	92801	Aluminum	E/O!! 11 Thread	04401	Ctondord				
	94472	Composito	5/8"-11 Thread	94481	Standard			13204, 13505, 13515, 13521, 13531	
	92805	Composite	5/8"-11 Thread	92656	Heavy Duty			10021, 10001	
5" x	92803	Aluminum	M14 x 2 Thread			3-1/2" x	2 500	Not applicable	
3-1/2"	92937	Aluminum	Universal 1/2", 5/8" or 3/4" Bore	94481	Standard		3,500	1/2": 13206, 13507	
	92938	Composite	Universal 1/2", 5/8" or 3/4" Bore					5/8": 13207, 13508	

NOTE: Speed of tool must not exceed maximum operating speed of accessory.

# **DynaWheel Pneumatic Wheels**

# For Light Grinding and Deburring with Dynastraight® and Dynisher Tools







For full information on Dynastraight® and Dynisher tools, please see pages 32-41.

#### Each DynaWheel includes 98130 Low Flow Air Chuck!

• Controlled inflation for hard-to-reach valve assemblies. 1/4" female NPT.



	Dimensions Diameter x Width	Part No.	Hub Composition	Arbor Hole	Wheel Part No.	Wheel Type	Belt Size Width x Length	Max. RPM	Recommended Dynabrade Tools
		92921	Aluminum	5/8"-11 Thread					13214, 13523
	5" x 1"	92922	Composite	5/8"-11 Thread	02000	Heavy Duty	1" x 15-1/2"		
	5 X I	92923	Aluminum	Universal 1/2", 5/8" or 3/4" Bore	92908		1 1 15-1/2	4,500	1/2": 13206, 13507
		92924	Composite	Universal 1/2", 5/8" or 3/4" Bore					5/8": 13207, 13508
	5" x 1-1/2"	92867	Aluminum	5/8"-11 Thread		Heavy Duty	1-1/2" x 15-1/2"	4,500	13214, 13523
		92868	Composite	5/8"-11 Thread	92665 Heavy Dut				
		92928	Aluminum	Universal 1/2", 5/8" or 3/4" Bore					1/2": 13206, 13507
		92929	Composite	Universal 1/2", 5/8" or 3/4" Bore					5/8": 13207, 13508
		92931	Aluminum	5/8"-11 Thread					13214, 13523
	5" x 2"	92932	Composite	5/8"-11 Thread	92666	Heavy Duty	2" v 15-1/2"	4 500	10214, 10020
	5" x 2"	92933	Aluminum	Universal 1/2", 5/8" or 3/4" Bore	92000	Heavy Duty	2" x 15-1/2"	4,500	1/2": 13206, 13507
		92934	Composite	Universal 1/2", 5/8" or 3/4" Bore					5/8": 13207, 13508

NOTE: Speed of tool must not exceed maximum operating speed of accessory.

# **Slotted Wheels**

# **Grind, Deburr and Blend on all Metals**

# Centrifugal Force Expands the Wheel to Grip the Abrasive

- One-piece construction.
- Slots provide air flow that enables the wheel to run cooler than solid rubber.
- 65 durometer natural rubber with 1/4" cold rolled steel shank for excellent concentricity.
- · Specially designed for use with spiral bands.



Dimensions Diameter x Width	Part Number	Band Size Width x Length	Maximum RPM	Recommended Dynabrade Tools
1" x 1"	92910	1" x 1"		
1" x 1-1/2"	92911	1" x 1-1/2"	10,000 - 12,000	52666, 52676
1" x 2"	92912	1" x 2"		
1-1/2" x 1"	92913	1-1/2" x 1"		
1-1/2" x 1-1/2"	92914	1-1/2" x 1-1/2"	6,000 - 10,000	52665, 52685
1-1/2" x 2"	92915	1-1/2" x 2"		
2" x 1"	92916	2" x 1"		47000 54040 50400
2" x 1-1/2"	92917	2" x 1-1/2"	4,500 - 7,500	47202, 51212, 52102, 52663, 52673
2" x 2"	92918	2" x 2"		02000, 02070

# **Dynaflex Expander Wheels**

**Grind, Deburr and Blend on all Metals** 

### Excellent for Weld Removal and Heavy Deburring or Grinding on the Inside of Pipes and Tanks

- Expander wheels expand as they rotate.
   The simplest, most cost-effective method for holding abrasives on a back-up wheel.
- Air flow behind the flexer enables the wheel to run cooler than solid rubber.
- Offers added flexibility so the wheel cuts fast, but won't gouge.
- Expander wheels require use of abrasive bands. Bands are an abrasive belt with a liner on the inside for more durability and cutting action.
- Use with our Dynastraight® line of portable tools.
- Ideal for heavy duty applications; grinding, deburring, and rough blending of all metals.
- Coated alumina zirconia and non-woven nylon abrasive bands are available for heavy stock removal and finishing.



**ADDITIONAL SPECIFICATIONS:** Arbor Length = wheel width + 1/2"

#### **NOTE:** Speed of tool must not exceed maximum operating speed of accessory

	Dimensions Dia. x Width	Part Number	Arbor Hole	Replacement Hub	Replacement Flexer	Band Size Dia. x Width	Maximum RPM	Recommended Dynabrade Tools	
ATTE	3" x 1"	94560		97252	94578	3" x 1"	0.000	13509, 13519, 13520	
Frank F	<b>3" x 2"</b> 94	<b>3" x 2"</b> 94561 5/8"-11 Female	5/8"-11 Female	97256	94579	3" x 2"	8,000 with Band	13309, 13319, 13320	
	3" x 3"	92875		97258	97280	3" x 3"	With Balla	Not applicable	
47	5" x 1"	94564	E/0" 11 Famala	97270	94580	5" x 1"	5,000	13204, 13505,13515, 13520	
E. Carrier	5" x 2"	94565	5/8"-11 Female	97274	94581	5" x 2"	with Band		

# Accessories

#### **RED-TRED® Eraser Disc**

#### 92295 Complete Assembly

**Patent Pending** 

Maximum 3,500 RPM.

Includes: 92298 Backing Plate 92297 Disc 04127 Flange 96507 Pin Wrench





92298 Backing Plate



92297 Replaceable Disc (4" dia.) features "Staggered Teeth" Design for effective material removal and enhanced cooling of work surface



04127 Flange (5/8"-11) fits most Buffing Tools

#### **RED-TRED® Eraser Decal Removal Wheel**

**92255 Eraser Wheel Only** (Also Fits Competitive Tools) **92257 Eraser Wheel with Hub** 



### **Wheel Hub Assembly**

#### 92284

 Mounts the 3/4" wide wire wheels; also mounts the 92255 Eraser Decal Removal Wheel.



### **DynaZip Accessories** (Also Fit Competitive Tools)

#### **Wire Wheels**

· For various material removal applications.



Part No.	Size	Grade	Use	Tip Type
92245	4" dia. x 3/4" wide	Coarse	Sealants	Bent
92246	4" dia. x 3/4" wide	Medium	Rust	Bent
92247	4" dia. x 3/4" wide	Fine	Paint Removal	Straight
92248	4" dia. x 1/2" wide	Coarse	Sealants	Bent

#### **Overhose Assembly**

- May be used to further reduce noise levels by as much as 5 dB(A).
- Overhose redirects exhaust away from operator and workpiece.

#### Part No. 94994 1-1/4" Diameter x 3' Long

 Use with rear exhaust Disc Sanders and Die Grinders that include our short muffler.

#### Part No. 53621 1-3/4" Diameter x 3' Long

• Use with rear exhaust 1 hp Disc Sanders and Die Grinders.



### **Overhose Water Line Assembly**

Part No. 95801 1" Diameter x 4-1/2' Long

- 95596 Flex Hose (1" dia. x 4-1/2' long with cuff).
- 95361 Air Line (1/4" dia. x 5' long).
- 95579 Water Line Assembly (10' long with fittings).
- 95362 Rubber Connectors.
- Use with Wet Sanders.



# **Arbors**

# **Mount Abrasive Wheels, Discs, Pneumatic Wheels, etc.**

# Use Dynabrade arbors to mount abrasive wheels, discs, stars and other accessories to male spindle tools

For use with many Dynabrade and other manufacturers' portable tools and bench grinders. Mount abrasive wheels, discs, pneumatic wheels, sanding stars and other accessories to 3/8"-24, 1/2"-20 or 5/8"-11 male spindle tools by using the combination of spacers and flanges that suits your application.

#### Part Number 13074

#### **Arbor Kit**

 Mounts to 3/8"-24, 1/2"-20 AND 5/8"-11 male spindle sizes; also accepts any Dynacushion® or accessory which has 5/8" bore from 1/2" to 3" wide in 1/2" increments.





**NOTE:** Speed of tool must not exceed maximum operating speed of accessory

Tool Spindle	Part Number		Arbor Thread	Arbor Bore	Wheel Width
				5/8"	
3/8"-24 Male	13061		-	1"	Up to 2-1/2"
3/0°-24 Male	13074			5/8"	
	13074		_	1"	Up to 3"
	13014		-	14 mm	Up to 51 mm
	13016		-	1/2"	Up to 2"
1/2"-20 Male	13017		-	5/8"	Up to 2"
1/2 -20 Wale	10071			5/8"	Up to 3"
	13071		-	1"	
	13074	10074		5/8"	- Up to 3"
	13074		_		
	13015		5/8"-11 Male	-	3-1/2"
	13073			5/8"	Un to O''
5/01/ 44 M. I.	130/3		_	1"	Up to 3"
5/8"-11 Male	13074		_	5/8"	Up to 3"
	130/4		-	1"	υμ ιυ 3

# Arbors

# **Mount Abrasive Wheels, Discs, Pneumatic Wheels, etc.**

#### "Universal" Shank Arbor

- · Handy accessory fits drills and die grinders!
- · Mount sanding stars, flap wheels, unitized wheels, non-woven nylon wheels, buffs, etc.
- High quality steel arbor; all flanges and spacers included.

#### Part No. 12995

Arbor - 1/4" Shank



#### Part No. 12977

Arbor – 6 mm Shank

 Both arbors accept accessories up to 1" (25 mm) wide which have 1/2" (13 mm) dia. center hole.

#### Part No. 12980

Arbor - 3/8"-24 Female Thread

- Mounts to 3/8"-24 male spindle tools.
- Included with 52052 Lightweight Dyninger.

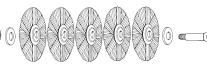
### **Mounting Options for Arbor-Mount** Sanding Stars on 12980 Arbor

The spacing of stars on the arbor, as well as the grit, determine desired sanding aggressiveness. We suggest that the operator explore various grit and spacing combinations based on the following guidelines.

#### Most Aggressive/Less Flexible

Six stars, one spacer. For heavier stock removal; work on flats, edges,

larger surface areas, great for defuzzina hard woods.



#### Least Aggressive/Most Flexible

Two stars, up to ten spacers. For light stock removal reaching into small holes, cut-outs, heavy contours,

tight grooves: great for defuzzing soft woods.





# Threaded **Mandrels**

# For Use with DynaStrip Discs

#### Part No. 95722

- 1/4" diameter with 1/4" shank.
- For DynaStrip discs.

#### Part No. 95749

- 1/2" diameter with 1/4" shank.
- For DynaStrip discs.

# **Drill Chucks**

### **With Mated Keys**

Kevs Included with all Drill Chucks



Thread	Chuck Part No.	Key Part No.
5/16"-24 Female	53031	53051
3/8"-24 Female	53032	53052
1/2"-20 Female	53033	53053
3/8"-24 Female	53087	53053
1/2"-20 Female	53034	53054
	5/16"-24 Female 3/8"-24 Female 1/2"-20 Female 3/8"-24 Female	5/16"-24 Female       53031         3/8"-24 Female       53032         1/2"-20 Female       53033         3/8"-24 Female       53087

# **Disc Mount** Assembly

#### Part No. 50263

4-1/2"-5" (114-127 mm) Dia. Discs

- 50264 Mount and 50268 Flange Nut have 5/8"-11 thread.
- · Accepts discs with center hole.
- 1-3/4" (44 mm) diameter mount allows for maximum disc flexibility.

# **Wheel Mounting** Adapter Kit

#### Part No. 11399

#### Type 27 Wheel Mount

· For use with larger than 5" (127 mm) dia. Type 27 grinding wheels mounted on depressed center wheel grinders.

NOTE: Use only Type 27 reinforced depressed center wheels.



# **Threaded Adapters**

# **NPT Threaded Adapters**

#### User assumes all responsibility for using adapters safely

	Part Number	Exposed Threads	Length	Wrench Flats
95713	95713	1/4" NPT Female – 1/8" NPT Male	25 mm (1")	-
	95714	3/8" NPT Female - 1/4" NPT Male	32 mm (1-1/4")	_
95394	95394	1/2" NPT Female — 3/8" NPT Male	44 mm (1-3/4")	-

# **Collet-to-Thread Adapters**

#### User assumes all responsibility for using adapters safely

		Part No.	Exposed Threads	Shank Dia.	Length	Wrench Flats
50103	51032	50103	1/4" Shank – 1/4"-20 Male	1/4"	32 mm (1-1/4")	11 mm
		51032	1/4" Shank – 1/4"-20 Female	1/4"	38 mm (1-1/2")	-

#### Threaded Adapters

#### User assumes all responsibility for using adapters safely

Threaded Adapter	'5		User assumes all responsibility for using adapters safely				
		Part Number	Exposed Threads	Length	Wrench Flats		
04117	18908	04117	M x 8 Female – 3/8"-24 Male	19 mm (3/4")	12 mm		
	Millian	18908	M x 8 Female – 3/8"-24 Male	35 mm (1-3/8")	11 mm		
54021	53181	54021	1/4"-28 Male – 1/4"-20 Male	30 mm (1-3/16")	14 mm		
-		53181	3/8"-24 Male - 1/2"-20 Male	25 mm (1")	19 mm		
50149	50106	50149	3/8"-24 Female – M14 x 2 Male	25 mm (1")	19 mm		
Califf		50106	3/8"-24 Female – 1/4"-20 Male	27 mm (1-1/16")	14 mm		
42636	93696	42636	3/8"-24 Female - 3/8"-24 Male	25 mm (1")	9 mm		
		93696	3/8"-24 Female – 3/8"-24 Male	25 mm (1")	17 mm		
97103	53549	97103	3/8"-24 Female - 1/2"-20 Male	51 mm (2")	5/8"		
		53549	3/8"-24 Female — 1/2"-20 Male	51 mm (2")	5/8"		
55064	55034	55064	3/8"-24 Female - 5/8"-11 Male	25 mm (1")	17 mm		
- Antillin	PILITING	55034	3/8"-24 Female - 5/8"-11 Male	35 mm (1-3/8")	17 mm		
53652	98050	53652	3/8"-24 Female — 5/8"-11 Male	38 mm (1-1/2")	24 mm		
and the same	- Committee	98050	3/8"-24 Female – 5/8"-11 Male	51 mm (2")	3/4"		
98085	51029	98085	1/2"-13 Female — 5/8"-11 Male	64 mm (2-1/2")	3/4"		
CAMMAN		51029	3/8"-24 Female – 1/4"-20 Female	35 mm (1-3/8")	16 mm		
54039	54040	54039	3/8"-24 Female – 5/16"-24 Female	25 mm (1")	17 mm		
		54040	5/8"-11 Female — 5/16"-24 Female	41 mm (1-5/8")	19 mm		
58058		58058	5/8"-11 Female — 5/8"-11 Male	51 mm (2")	19 mm		
13060		13060	5/8"-11 Female — 5/8"-11 Male	102 mm (4")	19 mm		

# DynaBurr Carbide Burrs

# **Grind, Deburr and Finish on Metal and Other Surfaces**

DynaBurr Carbide Burrs are used with Dynabrade Pencil Grinders and Die Grinders.

Utilized for rapid material removal, precise finishing, deburring and removal of parting lines and flash. Carbide Burrs provide longer life than high-speed steel burrs.



		1/8" & 3	MM DYN	ABURRS, D	OUBLE CL	T STYLE	1/4" & 6	MM DYN	ABURRS, I	OOUBLE C	UT STYLE	
	DynaBurr Shape	Part Number	Tool Style	Cutter Diameter	Flute Length	Shaft Size	Part Number	Tool Style	Cutter Diameter	Flute Length	Shaft Size	Package Quantity
	Cylindor	93338	SA-42	3/32"	7/16"	1/8"	93330	SA-1	1/4"	5/8"	1/4"	1
	Cylinder	93368	SA-42	2.5 mm	11 mm	3 mm	93360	SA-1	6 mm	16 mm	6 mm	1
	Cylinder	93339	SA-43	1/8"	9/16"	1/8"	93331	SA-3	3/8"	3/4"	1/4"	1
E		93369	SA-43	3 mm	14 mm	3 mm	93361	SA-3	9 mm	19 mm	6 mm	1
	Cylinder	93340	SC-41	3/32"	7/16"	1/8"	n/a	n/a	n/a	n/a	n/a	1
		93370	SC-41	2.5 mm	11 mm	3 mm	n/a	n/a	n/a	n/a	n/a	1
	Cylinder	93341	SC-42	1/8"	9/16"	1/8"	93332	SC-1	1/4"	5/8"	1/4"	1
	Radiused End	93371	SC-42	3 mm	14 mm	3 mm	93362	SC-1	6 mm	16 mm	6 mm	1
Charles -	Cylinder Radiused End	n/a	n/a	n/a	n/a	n/a	93333	SC-3	3/8"	3/4"	1/4"	1
		n/a	n/a	n/a	n/a	n/a	93363	SC-3	9 mm	19 mm	6 mm	1
<b>63</b>	Ball	n/a	n/a	n/a	n/a	n/a	93334	SD-3	3/8"	5/16"	1/4"	1
<b>3</b>		n/a	n/a	n/a	n/a	n/a	93364	SD-3	9 mm	8 mm	6 mm	1
	Ball Radiused End	93342	SD-42	1/8"	1/8"	1/8"	n/a	n/a	n/a	n/a	n/a	1
<b>~</b>		93372	SD-42	3 mm	3 mm	3 mm	n/a	n/a	n/a	n/a	n/a	1
	Oval	93343	SE-41	1/8"	7/32"	1/8"	93335	SE-3	3/8"	5/8"	1/4"	1
		93373	SE-41	3 mm	5.5 mm	3 mm	93365	SE-3	9 mm	16 mm	6 mm	1
	Tree	93344	SF-42	1/8"	1/2"	1/8"	n/a	n/a	n/a	n/a	n/a	1
		93374	SF-42	3 mm	13 mm	3 mm	n/a	n/a	n/a	n/a	n/a	1
	Tree Radiused End	93345	SG-44	1/8"	1/2"	1/8"	93336	SF-3	3/8"	3/4"	1/4"	1
		93375	SG-44	3 mm	13 mm	3 mm	93366	SF-3	9 mm	19 mm	6 mm	1
<i>-</i>	Flame Pointed End	93346	SH-41	1/8"	1/4"	1/8"	n/a	n/a	n/a	n/a	n/a	1
		93376	SH-41	3 mm	6 mm	3 mm	n/a	n/a	n/a	n/a	n/a	1
	Taper Radiused End	93347	SL-42	1/8"	1/2"	1/8"	93337	SL-3	3/8"	1-1/16"	1/4"	1
		93377	SL-42	3 mm	13 mm	3 mm	93367	SL-3	9 mm	27 mm	6 mm	1
	14° Cone End	93348	SM-42	1/8"	7/16"	1/8"	n/a	n/a	n/a	n/a	n/a	1
		93378	SM-42	3 mm	11 mm	3 mm	n/a	n/a	n/a	n/a	n/a	1
377	10° Inverted	93349	SN-42	1/8"	3/16"	1/8"	n/a	n/a	n/a	n/a	n/a	1
	Cone	93379	SN-42	3 mm	5 mm	3 mm	n/a	n/a	n/a	n/a	n/a	1

n/a = Not Available.

# **DynaBurr Carbide Burr Kit**

• Kits (1/8", 3 mm, 1/4" or 6 mm) include one Carbide Burr of each shape, as shown above. Packaged in high-quality wooden case.

Kit Number	Burr Shaft Size	Burr Quantity
93351	1/8"	12
93381	3 mm	12
93350	1/4"	8
93380	6 mm	8





# **Leveling Jacks**

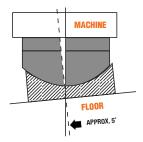
# **For Precision Machine Leveling and Support**

#### Ensure Consistent Stability and Optimal Machine Performance

- Lower surface of wedge is specially contoured to float laterally within concave base unit, automatically compensating for uneven floor conditions up to 5 degrees of slope.
- Black oxide finish resistant to corrosion and rust. Grooved top allows oils and liquids to run out; also helps dissipate vibration.
- · Wedge action allows easy adjustment of height (1/4" - 3/8") with the turn of a wrench.
- · Both models shown with optional Vibration-Absorbing Mounting Pad.

#### **Wedge-Action Leveling Jacks**

- Two-piece design that provides solid support from 3,000 to 9,000 pounds/foot.
- · Low-profile is ideal for applications constricted by reduced height.



#### **Vertical Motion Leveling Jacks**

- Three-piece design combines the advantages of a wedge-action jack with vertical lift capabilities in one unique and practical unit.
- Level and support up to 30,000 pounds/foot.
- Use with or without anchor bolts, depending upon installation. When anchor bolts are used, they pass through the entire assembly without interfering with the leveling action.

# **Vibration Absorbing Mounting Pads**

- · Recommended to reduce the transmission of internal machine noise to the building structure and dissipate transmitted vibrations from one machine to another.
- Pads are resistant to oil, grease and acids. They resist breakdown under load and over time.
- See chart below for Leveling Jack/mounting pad assembly numbers.

#### Vi-Sorb Pads

- Provide basic vibration reduction.
- Available with all models of Dynabrade Leveling Jacks. Also sold separately.



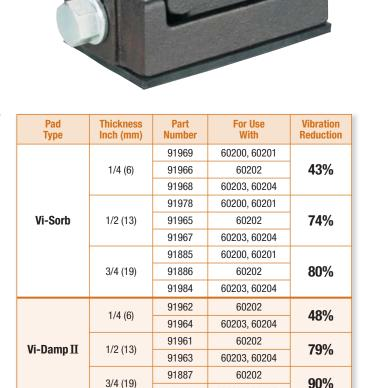
#### Vi-Damp II Pads

- · Highly recommended, innovative polymer construction affords increased vibration reduction at heavier weights.
- Available with Dynabrade Leveling Jacks of 15,000-30,000 pound/foot capacity. Also sold separately.

E32	

#### **Leveling Jack Specifications**

Model No.	Recommended Max. Lifting Weight	Rise	Height x Width x Length	Weight lbs.		
60200	3,000 lbs.	1/4"	1-1/8" x 3-1/2" x 6"	5	_	
60201	9,000 lbs.	3/8"	2-1/4" x 3-1/2" x 6"	11	_	
60202	15,000 lbs.	3/16"	2-1/2" x 3-1/2" x 5-3/4"	11	1"	
60203	20,000 lbs.	1/4"	2-3/4" x 3-1/2" x 6-3/4"	14	1-1/8"	
60204	30,000 lbs.	1/4"	2-3/4" x 3-1/2" x 6-3/4"	14	1-1/8"	



Wedge-Action Assembly

**Vertical Motion** Assembly

#### **Leveling Jack/Mounting Pad Assemblies**

with 1/4" Vi-Sorb	with 1/2" Vi-Sorb	with 3/4" Vi-Sorb	with 1/4" Vi-Damp II	with 1/2" Vi-Damp II	with 3/4" Vi-Damp II
60205	60206	60207	-	-	-
60208	60209	60210	-	-	_
60211	60212	60213	60217	60218	60229
60214	60215	60216	60219	60220	60231
60230	60221	60232	60233	60234	60235

91988

60203, 60204

# **DynaMitt Sanding Glove**

### **Hand-Sanding Has Never Been Easier**

#### Part No. 58005

- Palm side of DynaMitt accepts hook-face abrasive sheets (sold separately).
- · Ideal for sanding contours.
- · Easily control pressure and sanding coverage.
- Includes rubber insert for more rigid applications.
   Insert fits into pocket under hook-face area.

#### **DynaMitt Pack**

#### Part No. 58009

 Includes 58005 DynaMitt and rubber insert, plus 93889 Abrasive Sheet Sample Kit (13 abrasive sheets in various grits).





# **Safety-Lock Throttle Levers**

# Help Prevent Accidental Tool Start-up

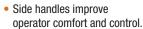
 Remove standard throttle lever from tool and install new safety-lock lever in seconds.

- Safety-lock levers are available for all Dynabrade air tools.
- Call our customer service department to identify which safety-lock lever fits your tool.



## **Side Handles**

# Various Designs & Styles





 Please contact customer service department to mate handle to each tool.



# **Tool Hangers**

### **For Use with Dynabuffers**

 Optional lightweight hanger easily attaches to Dynabrade Dynabuffers for convenient workplace storage.

#### Part No. 97166

For use with 3" (76 mm) dia.
 Dynabuffer and Mini-Dynorbital®
 Silver Supreme.

#### Part No. 56592

For use with 5" (127 mm) dia.
 Dynabuffer (58455).



# Tool Handle Assembly

### For Use with Dynabrade Tools

Part No. 53163

- Heavy-duty construction; perfectly centered over tool for ideal balance and comfort.
- Compatible with selected models of the Dynabelter®, Dynastraight®, Lightweight Dynastraight®, Dynisher, Mini-Dynisher, Dynafile® III, Disc Sanders, Depressed Center Wheel Grinders, Cut-Off Wheel Tools and Drills.



# Dynūba

### **Cleaning and Polishing Products for Abrasive and Polishing Belts**

#### Dynūba 100

#### Ozone Safe

- Our most popular Dynūba product extends belt life.
- Keeps belts free of metal build-up when sanding non-ferrous metals with grit 80 or finer.



Part Name	Part Number	Size	Container
	60000	11.25 oz.	Aerosol Can
	60005	16 oz.	Spray Bottle
Dynūba 100	60001	1 Gallon	Can
	60003	5 Gallon	Can
	60004	55 Gallon	Drum
Dynūba 26	60020	1-1/2 lb.	Grease Tube
Dynūba 103	60030	1/2 lb.	Cleaning Stick
Dynūba 171	60035	3 lb.	Polishing Tube

#### Dynūba 26

- Abrasive belt grease for use with all metals.
- Promotes free cutting, improves abrasive belt life; prevents heat discoloration.

# , improves rents heat

#### Dynūba 103

- Removes abrasive belt build-up of wood and resin residue.
- Apply to grit side of moving abrasive belts and discs.
- 8-1/2" x 1-1/2" x 1-1/2" gum rubber stick



#### Dynūba 171

- · Easily cleaned.
- For brilliant cut and color on stainless and aluminum.
- Polishing compound for cloth belts and rag wheels. Apply to moving cloth belts or rag wheel.



## **Lubricants and Grease**

### **Help Prevent Downtime**

#### **Dynabrade Air Lube (10W/NR)**

- · Formulated for pneumatic equipment.
- Absorbs up to 10% of its weight in water.
- Prevents rust and formation of gum/sludge for longer tool operation with greater power and less downtime.

Part No. 95821 118 ml (4 oz.) Part No. 95842 473 ml (1 pt.)

Part No. 95843 3.8 / (1 gallon)

Part No. 96101
Display Box

• 24 - 118 ml (4 oz.) bottles

#### **Gear Oil** Part No. 95848

2.5 oz. (74 ml) Tube

- Formulated for Dynabrade geared tools utilizing a wick-type lubrication system.
- Apply every 8 hours of operation into tool's lubrication fitting.



- Easy to apply using with Dynabrade P/N 95541 Grease/Oil Gun
- (shown, sold separately).

**NOTE:** For non wick-type lubrication systems, use 95542 Gear Grease.

## General air tool maintenance begins with motor lubrication

Filter-Regulator-Lubricators (see page 224) are also necessary for greater performance and increased life of air tools. Dynabrade tools must be used with Filter-Regulator-Lubricators to maintain all warranties.

#### **Grease and Grease Gun**

- Multi-purpose grease for all types of bearings, cams, gears.
- High film strength; excellent resistance to water, steam, etc.
- Workable range -18° C to 149° C (0° F to 300° F).



Part No. 95541

Push-Type Grease Gun

One-hand operation.

Part No. 95542 283.5 g (10oz.) Tube

# Finesse Sanding Creme and Glaze

#### For Use with Dynabrade Buffers

#### **Finesse Sanding Creme**

- A sanding compound for metal, fiberglass and composites.
- · Use with fine-grade sanding discs.

#### Part No. 95723

4 oz. (118 ml)

Part No. 95724

1 qt. (946 ml)

Part No. 95725

1 gal. (3.8 l)



 For use with slow-speed tools to achieve a high gloss after compounding.

Part No. 95727

4 oz. (118 ml)

Part No. 95728

1 qt. (946 ml)





# **Dynamount Bench Mount**

# **Mounts Portable Air Tools Securely and Frees Operator's Hands**

- Tool clamp swivels 180° for set-up versatility.
- Heavy-duty, rugged construction; easily mounts to workbench.
- Stands 9-3/4" tall in the upright position.
- · Mounted tool can be rotated within clamp for desired positioning.

#### **Universal Bench Mount**

#### Part No. 80020

 Accepts air tools with motor diameters up to 1-3/4" diameter, such as Dynafile<sup>®</sup>.

#### Part No. 80021

 Has custom worktable. Designed exclusively for Dynafile<sup>®</sup> II and Dynafile<sup>®</sup> III.

#### Part No. 80022

 Designed exclusively for Dynabelter® models 11475, 11476 and 11477.

### Foot Pedal and Hose Assembly

#### Part No. 80015

- Connects to bench-mounted air tool; provides on/off foot control of air tool operation.
- Includes 11291 Foot Pedal and 11292 8' Hose Assembly (3/8" I.D. x 11/16" O.D.) with two 1/4" NPT male fittings.



# **Portable Wet Tank Assembly**

# Preset Your Desired Water Flow with Valve Tank

#### Part No. 95990

- Eliminates the need for a garden hose.
   Two gallon capacity. Heavy-duty corrosion resistant construction.
- Translucent tank allows easy viewing of liquid level.
- Hand pump manual pressurizes container (50 PSIG maximum pressure). No need for external power source.
- Adjustable "water feed" valves at two locations. Use valve at tool as an on/off switch.



## **Contact Wheels and Assemblies**

### **Keep Your Belt Tools Running at Maximum Efficiency**

Wheels and Assemblies for Use with Dynabrade Abrasive Belt Tools

#### Many configurations are available to accommodate a variety of applications

The first Contact Wheel assembly listed (\*) is the assembly that comes standard with Contact Arm shown. All optional assemblies are listed below the standard assembly.

Contact Wheel assemblies include Contact Wheel plus two bearings. Certain assemblies may also contain a shaft and/or spacers. Refer to individual parts pages for breakdown.

#### **Dynafile® Contact Arm Assemblies**

Contact Arm Part No.		Wheel Assembly Part No.		Wheel Part No.	Wheel Dia.	Wheel Width	Wheel I.D.	Face Surface	Material
11178	The state of the s	11068*		11067	5/16"	3/8"	1/4"	Crowned	Steel
11179	-	11078*		11077	5/8"	3/8"	3/8"	Crowned	70 Duro Rubber
11212		11066*		11065	5/16"	1/8"	1/4"	Flat	Steel
		11068*		11067	5/16"	3/8"	1/4"	Crowned	Steel
11213		11070		11069	7/16"	3/8"	1/4"	Crowned	70 Duro Rubber
		11076		11075	7/16"	3/8"	3/8"	Crowned	Steel
		11070*		11069	7/16"	3/8"	1/4"	Crowned	70 Duro Rubber
11214		11068		11067	5/16"	3/8"	1/4"	Crowned	Steel
		11076		11075	7/16"	3/8"	3/8"	Crowned	Steel
11215		11072*	<b>6</b>	11071	7/16"	1/8"	3/8"	Crowned	Brass
11213		11074	0_	11073	5/8"	1/8"	3/8"	Crowned	70 Duro Rubber
11216		11074*		11073	5/8"	1/8"	3/8"	Crowned	70 Duro Rubber
11210		11072	•	11071	7/16"	1/8"	3/8"	Crowned	Brass
		11076*	<b>=</b> _	11075	7/16"	3/8"	3/8"	Crowned	Steel
11217		11068		11067	5/16"	3/8"	1/4"	Crowned	Steel
		11070		11069	7/16"	3/8"	1/4"	Crowned	70 Duro Rubber

### **Keep Your Belt Tools Running at Maximum Efficiency**

### **Dynafile® Contact Arm Assemblies (Cont'd)**

	Oultact Ai III Assoi			7100011	ibiy oon	ioo otai	iddid vv	itii oonta	CLAIIII SHOWII
Contact Arm Part No.		Wheel Assembly Part No.		Wheel Part No.	Wheel Dia.	Wheel Width	Wheel I.D.	Face Surface	Material
11218		11078*		11077	5/8"	3/8"	3/8"	Crowned	70 Duro Rubber
		11080*	0 -	11079	1"	3/8"	3/8"	Round Radiused	70 Duro Rubber
11219		11078		11077	5/8"	3/8"	3/8"	Crowned	70 Duro Rubber
		11086	<b>0</b> _	11085	1"	3/8"	3/8"	V-Shaped	90 Duro Urethane
11228		11078*			5/8"	3/8"	3/8"	Crowned	70 Duro Rubber
11231		11084*	<b>0</b> _	11083	3/4"	1/2"	3/8"	Crowned	70 Duro Rubber
		11086*	<b>0</b> _	11085	1"	3/8"	3/8"	V-Shaped	90 Duro Urethane
11232		11080	0 -	11079	1"	3/8"	3/8"	Round Radiused	70 Duro Rubber
	.4	11078		11077	5/8"	3/8"	3/8"	Crowned	70 Duro Rubber
11234		11080*	0 _	11079	1"	3/8"	3/8"	Round Radiused	70 Duro Rubber
11237	The state of the s	11066*		11065	5/16"	1/8"	1/4"	Flat	Steel
11238	The state of the s	11051*	9	N/A	1/4"	3/8"	N/A	Flat	Steel
		11068*		11067	5/16"	3/8"	1/4"	Crowned	Steel
11239		11070		11069	7/16"	3/8"	1/4"	Crowned	70 Duro Rubber
		11076		11075	7/16"	3/8"	3/8"	Crowned	Steel
11240		11078*		11077	5/8"	3/8"	3/8"	Crowned	70 Duro Rubber
11241		11074*		11073	5/8"	1/8"	3/8"	Crowned	70 Duro Rubber
11241		11072		11071	7/16"	1/8"	3/8"	Crowned	Brass

### **Keep Your Belt Tools Running at Maximum Efficiency**

### **Dynafile® Contact Arm Assemblies (Cont'd)**

\*Assembly comes standard with Contact Arm shown

Contact Arm Part No.		Wheel Assembly Part No.		Wheel Part No.	Wheel Dia.	Wheel Width	Wheel I.D.	Face Surface	Material
11243		11084*		11083	3/4"	1/2"	3/8"	Crowned	70 Duro Rubber
11244		11078*		11077	5/8"	3/8"	3/8"	Crowned	70 Duro Rubber
11245		11078*	<b>@</b>	11077	5/8"	3/8"	3/8"	Crowned	70 Duro Rubber
11252		11093	0 _	11092	1"	3/8"	3/8"	Round Radiused	40 Duro Rubber
11253		-		11377	2-1/8"	1/2"	5/8"	Flat	Urethane
11255		-	0	11378	2-1/8"	1/4"	5/8"	Flat	Urethane
11054		-		11375	4-3/8"	1/2"	5/8"	Flat	Urethane
11254		-		11376	4-3/8"	1/4"	5/8"	Flat	Urethane
11255		11078*		11077	5/8"	3/8"	3/8"	Crowned	70 Duro Rubber
11258		11078*		11077	5/8"	3/8"	3/8"	Crowned	70 Duro Rubber
11261	The second second	11078*	<b>6</b> _	11077	5/8"	3/8"	3/8"	Crowned	70 Duro Rubber
11262	-	11078*	0 _	11077	5/8"	3/8"	3/8"	Crowned	70 Duro Rubber
11297		11090*	<u>@</u>	11077	5/8"	3/8"	3/8"	Crowned	70 Duro Rubber
11312		11078*	0 _	11077	5/8"	3/8"	3/8"	Crowned	70 Duro Rubber

### $\textbf{Dynafile}^{\texttt{@}}\, \textbf{II}\,\, \textbf{Contact}\,\, \textbf{Arm}\,\, \textbf{Assemblies}$

Contact Arr Part No.	n	Wheel Assembly Part No.		Wheel Part No.	Wheel Dia.	Wheel Width	Wheel I.D.	Face Surface	Material
11200		11088*		11077	5/8"	3/8"	3/8"	Crowned	70 Duro Rubber
		11068*		11067	5/16"	3/8"	1/4"	Crowned	Steel
11201	13	11070		11069	7/16"	3/8"	1/4"	Crowned	70 Duro Rubber
		11076	<b>=</b> _	11075	7/16"	3/8"	3/8"	Crowned	Steel

### **Keep Your Belt Tools Running at Maximum Efficiency**

### **Dynafile® II Contact Arm Assemblies (Cont'd)**

	II dolltuct Ai iii As			7100011	ibly coll	Comes standard		itii ooiita	00741111 01107711
Contact Arm Part No.		Wheel Assembly Part No.		Wheel Part No.	Wheel Dia.	Wheel Width	Wheel I.D.	Face Surface	Material
11202		11074*		11073	5/8"	1/8"	3/8"	Crowned	70 Duro Rubber
11202		11072	•	11071	7/16"	1/8"	3/8"	Crowned	Brass
11203		11078*	<b>6</b> _	11077	5/8"	3/8"	3/8"	Crowned	70 Duro Rubber
		11080*	0 _	11079	1"	3/8"	3/8"	Round Radiused	70 Duro Rubber
11204		11078		11077	5/8"	3/8"	3/8"	Crowned	70 Duro Rubber
		11086	<b>1</b> _	11085	1"	3/8"	3/8"	V-Shaped	90 Duro Urethane
11206		11282*	<b>6</b>	11281	3/4"	5/8"	3/8"	Crowned	70 Duro Rubber
11220		11352*		11353	5/16"	5/8"	1/4"	Crowned	Steel
		11086*	0_	11085	1"	3/8"	3/8"	V-Shaped	90 Duro Rubber
11280		11078		11077	5/8"	3/8"	3/8"	Crowned	70 Duro Rubber
		11080	0 _	11079	1"	3/8"	3/8"	Round Radiused	70 Duro Rubber
11286		11078*	<b>6</b> _	11077	5/8"	3/8"	3/8"	Crowned	70 Duro Rubber
11287		11282*	0	11281	3/4"	5/8"	3/8"	Crowned	70 Duro Rubber
11200		11332*	=_	11333	1/4"	3/8"	3/16"	Crowned	Steel
11300		11342		11343	5/16"	3/8"	3/16"	Crowned	50 Duro Rubber
11301		11068*	3-	11067	5/16"	3/8"	1/4"	Crowned	Steel
11301		11070		11069	7/16"	3/8"	1/4"	Crowned	70 Duro Rubber
11304		11078*	0 _	11077	5/8"	3/8"	3/8"	Crowned	70 Duro Rubber

11360

# **Contact Wheels and Assemblies (Cont'd)**

### **Keep Your Belt Tools Running at Maximum Efficiency**

#### **Dynafile® II Contact Arm Assemblies (Cont'd)** \*Assembly comes standard with Contact Arm shown **Contact Arm** Wheel Assembly Wheel Wheel Wheel **Face** Material Part No. Part No. Part No. Width **Surface** Dia. I.D. Round 11305 11093 11092 1" 3/8" 3/8" 40 Duro Rubber Radiused 11312 11078\* 11077 5/8" 3/8" 3/8" Crowned 70 Duro Rubber 11314 11066\* 11065 5/16" 1/8" 1/4" Flat Steel 11320 11078\* 11077 5/8" 3/8" 3/8" 70 Duro Rubber Crowned 1/4" 11070\* 11069 7/16" 3/8" Crowned 70 Duro Rubber 11321 11068 11067 5/16" 3/8" 1/4" Steel Crowned 11076 11075 7/16" 3/8" 3/8" Crowned Steel 11322 11090\* 11077 5/8" 3/8" 3/8" Crowned 70 Duro Rubber 11325 11078 11077 5/8" 3/8" 3/8" Crowned 70 Duro Rubber 11329 11078\* 11077 5/8" 3/8" 3/8" 70 Duro Rubber Crowned 11072\* 11071 7/16" 1/8" 3/8" Crowned Brass 11330 11073 5/8" 1/8" 11074 3/8" Crowned 70 Duro Rubber 7/16" 3/8" 3/8" 11076\* 11075 Steel Crowned 11337 1/4" 11067 5/16" 3/8" 11068 Crowned Steel 11342\* 11343 5/16" 3/8" 3/16" Crowned 50 Duro Rubber 11341 1/4" 11332 11333 3/8" 3/16" Crowned Steel 1/4" 11350 11352\* 11353 5/16" 5/8" Crowned Steel

11077

5/8"

3/8"

3/8"

Crowned

70 Duro Rubber

11078\*

### **Keep Your Belt Tools Running at Maximum Efficiency**

### Mini-Dynafile® II Contact Arm Assemblies

	name in dentact Ai			Assembly comes standard with contact Aim site						
Contact Arm Part No.		Wheel Assembly Part No.		Wheel Part No.	Wheel Dia.	Wheel Width	Wheel I.D.	Face Surface	Material	
15025		11093	0 _	11092	1"	3/8"	3/8"	Round Radiused	40 Duro Rubber	
15026		11078*	<b>0</b>	11077	5/8"	3/8"	3/8"	Crowned	70 Duro Rubber	
13020	(Married II - ma)	11086		11085	1"	3/8"	3/8"	V-Shaped	90 Duro Urethane	
15027		11074*		11073	5/8"	1/8"	3/8"	Crowned	70 Duro Rubber	
13027	that 0	11072		11071	7/16"	1/8"	3/8"	Crowned	Brass	
15028		11080*	0 _	11079	1"	3/8"	3/8"	Round Radiused	70 Duro Rubber	
15029		11086*	0_	11085	1"	3/8"	3/8"	V-Shaped	90 Duro Urethane	
13029		11080		11079	1"	3/8"	3/8"	Round Radiused	70 Duro Rubber	
		11068*		11067	5/16"	3/8"	1/4"	Crowned	Steel	
15030	•	11070		11069	7/16"	3/8"	1/4"	Crowned	70 Duro Rubber	
		11076		11075	7/16"	3/8"	3/8"	Crowned	Steel	
		11070*		11069	7/16"	3/8"	1/4"	Crowned	70 Duro Rubber	
15031		11068		11067	5/16"	3/8"	1/4"	Crowned	Steel	
		11076	<b>=</b> -	11075	7/16"	3/8"	3/8"	Crowned	Steel	
15032		11332*		11333	1/4"	3/8"	3/16"	Crowned	Steel	
15032		11342		11343	5/16"	3/8"	3/16"	Crowned	50 Duro Rubber	
15033		11342*		11343	5/16"	3/8"	3/16"	Crowned	50 Duro Rubber	
13033	-	11332		11333	1/4"	3/8"	3/16"	Crowned	Steel	

### **Keep Your Belt Tools Running at Maximum Efficiency**

### **Dynafile® III Contact Arm Assemblies**

Contact Arm Part No.		Wheel Assembly Part No.		Wheel Part No.	Wheel Dia.	Wheel Width	Wheel I.D.	Face Surface	Material
11200		11088*	0	11077	5/8"	3/8"	3/8"	Crowned	70 Duro Rubber
11203		11078*		11077	5/8"	3/8"	3/8"	Crowned	70 Duro Rubber
11204		11080*	0_	11079	1"	3/8"	3/8"	Round Radiused	70 Duro Rubber
11206	- 5	11282*	0	11281	3/4"	5/8"	3/8"	Crowned	70 Duro Rubber
11286		11078*		11077	5/8"	3/8"	3/8"	Crowned	70 Duro Rubber
11287		11282*	0	11281	3/4"	5/8"	3/8"	Crowned	70 Duro Rubber
11320		11078*		11077	5/8"	3/8"	3/8"	Crowned	70 Duro Rubber
11702	~	11638*	0_	11637	4"	1/2"		Round Radiused	70 Duro Rubber
15321	3	15320*		15318	3/4"	7/8"	3/8"	Crowned	70 Duro Rubber
15326		15320*		15318	3/4"	7/8"	3/8"	Crowned	70 Duro Rubber
		15349*	0	11617	2"	1"	5/8"	Flat	90 Duro Rubber
15350		15346	<i>-</i>	15342	2"	5/8"	5/8"	Crowned	40 Duro Rubber
15550		15347	<b>)</b> –	15343	2"	1"	5/8"	V-Shaped	70 Duro Rubber
		15348	0	11649	2"	1"	5/8"	Flat	70 Duro Rubber
		15348*	Q	11649	2"	1"	5/8"	Flat	70 Duro Rubber
15351		15346	<i>•</i> _	15342	2"	5/8"	5/8"	Crowned	40 Duro Rubber
10001		15347	<b>/</b> –	15343	2"	1"	5/8"	V-Shaped	70 Duro Rubber
		15349	0	11617	2"	1"	5/8"	Flat	90 Duro Rubber

### **Keep Your Belt Tools Running at Maximum Efficiency**

### **Dynafile® III Contact Arm Assemblies (Cont'd)**

Contact Arm Part No.	Wheel Assembly Part No.		Wheel Part No.	Wheel Dia.	Wheel Width	Wheel I.D.	Face Surface	Material
	15346*	<b>#</b> _	15342	2"	5/8"	5/8"	Crowned	40 Duro Rubber
15356	15347	<b>•</b> –	15343	2"	1"	5/8"	V-Shaped	70 Duro Rubber
15550	15348	0	11649	2"	1"	5/8"	Flat	70 Duro Rubber
	15349	0	11617	2"	1"	5/8"	Flat	90 Duro Rubber
	15347*	<b>•</b> -	15343	2"	1"	5/8"	V-Shaped	70 Duro Rubber
15357	15346	<b>#</b> _	15342	2"	5/8"	5/8"	Crowned	40 Duro Rubber
10007	15348	0	11649	2"	1"	5/8"	Flat	70 Duro Rubber
	15349	0	11617	2"	1"	5/8"	Flat	90 Duro Rubber
15368	15359*		15358	1"	5/8"	5/8"	Flat	70 Duro Rubber
13300	11616	<b>□</b> 0 a	11615	1"	5/8"	5/8"	Flat	80 Duro Rubber
	15348*	0	11649	2"	5/8"	5/8"	Flat	70 Duro Rubber
15075	15346	<b>#</b> _	15342	2"	5/8"	5/8"	Crowned	40 Duro Rubber
15375	15347	<b>•</b> –	15343	2"	5/8"	5/8"	V-Shaped	70 Duro Rubber
	15349	0	11617	2"	5/8"	5/8"	Flat	90 Duro Rubber

### **Keep Your Belt Tools Running at Maximum Efficiency**

### **Dynabelter® Contact Arm Assemblies**

Contact Arm Part No.		Wheel Assembly Part No.		Wheel Part No.	Wheel Dia.	Wheel Width	Wheel I.D.	Face Surface	Material
		11650*	<b>0</b>	11649	2"	1"	5/8"	Standard	70 Duro Rubber
11681	Allla .	11644	0	11643	2"	1/2"	5/8"	Crowned	90 Duro Rubber
11001	6	11634	(2)	11633	2"	1"	5/8"	Crowned	40 Duro Rubber
		11618	<b>6</b> 9	11617	2"	1"	5/8"	Standard	90 Duro Rubber
11663		11616*	<b>•</b> -	11615	1"	1"	5/8"	Flat	80 Duro Rubber
11668		11616*		11615	1"	1"	5/8"	Flat	80 Duro Rubber
		11620*	0	11619	4"	1"	5/8"	Crowned	40 Duro Rubber
11677		11689		11688	4"	1"	5/8"	Scoop	60 Duro Urethane
		11636	_	11635	4"	1"	5/8"	Scoop	80 Duro Urethane
11682		11638*	0	11637	4"	1/2"	5/8"	Severely	70 Duro Rubber Radiused
		11642*	_0	11641	4"	5/8"	5/8"	Scoop	40 Duro Rubber
11684		11892		11886	4"	5/8"	5/8"	Scoop	80 Duro Urethane
		11889		11888	4"	5/8"	5/8"	Scoop	90 Duro Urethane
		11618*	0 -	11617	2"	1"	5/8"	Standard	90 Duro Rubber
11717	الم	11644	0	11643	2"	1/2"	5/8"	Standard	90 Duro Rubber
11717		11634	(3	11633	2"	1"	5/8"	Crowned	40 Duro Rubber
		11650	@ <sub>=</sub>	11649	2"	1"	5/8"	Standard	70 Duro Rubber
11870		11847*	0	11846	2"	2"	1-1/8"	Standard	70 Duro Urethane
11070		11851		11850	2"	2"	1-1/8"	Standard	90 Duro Urethane

# **Drop-In Motors**

### **Reduce Costly Downtime Associated with Routine Maintenance**

#### For Models Not Listed, Please Contact Customer Service

Model No.	Drop-In Motor														
11475	01711	14000	01198	48370	45300	51392	01904	52206	01390	52531	02050	52715	01889	53104	55059
11477	52440	14010	01198	48500	01392	51393	01911	52211	01044	52532	02051	52716	01889	53105	55059
12200	53406	14200	01711	48503	01393	51394	01905	52212	01044	52537	01911	52717	01889	53106	55059
12201	53406	15003	01393	48520	45294	51395	01905	52213	01044	52538	02030	52718	01889	53135	53406
12202	53406	15006	01393	48521	45295	51396	01904	52216	01030	52540	02030	52719	01911	53143	01905
12204	53406	15300	01711	48522	45296	51397	01911	52218	01030	52541	02050	52720	01911	53232	02410
12205	53406	15302	01711	48530	45294	51400	53408	52221	01044	52542	02051	52721	01911	53233	02411
12206	53406	15360	15379	48531	45295	51401	53409	52222	01044	52557	02093	52722	01911	53234	02410
12207	53406	15400	01711	48532	45296	51402	53408	52223	01044	52558	02093	52760	01426	53235	02410
12250	02501	15401	01711	48540	45294	51405	53408	52242	01904	52561	01911	52802	01428	53242	02415
13100	53407	15420	01711	48541	45295	51410	53408	52256	01712	52562	01911	52831	52945	53243	02416
13101	53406	30200	53169	48542	45296	51411	53408	52257	01712	52563	01991	52832	52946	53244	02415
13102	53407	30304	53169	49135	45298	51412	53409	52258	01712	52564	01911	52833	52945	53245	02415
13200	53170	30336	53169	49425	45297	51415	53408	52267	01030	52565	01911	52834	52945	53251	02410
13201	53169	30337	53169	50210	02050	51430	53408	52276	01713	52573	01893	52835	52946	53252	02410
13202	53169	40320	01030	50211	02050	51450	01136	52277	01713	52574	01893	52836	52944	53253	02410
13204	53169	40321	01030	50302	01911	51451	01184	52278	53170	52576	02218	52861	53408	53261	02415
13205	53169	40324	01030	50320	55055	51454	01136	52280	02093	52577	01911	52862	52887	53262	02415
13206	53170	40326	01030	50321	01911	51455	01184	52289	01717	52578	01911	52863	52887	53263	02415
13207	53170	40330	01030	50324	55055	51470	53169	52290	01717	52579	01911	52864	52887	53400	53406
13214	53170	40335	01030	50340	55060	51472	53169	52293	01717	52580	01911	52900	31635	53401	53406
13220	53169	40352	01253	50350	01385	51474	53169	52294	01717	52590	54807	52903	52945	53402	53406
13280	53406	40353	01253	50561	02050	51476	53169	52297	01717	52596	01426	52904	52946	53403	53406
13300	53408	40381	53409	50570	02050	51479	53169	52373	01894	52597	01428	52905	52945	53403	53406
13301	53409	46000	45294	51130	01712	51600	53169	52374	01894	52630	01426	52906	52945	53410	53406
13310	53408	46001	45295	51134	01127	51601	53169	52376	01911	52631	01426	52907	52946	53415	53407
13320	53408	46002	45296	51200	53407	51602	53169	52377	01911	52632	01426	52931	52945	53417	53407
13400	01136	47200	45297	51201	53406	51603	53169	52378	01911	52633	01426	52932	52946	53420	53406
13401	01136	47201	45298	51202	53407	51604	53169	52379	01911	52634	01426	52933	52945	53430	53406
13410	01136	47202	45297	51203	53407	51605	53169	52380	01911	52635	01426	52934	52945	53435	53407
13411	01136	47211	53408	51204	53406	51700	52887	52400	01132	52638	01426	52935	52946	53440	53406
13450	01904	47212	53409	51205	53407	51820	02030	52402	01132	52639	01426	52936	52944	53455	53407
13460	01904 01904	47800 47801	45294 45295	51225 51226	02030 02050	51821 51822	02050 02051	52405 52410	01132 01711	52656 52657	01428 01428	52986 52987	52945 52946	53460 53465	53407 53407
13500 13501	01888	47802	45295	51226	02050	51846	02031	52410	01711	52660	01428	53037	01198	53465	53407
13502	01888	47820	45294	51227	02031	51847	02050	52412	01711	52662	01887	53046	02030	53501	01127
13502	01888	47821	45294	51230	02050	51848	02050	52415	01711	52663	01908	53040	02050	53501	01127
13505	10888	47822	45296	51231	02050	52050	53406	52418	17929	52665	01908	53047	02050	53502	01127
13506	10888	48201	45299	51235	01392	52051	53406	52420	02219	52666	01908	53060	55057	53510	01127
13507	01887	48203	45299	51236	01392	52052	53406	52430	02216	52667	01908	53072	53409	53511	01127
13508	01887	48205	01390	51300	01198	52060	53407	52431	02216	52668	01908	53073	53408	53521	01905
13509	01886	48207	01390	51301	01198	52061	53407	52434	02400	52669	01905	53074	53409	53522	01905
13511	01905	48315	45294	51301	01198	52062	53407	52435	02400	52672	01904	53077	53407	53523	01905
13512	01905	48316	45295	51302	01198	52100	53170	52436	01711	52673	01911	53078	53406	53531	01910
13515	01905	48317	45296	51303	01198	52100	53169	52438	01911	52675	01911	53079	53407	53532	01910
13516	01905	48325	45299	51304	01296	52101	53169	52439	02030	52676	01911	53080	01136	53533	01910
13517	01904	48327	45299	51305	01296	52101	53170	52500	01392	52677	01911	53081	01184	53781	01880
13518	01904	48335	01390	51306	01296	52102	53170	52503	01392	52678	01911	53090	55059	53783	01910
13519	01903	48337	01390	51307	01297	52102	01717	52515	02087	52679	01911	53091	55059	53807	01044
13520	01904	48341	45299	51330	01712	52103	53170	52516	02089	52700	01711	53092	52916	53808	01345
13521	01888	48345	45300	51331	01712	52104	53169	52518	55056	52705	02050	53093	51915	53811	01346
13523	01887	48350	45299	51332	01713	52105	53170	52520	02030	52706	02030	53094	52916	53812	02400
13525	01888	48355	45299	51333	01713	52200	01390	52521	02050	52710	02030	53095	55059	53868	01427
13531	01905	48360	45299	51390	01905	52202	01390	52522	02051	52711	02050	53096	55056	53869	01427
13535	01887	48365	45300	51391	01905	52204	01390	52530	02030	52712	02051	53103	55057	54343	01882

## Drop-In Motors (Cont'd)

### **Reduce Costly Downtime Associated with Routine Maintenance**

#### For Models Not Listed, Please Contact Customer Service

Model No.	Drop-In Motor														
54347	01881	54736	01882	56715	02030	57900	58096	59005	59453	59035	59452	69005	69456	69035	69458
54359	01882	54740	01899	56719	02051	57906	58096	59008	59453	59038	59455	69008	69456	69038	69458
54363	01891	54742	01890	56723	01390	57910	58096	59009	59453	59039	59455	69009	69456	69039	69458
54369	01890	54744	01891	56727	53409	57930	58096	59010	59453	59040	59455	69010	69459	69040	69461
54374	01899	54746	01890	56739	01717	58000	58096	59013	59456	59043	59458	69013	69459	69043	69461
54387	01890	54767	01881	56743	01908	58010	58096	59014	59456	59044	59458	69014	69459	69044	69461
54391	01717	54769	01882	56747	01908	58015	58096	59015	59451	59100	59458	69015	69454	69100	69450
54400	01881	54771	01880	56751	53407	58017	58096	59018	59451	59103	59488	69018	69454	69103	69450
54403	01882	54773	01882	56755	01391	58034	02030	59019	59451	59104	59488	69019	69454	69104	69450
54406	01880	54775	01880	56759	01713	58035	02050	59020	59451	59105	59488	69020	69457	69105	69451
54409	01882	54777	01882	57101	51375	58037	02030	59023	59454	59108	59489	69023	69457	69108	69451
54421	01899	54783	01899	57126	51365	58038	02030	59024	59454	59109	59489	69024	69457	69109	69451
54424	01890	54785	01890	57127	02093	58039	02030	59025	59454	59110	59489	69025	69460	69110	69452
54427	01891	54787	01891	57500	59480	58050	53408	59028	59457	59113	59490	69028	69460	69113	69452
54430	01890	54789	01890	57502	59480	58054	59490	59029	59457	59114	59490	69029	69460	69114	69452
54730	01881	54791	01891	57502	59480	59000	59450	59030	59457	69000	69453	69030	69455		
54732	01882	54793	01890	57503	59480	59003	59450	59033	59452	69003	69453	69033	69455		
54734	01880	55126	55150	57504	59480	59004	59450	59034	59452	69004	69453	69034	69455		

# **Drop-In Motor "Ten Packs"**

#### For Use with Dynorbital-Spirit® Random Orbital Sanders

Pad Diameter	Orbit Diameter	Ten Pack	Ten Pack with Repair Tools
011 0 4 /011	3/8" (10 mm)	59470	59460
3", 3-1/2" (76 mm, 89 mm)	3/16" (5 mm)	59471	59461
(70 11111, 03 11111)	3/32" (2.5 mm)	59472	59462
EII.	3/8" (10 mm)	59473	59463
5" (127 mm)	3/16" (5 mm)	59474	59464
(127 11111)	3/32" (2.5 mm)	59475	59465
OII.	3/8" (10 mm)	59476	59466
6" (152 mm)	3/16" (5 mm)	59477	59467
(132 11111)	3/32" (2.5 mm)	59478	59468



#### For Use with Dynorbital® Silver Supreme Random Orbital Sanders

Pad Diameter	Orbit Diameter	Ten Pack	Ten Pack with Repair Tools
011	3/8" (10 mm)	69467	N/A
3" (76 mm)	3/16" (5 mm)	69468	N/A
(76 mm)	3/32" (2.5 mm)	69469	N/A
0.4/01	3/8" (10 mm)	69470	N/A
3-1/2" (89 mm)	3/16" (5 mm)	69471	N/A
(09 11111)	3/32" (2.5 mm)	69472	N/A
en.	3/8" (10 mm)	69473	N/A
5" (127 mm)	3/16" (5 mm)	69474	N/A
(127 11111)	3/32" (2.5 mm)	69475	N/A
CII	3/8" (10 mm)	69476	N/A
6" (152 mm)	3/16" (5 mm)	69477	N/A
(132 11111)	3/32" (2.5 mm)	69478	N/A



# **Motor Tune-Up Kits**

### **Includes Assorted Parts to Maintain Your Motor at Peak Efficiency**

#### For Models Not Listed, Please Contact Customer Service

Model No.	Tune-Up Kit														
11475	96045	13517	96532	30336	96260	48350	96541	50570	96179	51400	96174	52061	96173	52418	96529
11476	96011	13518	96532	30337	96260	48355	96541	51130	95600	51401	96174	52062	96173	52420	96044
11477	96259	13519	96532	40320	96044	48360	96541	51134	96007	51402	96174	52100	96260	52430	96045
11486	96011	13520	96532	40321	96044	48365	96541	51200	96173	51405	96174	52101	96260	52431	96045
12200	96261	13521	96532	40324	96044	48370	96541	51201	96173	51410	96174	52102	96260	52434	98623
12201	96261	13523	96532	40326	96044	48500	96541	51202	96173	51411	96174	52103	96260	52435	95600
12202	96261	13525	96532	40330	96044	48503	96541	51203	96173	51412	96174	52104	96260	52436	96045
12204	96261	13531	96532	40335	96044	48520	96541	51204	96173	51415	96174	52105	96260	52438	96532
12205	96261	13535	96532	40352	96074	48521	96541	51205	96173	51430	96174	52200	96048	52439	96179
12206	96261	14000	95600	40353	96074	48522	96541	51225	96179	51450	96234	52202	96048	52500	96049
12207	96261	14010	95600	40381	96174	48530	96541	51226	96179	51451	96234	52204	96048	52503	96049
12250	96533	14200	95840	46000	96541	48531	96541	51227	96179	51454	96234	52206	96048	52515	96522
13100	96173	14300	96011	46001	96541	48532	96541	51230	96179	51455	96234	52211	96044	52516	96522
13101	96173	14303	96011	46002	96541	48540	96541	51231	96179	51458	96672	52212	96044	52518	96522
13102	96173	14306	96011	47200	96541	48541	96541	51232	96179	51459	96672	52213	96044	52520	96179
13200	96260	15003	96074	47201	96541	48542	96541	51235	96049	51470	96178	52216	96044	52521	96179
13201	96260	15006	96074	47202	96541	49135	96541	51236	96049	51472	96178	52218	96044	52522	96179
13202	96260	15300	96233	47211	96541	49400	96541	51300	95600	51474	96178	52221	96044	52530	96179
13204	96260	15302	96233	47212	96541	49401	96541	51301	95600	51476	96178	52222	96044	52531	96179
13205	96260	15360	96233	47800	96541	49410	96541	51302	95600	51479	96178	52223	96044	52532	96179
13206	96260	15400	96233	47801	96541	49420	96541	51303	95600	51510	96672	52242	96045	52537	96532
13207	96260	15401	96233	47802	96541	49425	96541	51304	96530	51511	96672	52256	96045	52538	96179
13214	96260	15420	96233	47820	96541	49430	96541	51305	96530	51600	96178	52257	96045	52540	96179
13220	96260	18000	96650	47821	96541	49440	96541	51306	96530	51601	96178	52258	96045	52541	96179
13280	96173	18001	96650	47822	96541	49455	96541	51307	96530	51602	96178	52267	96044	52542	96179
13300	96174	18010	96653	48201	96541	50210	96179	51330	96259	51603	96178	52276	96045	52557	96522
13301	96174	18011	96653	48203	96541	50211	96179	51331	96259	51604	96178	52277	96045	52558	96522
13310	96174	18015	96653	48205	96541	50302	96532	51332	96259	51605	96178	52278	96045	52561	96532
13320	96174	18020	96675	48207	96541	50303	96041	51333	96259	51820	96179	52280	96522	52562	96532
13400	96234	18025	96675	48315	96541	50304	96041	51350	96531	51821	96179	52289	96045	52563	96532
13401	96234	18026	96675	48316	96541	50307	96041	51390	96532	51822	96179	52290	96045	52564	96532
13410	96234	18050	96672	48317	96541	50320	96047	51391	96532	51846	96179	52293	96045	52565	96532
13411	96234	18055	96673	48325	96541	50321	96047	51392	96532	51847	96179	52294	96045	52573	96532
13450	96532	18056	96673	48327	96541	50324	96047	51393	96532	51848	96179	52297	96045	52574	96532
13460	96532	18063	96671	48335	96541	50340	96047	51394	96532	52050	96173	52373	96532	52576	96039
13500	96532	18067	96673	48337	96541	50348	96043	51395	96532	52051	96173	52374	96532	52577	96532
13501	96532	18075	96665	48341	96541	50350	96042	51396	96532	52052	96173	52376	96532	52578	96532
13502	96532	18080	96675	48345	96541	50561	96179	51397	96532	52060	96173	52377	96532	52579	96532
13503	96532	18100	96675			١				<u>'</u>		52378	96532	52580	96532
13505	96532	18101	96675					650				52379	96532	52590	96505
13506	96532	18160	96675		_	-	di A					52380	96532	52596	96100
13507	96532	18180	96675		(II)		-1-		-			52400	96044	52597	96100
13508	96532	18253	96673						-	6	2	52402	96044	52630	96100
13509	96532	18255	96673	0					-	0		52405	96044	52631	96100
13511	96532	18256	96673		-Can	MC	3		15	0	-	52410	96045	52632	96100
13512	96532	18258	96673		1	0	-					52412	96045	52633	96100
13515	96532	30200	96260			(	00	0	9	0		52413	96045	52634	96100
13516	96532	30304	96260									52415	96045	52635	96100

# Motor Tune-Up Kits (Cont'd) Includes Assorted Parts to Maintain Your Motor at Peak Efficiency

#### For Models Not Listed, Please Contact Customer Service

	Model No.	Tune-Up Kit														
	52638	96100	52905	96067	53261	96553	54424	98623	56859	96024	57923	96169	58461	98220	59113	96510
	52639	96100	52906	96067	53262	96553	54427	98623	56862	96024	57924	96169	58465	98220	59114	96510
	52656	96100	52907	96067	53263	96553	54430	98623	56863	96024	57925	96169	58466	98220	59115	96510
52600         96532         52833         98067         53401         96333         94734         96800         56874         90224         59110         96510         56860         96522         59100         96530         96833         54734         96800         68684         40024         57328         86160         58600         98222         6900         9650           52666         96532         52933         96067         53410         96333         54734         96820         68880         96024         57309         96308         58500         98222         69000         96620           52666         96532         52986         96067         53410         9617         4742         98823         68804         86024         57300         96330         5800         96222         69000         96620           52668         96532         52047         96179         53410         96333         54741         96820         56800         96024         58010         96306         58500         98222         6900         96620           52676         96532         53047         96179         53450         96333         54773         96680         57400         96179 <t< td=""><td>52657</td><td>96100</td><td>52931</td><td>96067</td><td></td><td>96333</td><td>54730</td><td>96680</td><td>56870</td><td>96024</td><td></td><td>96169</td><td>58480</td><td>98224</td><td>59116</td><td>96510</td></t<>	52657	96100	52931	96067		96333	54730	96680	56870	96024		96169	58480	98224	59116	96510
52662         08522         52933         96067         53402         96333         54734         96800         5680         96124         57928         96169         58500         98222         59118         96510               52665             96532             52935             96067             53410             9833             54742             98623             5880             96024             57928             9618             58501             98222             69000             96620               52666             96532             52986             96067             53417             96179             54742             98623             56804             96024             58010             96236             56803             96222             69030             5680             96170             53417             96779             54748              98623             56801             96000             58600             96024             58017             96205             58600             96024             58017             96000             69620             56804             96024             58017             96000             96020             58000             96024             96017             58000             96000             96000             96000 <td>52660</td> <td>96532</td> <td>52932</td> <td>96067</td> <td>53401</td> <td>96333</td> <td>54732</td> <td>96680</td> <td>56873</td> <td>96024</td> <td></td> <td>96169</td> <td>58485</td> <td>98224</td> <td>59117</td> <td>96510</td>	52660	96532	52932	96067	53401	96333	54732	96680	56873	96024		96169	58485	98224	59117	96510
52663         08532         52934         9067         53403         96333         54736         96680         96024         57929         96109         58501         98222         60003         96620           52666         66532         52393         9067         53414         9179         54744         98623         58884         96024         58000         96236         5868         36024         58000         96236         5868         96024         58000         96236         5868         96024         58000         96236         5868         96024         58000         96236         5868         96024         58000         96236         5868         96024         58001         96236         5868         96024         58010         96236         5868         96024         58017         9603         5860         9622         58000         9620         5860         9622         58004         96179         58600         96620         5867         96832         53049         96179         58478         96860         57101         96837         58037         96179         58007         9620         58600         9622         58001         9622         58001         9622         58001         96	52662	96532	52933	96067		96333	54734	96680	56874	96024	57928	96169	58500	98222		96510
52666         96532         52936         96067         53415         96179         54742         98623         56884         96204         58010         96236         58503         98222         69004         96620           52668         96522         52987         6060         53420         98333         54767         9680         5689         96024         58010         96236         5809         96204         58010         96236         5809         96204         58010         96236         5809         96204         58010         96236         5809         96222         69008         96620           52678         98532         53047         6179         53435         96179         53433         64717         96800         7510         96537         55050         98222         69010         96620           52678         96532         53000         96047         53460         96179         54775         96680         75740         96170         53003         96179         96322         53000         96174         5300         96079         54785         96620         57470         96100         5600         96179         967777         96680         57400         96107 <t< td=""><td></td><td>96532</td><td>52934</td><td>96067</td><td></td><td>96333</td><td>54736</td><td>96680</td><td>56880</td><td>96024</td><td></td><td>96169</td><td>58501</td><td></td><td>69000</td><td>96620</td></t<>		96532	52934	96067		96333	54736	96680	56880	96024		96169	58501		69000	96620
52666         96532         52936         96067         53415         96179         54742         98623         56884         96204         58010         96236         58503         98222         69004         96620           52668         96522         52987         6060         53420         98333         54767         9680         5689         96024         58010         96236         5809         96204         58010         96236         5809         96204         58010         96236         5809         96204         58010         96236         5809         96222         69008         96620           52678         98532         53047         6179         53435         96179         53433         64717         96800         7510         96537         55050         98222         69010         96620           52678         96532         53000         96047         53460         96179         54775         96680         75740         96170         53003         96179         96322         53000         96174         5300         96079         54785         96620         57470         96100         5600         96179         967777         96680         57400         96107 <t< td=""><td></td><td></td><td></td><td></td><td></td><td></td><td></td><td></td><td></td><td></td><td></td><td></td><td></td><td></td><td></td><td></td></t<>																
52667         96532         52986         96067         53417         96179         54744         98623         56890         96224         58010         96236         58504         98222         69005         96620           52668         96532         53047         96700         53435         96179         53435         96179         53435         96179         53435         96179         53435         96179         53430         96179         53430         96179         53430         96179         53430         96179         53430         96179         53435         96179         53430         96179         53430         96333         54771         96680         57160         96537         56053         96179         95000         96170         56620           52676         96532         53000         96047         53460         96179         54775         96680         57400         96107         58033         96773         96620           52676         96532         53077         96174         53500         96077         54785         96623         57400         96107         54830         96224         96303         96177         96020         96177         96020         96177	52666	96532	52936	96067	53415	96179	54742	98623	56884	96024	58000	96236	58503	98222	69004	96620
52668         96532         52987         96067         53420         96333         54746         98623         56893         96224         58056         98222         69008         96620           52678         96532         53047         96179         53439         96179         54789         96800         57171         96800         57171         96803         57174         96800         57171         96537         96334         86179         53440         96333         54771         96800         57126         96537         96303         96179         94789         96800         57127         96532         58035         96179         94787         96800         57126         96537         96333         96179         94777         96800         57127         96522         58035         96179         95080         9679         95777         96800         7487         96800         74777         96800         74777         96800         74707         96707         96777         96780         96770         96777         96707         96777         96823         57401         96107         58039         96179         59000         96100         96700         57477         96707         96777         96707		96532	52986	96067		96179	54744	98623	56890	96024	58010	96236	58504		69005	96620
52669         96532         53037         95000         53430         96330         54767         96800         56894         96024         58017         96336         58069         98222         69009         96620           52672         96532         53046         96179         53438         96179         54789         96800         57101         96537         58033         96179         58808         98222         69010         96620           52676         96532         53046         96179         53460         96179         54775         9680         57401         96107         58033         96179         59000         69510         69018         96620           52676         96532         53073         96174         53801         96007         54785         98623         57404         96107         58040         98576         59005         96110         69018         96620           52676         96322         53073         96174         53351         96007         54785         98623         57404         96107         58041         98576         59005         9610         69018         96620           52710         96179         53078         96174 <t< td=""><td></td><td></td><td></td><td>96067</td><td></td><td></td><td></td><td></td><td></td><td></td><td></td><td></td><td></td><td></td><td></td><td></td></t<>				96067												
52672         96532         53046         96179         53435         96179         54769         96800         57101         96537         58034         96179         58807         98222         69010         9620           52676         96532         53040         96179         53440         96333         54771         96800         57127         96523         58033         96179         58003         96101         69011         96620           52676         96532         53000         96173         53460         96179         54775         96680         57400         96107         58038         96179         59000         69510         69011         96620           52676         96532         53073         96174         53350         96077         54787         98623         57407         96107         58040         98576         59000         96510         69019         96620           52706         96179         53078         96174         53351         9607         54787         98623         57407         96107         58040         98717         59009         9610         69024         9620           52710         96179         53080         96234		96532	53037	95600		96333	54767	96680	56894	96024		96236	58506	98222	69009	96620
52673         96532         53047         96179         53450         96333         54771         96800         57126         96522         58035         96179         53455         96333         54773         96800         57127         96522         58037         96179         59000         96510         69014         96620           52677         96532         53073         96174         53507         96774         53501         96007         54785         96820         57401         96107         58039         96179         59000         96510         69018         96620           52679         96532         53074         96174         53501         96007         54785         98623         57407         96107         58039         96710         59005         96710         69019         96620           52700         96179         53077         96174         53311         96007         54789         98623         57407         96107         58050         96710         59010         96510         69022         96620           52710         96179         53080         96234         53523         96532         567126         96542         57503         96109         58401																
52675         96532         53048         96179         53455         96333         54773         96680         57127         96522         58037         96179         59000         69511         69014         96620           52678         96532         53072         96173         53465         96179         54775         96680         57401         96107         58038         96179         59003         96110         69018         9622           52678         96532         53073         96174         53501         96007         54785         98623         57405         96107         58040         98576         59005         96610         69019         96620           52709         96179         53073         96173         53510         96007         54789         98623         57407         96107         58041         98576         59009         96610         69023         9622         55270         96179         53073         96174         53501         96032         54793         98623         57500         96109         58070         96169         59013         9610         69024         9622           52710         96179         53080         96244         53531	52673	96532	53047	96179	53440	96333	54771	96680	57126	96537	58035	96179	58509		69013	96620
52676         96532         53060         96047         53460         96179         54775         96680         57400         96107         58038         96179         59003         96510         69015         96620           52678         96532         53073         96174         53501         96007         54785         98623         57404         96107         58040         98576         59005         95005         96100         69019         9622           52700         96045         53077         96174         53510         96007         54789         98623         57407         96107         58040         98676         59008         96510         69023         96220           52706         96179         53078         96174         53511         96007         54789         98623         57500         96109         58054         9610         59010         96100         96100         96100         96100         9001         96100         96020         99013         96610         69023         96620           52710         96179         53080         96047         53531         96532         56719         96179         97500         96100         58070         96169																
52677         96532         53072         96173         53465         96179         54777         9680         57401         96107         58039         96179         59004         96510         69018         96620           52678         96532         53073         96174         53501         96007         54787         98623         57405         96107         58041         98576         59008         96510         69029         96620           52706         96045         53077         96173         53510         96007         54789         98623         57407         96107         58041         98501         59008         96510         69023         96620           52706         96179         53078         96174         53821         96532         54793         98623         57500         96109         58054         96510         59010         96020         9620           52710         96179         53080         96234         53522         96532         56713         96129         57503         96109         58075         96109         59010         96010         59010         96010         59010         96010         59021         96510         69023         96620 </td <td></td> <td>96179</td> <td></td> <td></td> <td>69015</td> <td></td>												96179			69015	
52678         96532         53073         96174         53501         96007         54785         98623         57404         96107         58040         98576         59005         96510         69019         96620           52709         96032         53077         96173         53510         96007         54787         98623         57407         96107         58050         96170         59009         96510         69024         96620           52706         96179         53078         96174         53511         96072         54791         98623         57502         96109         58050         96101         59010         96510         69024         96620           52710         96179         53080         96234         53521         96532         55126         96542         57503         96109         58075         96169         59014         96510         69024         96620           52711         96179         53081         96234         56523         56715         96179         96109         58070         96109         59014         96510         69024         96620           52715         96179         53081         96234         96532         56715																
52679         96532         53074         96174         53502         96007         54787         98623         57405         96107         58041         98576         59008         96510         69020         96620           52705         96179         53078         96174         53511         96007         54791         98623         57500         96109         58050         96100         59010         96100         59010         96100         59010         96170         53000         96174         53511         96007         54791         98623         57502         96109         58070         96169         59013         96510         69024         96520           52710         96179         53081         96234         53523         96532         56715         96179         96100         58075         96107         59014         96101         69028         96620           52711         96179         53081         96244         53523         96532         56713         96179         96100         58010         98220         59013         9610         69023         96620           52715         96532         53093         96466         53733         96522         56773																
52700         96045         53077         96173         53510         96007         54789         98623         57407         96107         58050         96174         59009         96510         69023         96620           52706         96179         53078         96174         53521         96532         54793         98623         57502         96109         58074         9610         59013         96510         69023         96620           52710         96179         53080         96234         53522         96532         56715         96179         57504         96109         58075         96169         59014         96510         69028         96620           52711         96179         53080         96247         53531         96532         56719         96179         57500         96107         58400         98220         59018         96510         69023         96620           52715         96532         53091         96047         53531         96532         56727         96049         57553         96107         58405         98220         59018         9610         69033         96620           52716         96532         53094         96466 <t< td=""><td></td><td></td><td></td><td></td><td></td><td></td><td></td><td></td><td></td><td></td><td>l ——</td><td></td><td></td><td></td><td>69020</td><td></td></t<>											l ——				69020	
52705         96179         53078         96174         53511         96007         54791         98623         57500         96109         58070         96109         59010         96510         69024         9620           52710         96179         53309         96174         53521         96332         55126         9652         57503         96109         58070         96169         59013         96510         69025         96620           52711         96179         53308         96234         53523         96532         56715         96179         57503         96109         58401         98202         59014         96100         69029         96620           52715         96179         53030         96047         53531         96532         56713         96179         57550         96107         58401         9820         59019         96510         69039         96620           52716         96532         53093         96466         53733         96532         56723         96049         57571         96018         58409         98220         59023         96510         69034         96220           52716         96532         53093         96466 <td< td=""><td></td><td></td><td></td><td></td><td></td><td></td><td></td><td></td><td></td><td></td><td></td><td></td><td></td><td></td><td></td><td></td></td<>																
52706         96179         53079         96174         53521         96322         54793         98623         57502         96109         58070         96169         59013         96510         69025         9620           52710         96179         53080         96234         53522         96532         55126         96542         57503         96109         58075         96169         59014         96510         69028         96620           52711         96179         53081         96324         53523         96532         56719         96179         57504         96107         58401         98220         59015         96510         69030         96620           52716         96532         53091         96646         53533         96532         56723         96049         57571         96018         58405         98220         59019         96510         69033         96620           52716         96532         53093         96466         53781         96632         56724         96532         57573         96018         58405         98220         59023         96510         69033         96620           52719         96532         53094         96466         <																
52710         96179         53080         96234         53522         96532         55126         96542         57503         96109         58075         96169         59014         96510         69028         96620           52711         96179         53081         96234         53523         96532         56715         96179         57504         96109         58400         98220         59015         96510         69029         96262           52715         96532         53091         96047         53531         96532         56723         96049         57553         96107         58405         98220         59019         96510         69033         96620           52716         96532         53092         96466         53533         96532         56727         96049         57571         96018         58409         98220         59023         96510         69034         96620           52718         96532         53094         96466         53783         96532         56743         96532         57573         96018         58410         98221         59024         96510         69034         9620           52719         96532         53006         96047         <						96532						96169			69025	
52711         96179         53081         96234         53523         96532         56715         96179         57504         96109         58400         98220         59015         96510         69029         96620           52712         96179         53090         96047         53531         96532         56719         96179         57550         96107         58401         98220         59018         96510         69030         96620           52716         96532         53091         96466         53533         96532         56727         96049         57571         96018         58406         98220         59019         96510         69034         96620           52717         96532         53093         96466         53781         96632         56739         96045         57572         96018         58400         98220         59023         96510         69035         96620           52718         96532         53094         96466         53783         96532         56743         96532         57574         96018         58410         98221         59023         96510         69038         96620           52719         96532         53096         96047																
52712         96179         53090         96047         53531         96532         56719         96179         57550         96107         58401         98220         59018         96510         69030         96620           52716         96532         53091         96047         53532         96532         56727         96049         57571         96018         58406         98220         59019         96510         69033         96620           52717         96532         53093         96466         53781         96680         56739         96045         57571         96018         58409         98220         59020         96510         69034         96620           52718         96532         53094         96466         53781         96632         56743         96532         57574         96018         58410         98221         59023         96510         69033         96620           52719         96532         53094         96467         53807         96621         56747         96532         57574         96018         58411         98221         59025         96510         69033         96620           52720         96532         53103         96047																
52715         96532         53091         96047         53532         96532         56723         96049         57553         96107         58405         98220         59019         96510         69034         96620           52717         96532         53092         96466         53533         96532         56727         96049         57571         96018         58406         98220         59020         96510         69034         96620           52718         96532         53093         96466         53781         96680         56739         96532         57573         96018         58410         98221         59024         96510         69038         96620           52719         96532         53095         96047         53807         98621         56751         96173         57575         96018         58411         98221         59024         96510         69038         96620           52721         96532         53103         96047         53808         98621         56751         96173         57575         96018         58414         98221         59029         96510         69049         59620           52722         96532         53104         96047																
52716         96532         53092         96466         53533         96532         56727         96049         57571         96018         58406         98220         59020         96510         69034         96620           52717         96532         53093         96466         53781         96680         56739         96045         57572         96018         58409         98220         59023         96510         69035         96620           52718         96532         53094         96466         53783         96532         56743         96532         57573         96018         58410         98221         59024         96510         69038         96620           52720         96532         53096         96047         53808         98621         56751         96173         57575         96018         58414         98221         59028         96510         69049         96620           52722         96532         53103         96047         53811         98623         56759         96529         57583         96018         58415         98220         59039         96510         69044         96620           52760         96100         53105         96047																
52717         96532         53093         96466         53781         96680         56739         96045         57572         96018         58409         98220         59023         96510         69035         96620           52718         96532         53094         96466         53783         96532         56743         96532         57573         96018         58410         98221         59024         96510         69038         96622           52720         96532         53096         96047         53808         98621         56751         96133         57575         96018         58411         98221         59028         96510         69039         96620           52721         96532         53103         96047         53811         98623         56755         96049         57582         96018         58415         98220         59029         96510         69040         96620           52720         96532         53104         96047         53868         96100         56800         96024         57583         96018         58416         98220         59033         96510         69044         96620           52802         96100         53106         96047																
52718         96532         53094         96466         53783         96532         56743         96532         57573         96018         58410         98221         59024         96510         69038         96620           52719         96532         53095         96047         53807         98621         56747         96532         57574         96018         58411         98221         59025         96510         69039         96620           52720         96532         53096         96047         53808         98621         56751         96173         57575         96018         58414         98221         59028         96510         69040         96620           52721         96532         53104         96047         53812         98623         56759         96529         57583         96018         58416         98220         59030         96510         69044         96620           52720         96500         53105         96047         53868         96100         56800         96024         57584         96018         58418         98220         59033         96510         69104         96620           52831         96067         53135         96333																
52719         96532         53095         96047         53807         98621         56747         96532         57574         96018         58411         98221         59025         96510         69039         96620           52720         96532         53096         96047         53808         98621         56751         96173         57575         96018         58414         98221         59028         96510         69040         96620           52721         96532         53103         96047         53812         98623         56759         96529         57583         96018         58415         98220         59029         96510         69044         96620           52700         96100         53105         96047         53868         96100         56800         96024         57584         96018         58418         98220         59030         96510         69100         69044         96620           52831         96067         53135         96333         54343         96680         56815         96024         57800         96024         58420         98220         59035         96510         69103         96620           52833         96067         53233																
52720         96532         53096         96047         53808         98621         56751         96173         57575         96018         58414         98221         59028         96510         69040         96620           52721         96532         53103         96047         53811         98623         56755         96049         57582         96018         58415         98220         59029         96510         69040         96202           52720         96532         53104         96047         53812         98623         56759         96529         57583         96018         58416         98220         59030         96510         69044         96620           52802         96100         53106         96047         53868         96100         56800         96024         57585         96018         58418         98220         59033         96510         69103         96620           52831         96067         53133         96333         54343         96680         56814         96024         57800         96024         58420         98220         59033         96510         69103         9620           52833         96067         53233         96552         <											l ——					
52721         96532         53103         96047         53811         98623         56755         96049         57582         96018         58415         98220         59029         96510         69043         96620           52722         96532         53104         96047         53812         98623         56759         96529         57583         96018         58416         98220         59030         96510         69044         96620           52802         96100         53106         96047         53868         96100         56800         96024         57584         96018         58418         98220         59033         96510         69100         96620           52831         96067         53135         96333         54343         96680         56804         96024         57800         96024         58420         98220         59033         96510         69103         96620           52832         96067         53143         96532         54347         96680         56815         96024         57801         96024         58430         98220         59033         96510         69103         96620           52834         96067         53233         96552																
52722         96532         53104         96047         53812         98623         56759         96529         57583         96018         58416         98220         59030         96510         69044         96620           52760         96100         53105         96047         53868         96100         56800         96024         57584         96018         58418         98220         59033         96510         69100         96620           52831         96067         53135         96333         54343         96680         56815         96024         57800         96024         58420         98220         59034         96510         69103         96620           52832         96067         53143         96532         54347         96680         56815         96024         57801         96024         58430         98220         59038         96510         69104         96620           52833         96067         53232         96552         54363         98623         56818         96024         57804         96024         58431         98220         59039         96510         69109         96620           52835         96067         53233         96552																
52760         96100         53105         96047         53868         96100         56800         96024         57584         96018         58418         98220         59033         96510         69100         96620           52802         96100         53106         96047         53869         96100         56803         96024         57885         96018         58419         98220         59034         96510         69103         96620           52831         96067         53135         96333         54343         96680         56804         96024         57800         96024         58420         98220         59035         96510         69104         96620           52832         96067         53143         96532         54347         96680         56818         96024         57801         96024         58430         98220         59038         96510         69104         96620           52833         96067         53232         96552         54363         98623         56819         96024         57810         96024         58431         98220         59040         96510         69108         9620           52835         96067         53234         96552         <																
52802         96100         53106         96047         53869         96100         56803         96024         57585         96018         58419         98220         59034         96510         69103         96620           52831         96067         53135         96333         54343         96680         56804         96024         57800         96024         58420         98220         59035         96510         69104         96620           52832         96067         53143         96532         54347         96680         56815         96024         57801         96024         58430         98220         59038         96510         69105         96620           52834         96067         53232         96552         54363         98623         56819         96024         57810         96024         58435         98220         59040         96510         69108         96620           52835         96067         53234         96552         54369         98623         56826         96024         57811         96024         58436         98220         59040         96510         69109         96620           52836         96067         53235         96552																96620
52831         96067         53135         96333         54343         96680         56804         96024         57800         96024         58420         98220         59035         96510         69104         96620           52832         96067         53143         96532         54347         96680         56815         96024         57801         96024         58430         98220         59038         96510         69105         96620           52834         96067         53232         96552         54363         98623         56819         96024         57810         96024         58431         98220         59039         96510         69108         96620           52835         96067         53234         96552         54369         98623         56826         96024         57811         96024         58436         98220         59040         96510         69109         96620           52836         96067         53235         96552         54374         98623         56829         96024         57814         96024         58441         98221         59044         96510         69110         9620           52861         96174         53243         96553         <			53106													
52832         96067         53143         96532         54347         96680         56815         96024         57801         96024         58430         98220         59038         96510         69105         96620           52833         96067         53232         96552         54359         96680         56818         96024         57804         96024         58431         98220         59039         96510         69108         96620           52834         96067         53233         96552         54363         98623         56819         96024         57810         96024         58435         98220         59040         96510         69109         96620           52836         96067         53234         96552         54369         98623         56826         96024         57811         96024         58436         98220         59040         96510         69110         96620           52836         96074         53242         96553         54387         98623         56829         96024         57814         96024         58441         98221         59100         96510         69113         96620           52862         96174         53243         96553																
52833         96067         53232         96552         54359         96680         56818         96024         57804         96024         58431         98220         59039         96510         69108         96620           52834         96067         53233         96552         54363         98623         56819         96024         57810         96024         58435         98220         59040         96510         69109         96620           52836         96067         53234         96552         54369         98623         56826         96024         57814         96024         58436         98220         59040         96510         69109         96620           52861         96067         53235         96552         54374         98623         56829         96024         57814         96024         58441         98221         59044         96510         69110         96620           52861         96174         53242         96553         54387         98623         56840         96024         57900         96236         58442         98221         59100         96510         69500         69114         96620           52863         96174         53244						96680									69105	
52834         96067         53233         96552         54363         98623         56819         96024         57810         96024         58435         98220         59040         96510         69109         96620           52836         96067         53234         96552         54369         98623         56826         96024         57811         96024         58436         98220         59040         96510         69109         96620           52836         96067         53235         96552         54374         98623         56829         96024         57814         96024         58441         98221         59040         96510         69110         96620           52861         96174         53242         96553         54387         98623         56840         96024         57900         96236         58442         98221         59100         96510         69500         96127           52863         96174         53243         96553         54400         96680         56843         96024         57906         96236         58443         98221         59103         96510         69500         96127           52864         96174         53245         96553																
52835         96067         53234         96552         54369         98623         56826         96024         57811         96024         58436         98220         59043         96510         69110         96620           52836         96067         53235         96552         54374         98623         56829         96024         57814         96024         58441         98221         59044         96510         69110         96620           52861         96174         53242         96553         54387         98623         56830         96024         57900         96236         58442         98221         59100         96510         69500         96127           52863         96174         53243         96553         54400         96680         56840         96024         57906         96236         58443         98221         59103         96510         69500         96127           52863         96174         53244         96553         54400         96680         56843         96024         57908         96169         58444         98221         59104         96510         69502         96127           52900         98223         53251         96552						98623			57810						69109	
52836         96067         53235         96552         54374         98623         56829         96024         57814         96024         58441         98221         59044         96510         69113         96620           52861         96174         53242         96553         54387         98623         56830         96024         57900         96236         58442         98221         59100         96510         69114         96620           52863         96174         53244         96553         54400         96680         56840         96024         57906         96236         58443         98221         59103         96510         69500         96127           52863         96174         53244         96553         54400         96680         56843         96024         57908         96169         58444         98221         59103         96510         69502         96127           52864         96174         53245         96553         54403         96680         56844         96024         57908         96169         58445         98221         59104         96510         69502         96503         96127           52900         98223         53251																
52861         96174         53242         96553         54387         98623         56830         96024         57900         96236         58442         98221         59100         96510         69500         96124           52862         96174         53243         96553         54391         96045         56840         96024         57906         96236         58443         98221         59100         96510         69500         96127           52863         96174         53244         96553         54400         96680         56843         96024         57908         96169         58444         98221         59104         96510         69502         96127           52864         96174         53245         96553         54403         96680         56844         96024         57909         96169         58445         98221         59105         96510         69502         96127           52900         98223         53251         96552         54406         96680         56850         96024         57910         96236         58446         98221         59108         96510         69504         96127           52903         96067         53252         96552																
52862       96174       53243       96553       54391       96045       56840       96024       57906       96236       58443       98221       59103       96510       69500       96127         52863       96174       53244       96553       54400       96680       56843       96024       57908       96169       58444       98221       59103       96510       69502       96127         52864       96174       53245       96553       54403       96680       56844       96024       57909       96169       58445       98221       59103       96510       69502       96127         52900       98223       53251       96552       54406       96680       56850       96024       57910       96236       58446       98221       59103       96510       69502       96127         52903       96067       53252       96552       54409       96680       56853       96024       57920       96169       58455       98220       59109       96510       69504       96221         52903       96067       53252       96552       54409       96680       56853       96024       57920       96169       58455       98220 <td></td> <td>69114</td> <td></td>															69114	
52863       96174       53244       96553       54400       96680       56843       96024       57908       96169       58444       98221       59104       96510       69502       96127         52864       96174       53245       96553       54403       96680       56844       96024       57909       96169       58445       98221       59104       96510       96503       96127         52900       98223       53251       96552       54406       96680       56850       96024       57910       96236       58446       98221       59108       96510       69502       96127         52903       96067       53252       96552       54409       96680       56853       96024       57920       96169       58455       98220       59109       96510       69504       96221																
52864     96174     53245     96553     54403     96680     56844     96024     57909     96169     58445     98221     59105     96510     96503     96127       52903     96067     53252     96552     54409     96680     56850     96024     57910     9626     58455     98221     59105     96510     69504     96127       52903     96067     53252     96552     54409     96680     56853     96024     57920     96169     58455     98220     59109     96510     69540     96221       52903     96510     96540     96221																
52900     98223     53251     96552     54406     96680     56850     96024     57910     96236     58446     98221     59108     96510     69504     96127       52903     96067     53252     96552     54409     96680     56853     96024     57920     96169     58455     98220     59109     96510     69504     96221																
52903     96067     53252     96552     54409     96680     56853     96024     57920     96169     58455     98220     59109     96510     69540     96221																

# **ABRASIVEDGE**

**Dynabrade, Inc.** is proud to present our **Abrasiv** *Edge* offering, an exciting and comprehensive range of top-quality **abrasive products**. Long established as the **global leader** in abrasive power tool technology, **Dynabrade** is also your source for the finest in **Abrasive Belts**, **Discs**, **Sheets** and more – all backed by the **Dynabrade** hallmark of outstanding **technical support** and unmatched **customer service!** 

<b>Product Category</b>	Page
Bands, Abrasive	. 285
Belts, Abrasive	. 270
Blades & Files	. 292
Bonded Products	. 281
Discs, Abrasive	. 275
Discs, Center-Hole	. 280
Discs, Locking-Type	. 279
Dynafine® Abrasives	. 278
Dynascaler Flaps & Hubs	. 293
Grit Grading Systems	. 294

<b>Product Category</b>	Page
Polishing Products	288
Rolls & Strips, Abrasive	286
Rolls, Microfinishing	287
Scribe Points & Chisels	293
Sheets, DynaCut	277
Stars, Abrasive	284
Wheels, Abrasive	282
Wheels, Convolute	283
Wheels, Cut-Off	293
Wire Products	289

## **ABRASIVEDGE** Regional Offerings

Dynabrade's selection of abrasive products varies, based on **region** and/or **market needs**. For details on our abrasive offering in **European countries** or in **India**, please contact your local office, as shown:

### **In European Countries**



#### DYNABRADE EUROPE S.à r.I.

Zone Artisanale Op Tomm 6 L-5485 Wormeldange—Haut, Luxembourg Telephone: +352 768 494 1 • Fax: +352 768 495

Email: sales@dynabrade.lu

### **In India**



### DYNABRADE INDIA ABRASIVE POWER TOOLS Pvt Ltd.

EL-54, TTC Industrial Area, M.I.D.C. Mahape, Electronic Zone, Navi Mumbai - 400705 Maharashtra, India • Telephone: +91 22 2763 2226 Fax: +91 22 2763 2228

Email: customerservice.india@dynabrade.com

### **Narrow Abrasive Belts**

#### DynaCut Zirconia Alumina (Z/A) Coated Abrasive Belts:

Versatile, high-performance mineral that is sharp, hard and tough. For metalworking finishing on stainless steel, nickel alloy, forged steel and aluminum.

#### **DynaCut Aluminum Oxide (A/O) Coated Abrasive Belts:**

The most common mineral for general purpose applications, primarily on softer metals. For light and heavier grinding, plus blending on aluminum, carbon steel, brass and bronze.

#### DynaCut Ceramic (CER) & Premium Ceramic (PCER) Coated Abrasive Belts:

Self-sharpening design lasts 50% to 200% longer than other belts. For light/heavier grinding, coatings removal on stainless steel, carbon steel, titanium, nickel alloy, chrome and inconel.

#### **DynaBrite® & DynaBrite® Premium Surface Conditioning (NWN) Belts:**

Tough reinforced non-woven nylon impregnated with abrasive grain and resin. Ideal for surface conditioning, decorative finishing, light/heavy cleaning, blending and polishing.





			COATED ABRASIVES						CONDI						
W x L (Inches)	Belt Type	Belt Brand	36 Grit	40 Grit	50 Grit	60 Grit	80 Grit	120 Grit	180 Grit	220 Grit	320 Grit	Coarse	Medium	Very Fine	Package Quantity
1/8 x 12	Z/A	DynaCut	•	•	•	•	79004	79005	•	•	•	n/a	n/a	n/a	50
1/8 x 12	A/0	DynaCut	•	•	•	•	92206	92207	92208	92209	92210	n/a	n/a	n/a	50
1/8 x 12	PCER	DynaCut Premium	•	•	•	•	79103	79183	•	•	•	n/a	n/a	n/a	50
1/8 x 18	Z/A	DynaCut	•	•	•	•	79024	79025	•	•	•	n/a	n/a	n/a	50
1/8 x 18	A/0	DynaCut	•	•	•	90211	92228	92229	92232	92233	92234	n/a	n/a	n/a	50
1/8 x 18	PCER	DynaCut Premium	•	•	•	•	79118	79186	•	•	•	n/a	n/a	n/a	50
1/8 x 18	CER	DynaCut Ceramic	•	•	•	82553	82558	82563	•	•	•	n/a	n/a	n/a	50
1/8 x 24	Z/A	DynaCut	•	•	•	79049	79054	79055	•	•	•	n/a	n/a	n/a	50
1/8 x 24	A/0	DynaCut	•	•	•	90405	90407	90409	90410	90411	90412	n/a	n/a	n/a	50
1/8 x 24	PCER	DynaCut Premium	•	•	•	79139	79143	79191	•	•	•	n/a	n/a	n/a	50
1/8 x 24	CER	DynaCut Ceramic	•	•	82531	82572	82575	82578	•	•	•	n/a	n/a	n/a	50
1/4 x 12	Z/A	DynaCut	•	79006	•	79007	79008	79009	•	•	•	n/a	n/a	n/a	50
1/4 x 12	A/0	DynaCut	•	•	•	91425	91426	91427	92118	92119	92120	n/a	n/a	n/a	50
1/4 x 12	PCER	DynaCut Premium	•	79104	•	79105	79106	79184	•	•	•	n/a	n/a	n/a	50
1/4 x 12	CER	DynaCut Ceramic	82520	82521	•	82522	82523	82524	•	•	•	n/a	n/a	n/a	50
1/4 x 18	Z/A	DynaCut	79070	79026	•	79027	79028	79029	•	•	•	n/a	n/a	n/a	50
1/4 x 18	A/0	DynaCut	•	91142	•	91114	91115	91116	90224	90225	90226	n/a	n/a	n/a	50
1/4 x 18	PCER	DynaCut Premium	•	79119	•	79120	79121	79187	•	•	•	n/a	n/a	n/a	50
1/4 x 18	CER	DynaCut Ceramic	82545	82549	•	82554	82559	82564	•	•	•	n/a	n/a	n/a	50
1/4 x 18	NWN	DynaBrite®										78015	78016	78017	10
1/4 x 18	NWN	DynaBrite® Premium										90231	90229	90228	10
1/4 x 24	Z/A	DynaCut	79046	79056	•	79057	79058	79059	•	•	•	n/a	n/a	n/a	50
1/4 x 24	A/0	DynaCut	•	91151	•	91434	91435	91436	90423	90424	90425	n/a	n/a	n/a	50
1/4 x 24	PCER	DynaCut Premium	•	79144	•	79145	79146	79192	•	•	•	n/a	n/a	n/a	50
1/4 x 24	CER	DynaCut Ceramic	82568	82570	82532	82573	82576	82579	•	•	•	n/a	n/a	n/a	50
1/4 x 24	NWN	DynaBrite®									<b>—</b>	78045	78046	78047	10
1/4 x 24	NWN	DynaBrite® Premium									<b>—</b>	90460	90433	90403	10
1/4 x 30	Z/A	DynaCut	•	92175	•	92176	92177	92178	•	•	•	n/a	n/a	n/a	50
1/4 x 30	A/0	DynaCut	•	•	•	•	•	•	90471	90472	90473	n/a	n/a	n/a	50
1/4 x 30	PCER	DynaCut Premium	•	•	•	•	•	•	•	•	•	n/a	n/a	n/a	50
1/4 x 34	A/0	DynaCut	•	•	•	90475	90477	90479	•	•	•	n/a	n/a	n/a	50
1/4 x 72	Z/A	DynaCut	•	94807	•	94771	94777	94789	•	•	•	n/a	n/a	n/a	50
1/4 x 72	A/0	DynaCut	•	•	•	•	•	•	94795	94801	•	n/a	n/a	n/a	50
1/4 x 72	NWN	DynaBrite®									<b>-&gt;</b>	•	•	78084	10
1/4 x 72	NWN	DynaBrite® Premium									->	79558	79562	79566	10

<sup>•</sup> Call for availability and pricing. n/a = Not Available. Ask about Super Fine Belts, also available!

### Narrow Abrasive Belts (cont'd.)

Z/A = DynaCut Zirconia Alumina A/O = DynaCut Aluminum Oxide

PCER = DynaCut Premium Ceramic

**CER = DynaCut Ceramic** 

NWN = DynaBrite® & DynaBrite® Premium Surface Conditioning





						COATE	D ABRA	SIVES					SURFACE		
						UUAIL	אווטא ע.	ISIVES				CONDI	TIONING (	(NWN)	
W x L (Inches)	Belt Type	Belt Brand	36 Grit	40 Grit	50 Grit	60 Grit	80 Grit	120 Grit	180 Grit	220 Grit	320 Grit	Coarse	Medium	Very Fine	Package Quantity
3/8 x 13	A/0	DynaCut	•	•	•	91162	91163	91164	•	•	•	n/a	n/a	n/a	50
3/8 x 13	Z/A	DynaCut	•	•	•	79074	79075	79076	•	•	•	n/a	n/a	n/a	50
1/2 x 12	Z/A	DynaCut	•	79010	•	79011	79012	79013	•	•	•	n/a	n/a	n/a	50
1/2 x 12	A/0	DynaCut	•	•	•	91428	91429	91430	92114	92115	92116	n/a	n/a	n/a	50
1/2 x 12	PCER	DynaCut Premium	•	79107	•	79108	79109	79185	•	•	•	n/a	n/a	n/a	50
1/2 x 12	CER	DynaCut Ceramic	82525	82526	•	82527	82528	82529	•	•	•	n/a	n/a	n/a	50
1/2 x 12	NWN	DynaBrite®									<b>—</b>	78006	78007	78008	10
1/2 x 12	NWN	DynaBrite® Premium									-	90314	90313	90312	10
1/2 x 13	A/0	DynaCut	•	•	•	91165	91166	91167	•	•	•	n/a	n/a	n/a	50
1/2 x 13	Z/A	DynaCut	•	•	•	79077	79078	79079	•	•	•	n/a	n/a	n/a	50
1/2 x 18	Z/A	DynaCut	79015	79030	•	79031	79032	79033	•	•	•	n/a	n/a	n/a	50
1/2 x 18	A/0	DynaCut	•	91143	•	91117	91118	91119	90244	90245	90246	n/a	n/a	n/a	50
1/2 x 18	PCER	DynaCut Premium	•	79122	•	79123	79124	79188	•	•	•	n/a	n/a	n/a	50
1/2 x 18	CER	DynaCut Ceramic	82546	82550	•	82555	82560	82565	•	•	•	n/a	n/a	n/a	50
1/2 x 18	NWN	DynaBrite®									<b>—</b>	78019	78020	78021	10
1/2 x 18	NWN	DynaBrite® Premium									<b>—</b>	90297	90292	90248	10
1/2 x 24	Z/A	DynaCut	79047	79060	•	79061	79062	79063	•	•	•	n/a	n/a	n/a	50
1/2 x 24	A/0	DynaCut	91149	91152	•	91437	91438	91439	90449	90451	90453	n/a	n/a	n/a	50
1/2 x 24	PCER	DynaCut Premium	•	79147	•	79148	79149	79193	•	•	•	n/a	n/a	n/a	50
1/2 x 24	CER	DynaCut Ceramic	82569	82571	82533	82574	82577	82580	•	•	•	n/a	n/a	n/a	50
1/2 x 24	NWN	DynaBrite®									-	78049	78050	78051	10
1/2 x 24	NWN	DynaBrite® Premium									-	90461	90434	90400	10
1/2 x 30	Z/A	DynaCut	•	92180	•	92181	92182	92183	•	•	•	n/a	n/a	n/a	50
1/2 x 30	A/0	DynaCut	•	•	•	90671	90672	90673	90493	90494	90496	n/a	n/a	n/a	50
1/2 x 30	PCER	DynaCut Premium	•	79166	•	79167	79168	•	•	•	•	n/a	n/a	n/a	50
1/2 x 30	NWN	DynaBrite®									<b>—</b> >	78063	78064	78065	10
1/2 x 30	NWN	DynaBrite® Premium									->	90442	90436	90406	10
1/2 x 34	A/0	DynaCut	•	•	•	90495	90497	90499	•	•	•	n/a	n/a	n/a	50
1/2 x 44	A/0	DynaCut	•	•	•	90545	90547	90549	•	•	•	n/a	n/a	n/a	50
1/2 x 72	Z/A	DynaCut	•	94808	•	94772	94778	94790	•	•	•	n/a	n/a	n/a	50
1/2 x 72	A/0	DynaCut	•	•	•	•	•	•	94796	94802	•	n/a	n/a	n/a	50
1/2 x 72	NWN	DynaBrite®									->	78086	78087	78088	10
3/4 x 18	Z/A	DynaCut	79017	79034	•	79035	79036	79037	•	•	•	n/a	n/a	n/a	50
3/4 x 18	A/0	DynaCut	•	91144	•	91123	91124	91125	90254	90255	90256	n/a	n/a	n/a	50
3/4 x 18	PCER	DynaCut Premium	•	79125	•	79126	79127	79189	•	•	•	n/a	n/a	n/a	50
3/4 x 18	CER	DynaCut Ceramic	82547	82551	•	82556	82561	82566	•	•	•	n/a	n/a	n/a	50
3/4 x 18	NWN	DynaBrite®									<b>—</b>	78024	78025	78026	10
3/4 x 18	NWN	DynaBrite® Premium									<b>—</b>	90299	90294	90258	10
3/4 x 20-1/2	Z/A	DynaCut	•	90640	•	90641	90642	90643	•	•	•	n/a	n/a	n/a	50
3/4 x 20-1/2	A/0	DynaCut	•	•	•	•	•	•	90334	90335	90336	n/a	n/a	n/a	50
3/4 x 20-1/2	PCER	DynaCut Premium	•	79133	•	79134	79135	•	•	•	•	n/a	n/a	n/a	50
3/4 x 20-1/2	NWN	DynaBrite®									<b>—</b>	78124	78119	78118	50
3/4 x 34	A/0	DynaCut	•	•	•	90367	90368	90370	•	•	•	n/a	n/a	n/a	50
3/4 x 34	NWN	DynaBrite®									<b>—</b>	78117	78116	78115	50
		,													

<sup>•</sup> Call for availability and pricing. n/a = Not Available. Ask about Super Fine Belts, also available!

### Narrow Abrasive Belts (Cont'd.)

Z/A = DynaCut Zirconia Alumina A/O = DynaCut Aluminum Oxide

PCER = DynaCut Premium Ceramic

**CER = DynaCut Ceramic** 

NWN = DynaBrite® & DynaBrite® Premium Surface Conditioning





			COATED ABRASIVES								CONDI			
W x L (Inches)	Belt Type	Belt Brand	36 Grit	40 Grit	60 Grit	80 Grit	120 Grit	180 Grit	220 Grit	320 Grit	Coarse	Medium	Very Fine	Package Quantity
1 x 11	NWN	DynaBrite®								<b>—</b>	79554	79547	79543	10
1 x 15-1/2	Z/A	DynaCut	•	90194	90195	90196	90197	•	•	•	n/a	n/a	n/a	50
1 x 15-1/2	NWN	DynaBrite®								<b>—</b>	78078	78079	78094	10
1 x 18	Z/A	DynaCut	79019	79038	79039	79040	79041	•	•	•	n/a	n/a	n/a	50
1 x 18	A/0	DynaCut	•	91150	91126	91127	91128	90288	90289	90290	n/a	n/a	n/a	50
1 x 18	PCER	DynaCut Premium	•	79128	79129	79175	79190	•	•	•	n/a	n/a	n/a	50
1 x 18	CER	DynaCut Ceramic	82548	82552	82557	82562	82567	•	•	•	n/a	n/a	n/a	50
1 x 18	NWN	DynaBrite®								<b>—</b> >	78029	78030	78031	10
1 x 18	NWN	DynaBrite® Premium								<b>—</b>	90300	90295	90259	10
1 x 24	Z/A	DynaCut	•	79064	79065	79066	79067	•	•	•	n/a	n/a	n/a	50
1 x 24	A/0	DynaCut	•	91153	•	•	•	90486	90487	90488	n/a	n/a	n/a	50
1 x 24	PCER	DynaCut Premium	•	79150	79151	79152	79194	•	•	•	n/a	n/a	n/a	50
1 x 24	NWN	DynaBrite®								<b>—</b>	78054	78055	78056	10
1 x 24	NWN	DynaBrite® Premium								<b>&gt;</b>	90462	90416	90402	10
1 x 30	Z/A	DynaCut	•	92185	92186	92187	92188	•	•	•	n/a	n/a	n/a	50
1 x 30	A/0	DynaCut	•	•	90674	90675	90676	90512	90513	90514	n/a	n/a	n/a	50
1 x 30	PCER	DynaCut Premium	•	79169	79170	79171	•	•	•	•	n/a	n/a	n/a	50
1 x 30	NWN	DynaBrite®								<b>—</b>	78066	78067	78068	10
1 x 30	NWN	DynaBrite® Premium								<b>—</b>	90444	90437	90401	10
1 x 72	Z/A	DynaCut	•	94809	94773	94779	94791	•	•	•	n/a	n/a	n/a	10
1 x 72	A/0	DynaCut	•	•	•	•	•	94797	94803	•	n/a	n/a	n/a	10
1 x 72	NWN	DynaBrite®								<b>—</b> >	78090	78091	78092	1
1-1/2 x 15-1/2	Z/A	DynaCut	•	90190	90191	90192	90193	•	•	•	n/a	n/a	n/a	50
1-1/2 x 15-1/2	NWN	DynaBrite®								<b>—</b>	78095	78096	78097	10
1-1/2 x 24	A/0	DynaCut	•	•	91632	91633	91634	91635	91628	91629	n/a	n/a	n/a	10
2 x 15-1/2	Z/A	DynaCut	•	90198	90199	90200	90201	•	•	•	n/a	n/a	n/a	50
2 x 15-1/2	NWN	DynaBrite®								<b>—</b>	79322	79323	79324	10
2 x 30	Z/A	DynaCut	•	92190	92191	92192	92193	•	•	•	n/a	n/a	n/a	10
2 x 30	A/0	DynaCut	•	•	90677	90678	90679	90390	90391	90392	n/a	n/a	n/a	10
2 x 30	PCER	DynaCut Premium	•	79172	79173	79174	79159	•	•	•	n/a	n/a	n/a	10
2 x 30	NWN	DynaBrite®								<b>—</b>	78069	78070	78071	1
2 x 30	NWN	DynaBrite® Premium								<b>—</b>	90448	90438	90414	1
2 x 34	Z/A	DynaCut	90360	90362	90363	90364	90372	•	•	•	n/a	n/a	n/a	10
2 x 34	A/0	DynaCut	•	90376	90377	90378	90380	90381	90375	90388	n/a	n/a	n/a	10
2 x 34	NWN	DynaBrite®								<b>&gt;</b>	78075	78076	78077	1
2 x 36	A/0	DynaCut	•	•	91637	91638	91639	91640	91641	91642	n/a	n/a	n/a	10
2 x 42	A/0	DynaCut	•	81002	81004	81005	81007	81009	81010	81012	n/a	n/a	n/a	10
2 x 45	A/0	DynaCut	•	90348	90349	90350	90352	•	•	•	n/a	n/a	n/a	10
2 x 48	A/0	DynaCut	•	•	91643	91644	91645	91646	91647	91648	n/a	n/a	n/a	10
2 x 48	Z/A	DynaCut	•	•	91652	91655	91656	•	•	•	n/a	n/a	n/a	10
2 x 48	NWN	DynaBrite®	-		01002	01000	01000	_	_		81237	81238	81239	1
2 x 60	A/O	DynaCut	•	81030	81032	81033	81035	81037	81038	81040	n/a	n/a	n/a	10
2 x 60	NWN	DynaBrite®		01000	01002	01000	01000	01001	01000	01040	81242	81243	81244	1
2 X 0U	INVVIV	Dynabille									01242	01243	01244	

ullet Call for availability and pricing. n/a = Not Available. Ask about Super Fine Belts, also available!

### Narrow Abrasive Belts (Cont'd.)

Z/A = DynaCut Zirconia Alumina A/O = DynaCut Aluminum Oxide

**PCER = DynaCut Premium Ceramic** 

**CER = DynaCut Ceramic** 

**NWN = DynaBrite® & DynaBrite® Premium Surface Conditioning** 





			COATED ABRASIVES								SURFACE CONDITIONING (NWN)			
W x L (Inches)	Belt Type	Belt Brand	36 Grit	40 Grit	60 Grit	80 Grit	120 Grit	180 Grit	220 Grit	320 Grit	Coarse	Medium	Very Fine	Package Quantity
2 x 72	Z/A	DynaCut	•	94811	94775	94781	94793	•	•	•	n/a	n/a	n/a	10
2 x 72	A/0	DynaCut	•	•	•	•	•	94799	94805	•	n/a	n/a	n/a	10
2 x 72	NWN	DynaBrite®								<b>—</b>	78080	78081	78082	1
2 x 132	A/0	DynaCut	•	81044	81046	81047	81049	81051	81052	81054	n/a	n/a	n/a	10
2-1/4 x 9-3/4	Z/A	DynaCut	•	92259	92260	92261	92262	•	•	•	n/a	n/a	n/a	10
2-1/4 x 9-3/4	NWN	DynaBrite®								<b>—</b>	•	90095	90094	1
2-3/4 x 15-1/2	Z/A	DynaCut	•	90009	90017	90018	90020	•	•	•	n/a	n/a	n/a	10
2-3/4 x 15-1/2	A/0	DynaCut	•	•	90076	90077	90078	90026	90011	90012	n/a	n/a	n/a	10
2-3/4 x 15-1/2	NWN	DynaBrite®								<b>—</b>	90023	90022	90021	1
2-3/4 x 15-1/2	NWN	DynaBrite® Premium								<b></b>	89233	89232	89231	1
3 x 7-3/8	Z/A	DynaCut	•	90630	90631	90632	90633	•	•	•	n/a	n/a	n/a	10
3 x 7-3/8	A/0	DynaCut	•	•	•	•	•	90634	90635	90636	n/a	n/a	n/a	10
3 x 7-3/8	NWN	DynaBrite®								<b>—</b>	•	90092	90091	1
3 x 10-11/16	Z/A	DynaCut	•	92100	92101	92102	92103	•	•	•	n/a	n/a	n/a	10
3 x 10-11/16	A/0	DynaCut	•	•	90613	90614	90615	90268	90269	90270	n/a	n/a	n/a	10
3 x 10-11/16	NWN	DynaBrite®								<b>—</b>	90239	90238	90237	1
3 x 10-11/16	NWN	DynaBrite® Premium								<b>—</b>	89213	89212	89211	1
3 x 21	A/0	DynaCut	•	91184	91185	91186	91187	•	•	•	n/a	n/a	n/a	10
3 x 24	Z/A	DynaCut	79043	79050	79051	79052	79053	•	•	•	n/a	n/a	n/a	10
3 x 24	NWN	DynaBrite®								->	78040	78041	78042	1
3 x 24	NWN	DynaBrite® Premium								<b>—</b>	90459	90458	90404	1
3 x 132	A/0	DynaCut	•	81058	81060	81061	81063	81065	81066	81068	n/a	n/a	n/a	10
3-1/2 x 15-1/2	Z/A	DynaCut	90266	90267	90272	90273	90275	•	•	•	n/a	n/a	n/a	10
3-1/2 x 15-1/2	A/0	DynaCut	90346	90347	90353	90354	90355	90277	90338	90339	n/a	n/a	n/a	10
3-1/2 x 15-1/2	PCER	DynaCut Premium	79195	•	79196	79197	79199	•	•	•	n/a	n/a	n/a	10
3-1/2 x 15-1/2	NWN	DynaBrite®								<b>—</b>	90283	90282	90281	1
3-1/2 x 15-1/2	NWN	DynaBrite® Premium								<b>—</b>	89243	89242	89241	1
4 x 36	A/0	DynaCut	81071	81072	81074	81075	81077	81079	81080	81082	n/a	n/a	n/a	5
4 x 104	A/0	DynaCut	81085	81086	81088	81089	81091	81093	81094	81096	n/a	n/a	n/a	5
4 x 106	A/0	DynaCut	81099	81100	81102	81103	81105	81107	81108	81110	n/a	n/a	n/a	5
4 x 132	A/0	DynaCut	81113	81114	81116	81117	81119	81121	81122	81124	n/a	n/a	n/a	5
4 x 168	A/0	DynaCut	81127	81128	81130	81131	81133	81135	81136	81138	n/a	n/a	n/a	5
6 x 48					04444	81145	81147	81149	81150	81152	n/a	n/a	n/a	5
	A/0	DynaCut	•	81142	81144	01140	01171	01140	000	00=	11/4	11/4	II/U	0
7 x 10-11/16		DynaCut DynaCut	•	81142	81144	01143	90600	90601	•	90602	n/a	n/a	n/a	10
7 x 10-11/16 7 x 10-11/16	A/0	-												
	A/0 A/0	DynaCut								90602	n/a	n/a	n/a	10

<sup>•</sup> Call for availability and pricing. n/a = Not Available. Ask about Super Fine Belts, also available!

# For Tools, Accessories & Abrasives, Visit Dynabrade.com!

### DynaCut Scalloped-Edge Narrow Abrasive Belts

#### **DynaCut Ceramic (CER) Coated Abrasive Belts**

Self-sharpening design lasts 50% to 200% longer than other belts. Belts with Scalloped-Edge design provide easier access and faster stock removal, with less undercutting. They are ideal for grinding and finishing right angle welds in confined areas such as fittings, mainways, frames and bracings. Also utilized for leveling, blending and finishing right angle welds on stainless steel and other materials.



			CERAI	MIC COATED ABRA	ASIVES	
W x L (Inches)	Belt Type	Belt Brand	60 Grit	80 Grit	120 Grit	Package Quantity
1/2 x 12	CER	DynaCut	92152	92153	92154	25
1/2 x 18	CER	DynaCut	92149	92150	92151	25
1/2 x 24	CER	DynaCut	91384	91385	91386	25

### **DynaCut MicroMesh Abrasive Belts**

#### Dynabrade Silicon Carbide (S/C) Coated Abrasive Belts

Silicon Carbide creates a thinner scratch pattern than Aluminum Oxide, due to its sharper grain. Silcon Carbide cuts faster, but does not last as long as Aluminum Oxide.



				SILICON CAF	RBIDE COATED	ABRASIVES		
W x L (Inches)	Belt Type			100 MX	240 MX	400 MX	600 MX	Package Quantity
1 x 18	S/C	DynaCut	78186	78187	78188	78189	•	10
2 x 72	S/C	DynaCut	78238	78239	78240	78241	78242	10
3-1/2 x 15-1/2	S/C	DynaCut	78226	78227	78228	78229	78230	10

<sup>·</sup> Call for availability and pricing.



### **Random Orbital Sander Abrasive Discs**

#### **DynaCut Aluminum Oxide Paper-Backed Coated Abrasive Discs**

The most common mineral for general purpose applications. Ideal for sanding on bare wood, metal, plastic and fiberglass. Also used to prepare primed and painted surfaces for finishing.



			ALUMINUM OXIDE COATED ABRASIVES										
Diameter (Inches)	Attachment Type	Vacuum Type (No. of Holes)	36 Grit	40 Grit	60 Grit	80 Grit	120 Grit	150 Grit	180 Grit	220 Grit	320 Grit	Package Quantity	
3	PSA	Vacuum (6)	•	•	•	93682	93683	93684	93685	93633	93634	50	
3	Hook	Vacuum (6)	•	•	•	93665	93666	93667	93668	93636	93637	50	
3	Hook	Non-Vacuum	•	•	92074	92075	92076	92077	92078	92079	92080	50	
3	Hook	Vacuum (3)	•	•	92081	92056	92057	92082	92058	92059	92060	50	
3-1/2	PSA	Non-Vacuum	•	•	•	79900	79901	79905	79902	79903	79904	Box/100 Pcs.	
3-1/2	PSA	Non-Vacuum	•	•	•	79230	79231	79235	79232	79233	79234	Roll/100 Pcs.	
3-1/2	Hook	Non-Vacuum	•	•	•	79935	79936	79906	79937	79938	79939	Box/100 Pcs.	
5	PSA	Non-Vacuum	•	•	79967	79910	79911	79914	79912	79913	79907	Box/100 Pcs.	
5	PSA	Non-Vacuum	•	•	•	79240	79241	79246	79242	79243	79981	Roll/100 Pcs.	
5	PSA	Vacuum (5)	•	•	79968	79915	79916	79919	79917	79918	79908	Box/100 Pcs.	
5	PSA	Vacuum (5)	•	•	•	79245	79247	79248	79249	79250	79982	Roll/100 Pcs.	
5	Hook	Non-Vacuum	•	•	79969	79941	79942	79945	79943	79944	79909	Box/100 Pcs.	
5	Hook	Vacuum (5)	•	•	79976	79946	79947	79950	79948	79949	79930	Box/100 Pcs.	
5	Hook	Multi-Hole Vac	•	•	•	79961	79962	79963	79964	79965	79966	Box/100 Pcs.	
6	PSA	Non-Vacuum	•	•	79977	79920	79921	79924	79922	79923	79931	Box/100 Pcs.	
6	PSA	Non-Vacuum	•	•	•	79252	79254	79255	79256	79257	79983	Roll/100 Pcs.	
6	PSA	Vacuum (6)	•	•	79978	79925	79926	79929	79927	79928	79932	Box/100 Pcs.	
6	PSA	Vacuum (6)	•	•	•	79259	79261	79262	79263	79264	79984	Roll/100 Pcs.	
6	Hook	Non-Vacuum	•	•	79979	79951	79952	79955	79953	79954	79933	Box/100 Pcs.	
6	Hook	Vacuum (6)	•	•	79980	79956	79957	79960	79958	79959	79934	Box/100 Pcs.	
6	Hook	Multi-Hole Vac	•	•	•	79970	79971	79972	79973	79974	79975	Box/100 Pcs.	
8	PSA	Non-Vacuum	•	91235	91236	91237	91239	91240	91241	91242	91243	25	
8	PSA	Vacuum (8)	•	91247	91238	91249	91251	91244	91245	91246	91248	25	
8	Hook	Non-Vacuum	•	91444	91445	91446	91448	91250	91252	91253	91254	25	
8	Hook	Vacuum (8)	•	91456	91457	91458	91460	91255	91256	91257	91258	25	
11-1/4	Hook	Non-Vacuum	91315	•	91316	91300	91301	91307	91302	91308	91311	10	
11-1/4	Hook	Vacuum (0-Style)	91317	•	91318	91303	91304	91313	91305	91306	91314	10	
11-1/4	Hook	Vacuum (5)	•	•	•	91310	91309	•	•	•	•	10	

#### **DvnaCut Aluminum Oxide Film-Backed Abrasive Discs**

•														
Diameter (Inches)	Attachment Type	Vacuum Type	36 Grit	40 Grit	60 Grit	80 Grit	100 Grit	120 Grit	150 Grit	180 Grit	240 Grit	320 Grit	400 Grit	Package Quantity
5	PSA	Non-Vacuum	•	•	82454	82455	82456	82457	82458	82459	82460	82461	82462	Box/100 Pcs.
5	PSA	Vacuum (5)	•	•	82465	82466	82467	82468	82469	82470	82471	82472	82473	Box/100 Pcs.
5	Hook	Non-Vacuum	•	•	82427	82428	82429	82430	82431	82432	82434	82435	82436	Box/100 Pcs.
5	Hook	Vacuum (Multi-Hole)	•	•	79359	79360	79361	79362	79363	79364	79366	79367	79368	Box/100 Pcs.
6	PSA	Non-Vacuum	•	•	82476	82477	82478	82479	82480	82481	82482	82483	82484	Box/100 Pcs.
6	PSA	Vacuum (6)	•	•	82487	82488	82489	82490	82491	82492	82493	82494	82495	Box/100 Pcs.
6	Hook	Non-Vacuum	•	•	82442	82443	82444	82445	82446	82447	82449	82450	82451	Box/100 Pcs.
6	Hook	Vacuum (Multi-Hole)	•	•	79374	79375	79376	79377	79378	79379	79381	79382	79383	Box/100 Pcs.

<sup>•</sup> Call for availability and pricing.

### Random Orbital Sander Abrasive Discs (Cont'd.)

#### **Dynabrade Aluminum Oxide Microfinishing Discs**

Diameter (Inches)	Attachment Type	Vacuum Type (No. of Holes)	100 Micron	80 Micron	60 Micron	30 Micron	15 Micron	Package Quantity
11-1/4	Hook	Non-Vacuum	91320	91321	91322	91323	91324	10
11-1/4	Hook	Vacuum (0-Style)	91325	91326	91327	91328	91329	10

#### **Dynabrade Aluminum Oxide Clear Coat Repair Discs**

Aluminum Oxide paper-backed discs ideal for spot repair and dust nib repair.

Diameter (Inches)	Attachment Type	Vacuum Type	5 Micron Grade	Package Quantity
1-1/4	PSA	Non-Vacuum	93193	500/Roll

#### **DynaCut Silicon Carbide Coated Abrasive Discs**

Silicon Carbide creates a thinner scratch pattern than Aluminum Oxide, due to its sharper grain. Silcon Carbide cuts faster, but does not last as long as Aluminum Oxide.

			SILICON CARBIDE COATED ABRASIVES									
Diameter (Inches)	Attachment Type	Vacuum Type	36 Grit								Package Quantity	
3/4	PSA	Non-Vacuum	•	•	•	78160	78161	•	78162	78163	•	Sheet/75 Pcs
1-1/4	PSA	Non-Vacuum	•	•	•	78165	78166	•	78167	78168	•	Sheet/25 Pcs

#### DynaCut Scalloped-Edge Aluminum Oxide Coated Abrasive Discs

Scalloped-Edge Discs (when paired with Dynabrade Radius Edge Pads) conform to the shape of coves and corners. Ideal for use on backsplash corners, countertop coves, bowls, sinks, and rounded fiberglass corners.

				ALUMINUM OXIDE COATED ABRASIVES									
Diameter (Inches)	Attachment Type	Vacuum Type (No. of Holes)	80 Grit	100 Grit	120 Grit	100 Micron	80 Micron	60 Micron	30 Micron	15 Micron	9 Micron	Package Quantity	
3-1/2	Hook	Non-Vacuum	92580	•	92581	92582	•	92583	92584	•	•	50	
5	Hook	Non-Vacuum	92590	92597	92591	92592	92587	92593	92594	92588	92589	50	
5	Hook	Vacuum (5)	92600	•	92601	92602	•	92603	92604	•	•	50	

### DynaBrite® Scalloped-Edge Non-Woven Nylon Surface Conditioning Discs

Diameter (Inches)	Attachment Type	Vacuum Type (No. of Holes)	Medium Maroon	Fine Gray	Package Quantity
3-1/2	Hook	Non-Vacuum	92585	92586	10
5	Hook	Non-Vacuum	92595	92596	10
5	Hook	Vacuum (5)	92605	92606	10

SURFACE CONDITIONING (NWN)

#### **DynaBrite® Non-Woven Nylon Surface Conditioning Discs**

Ideal for surface conditioning, decorative finishing, light/heavy cleaning, blending and polishing.

			SURFACE CONDITIONING (NWN)								
Diameter (Inches)	Attachment Type	Vacuum Type	Coarse (Brown)	Medium (Maroon)	Very Fine (Blue)	Package Quantity					
5	Hook	Non-Vacuum	78414	78415	78416	10					
6	Hook	Non-Vacuum	78417	78418	78419	10					
7	Hook	Non-Vacuum	78420	78421	78422	10					

<sup>·</sup> Call for availability and pricing.

### **DynaCut Sheets**

For light deburring and scouring, rust removal, blending machine tool marks, fine sanding and polishing.

A/O = DynaCut Aluminum Oxide

S/C = Silicon Carbide





Dynabug® II

				COATED ABRASIVES									
Dimensions (W x L)	Sheet Type	Attachment Type	Vacuum Type (No. of Holes)	60 Grit	80 Grit	100 Grit	120 Grit	150 Grit	180 Grit	220 Grit	320 Grit	400 Grit	Package Quantity
75 mm x 110 mm	A/0	PSA	Non-Vacuum	93751	93752	93753	93754	93760	93761	93762	93763	93709	50
75 mm x 110 mm	A/0	PSA	Vacuum (4)	93755	93756	93757	93758	93765	93766	93767	93768	93759	50
75 mm x 110 mm	A/0	Hook-Face	Non-Vacuum	93781	93783	93782	93784	93785	93786	93787	93788	93789	50
75 mm x 110 mm	A/0	Hook-Face	Vacuum (4)	93790	93800	93802	93779	93890	93891	93892	93893	93805	50
81 mm x 133 mm	A/0	PSA	Non-Vacuum	93806	93807	93808	93809	93770	93771	93772	93773	93818	50
81 mm x 133 mm	A/0	PSA	Vacuum (8)	93819	93828	93829	93834	93775	93776	93777	93778	93839	50
81 mm x 133 mm	A/0	Hook-Face	Non-Vacuum	93844	93845	93846	93847	93791	93792	93793	93794	93848	50
81 mm x 133 mm	A/0	Hook-Face	Vacuum (8)	93849	93858	93859	93864	93895	93896	93897	93898	93865	50
81 mm x 133 mm	A/0	Hook-Face	Vacuum (4+4)	93866	93867	93868	93869	93934	93935	93936	93937	93874	50
2-3/4" x 8"	A/0	PSA	Non-Vacuum	•	93700	•	93702	93703	93704	93705	93706	•	50
2-3/4" x 8"	A/0	PSA	Vacuum (6)	•	93710	•	93712	93713	93714	93715	93716	•	50
3-1/2" x 2-3/4"	S/C	PSA	Non-Vacuum	•	•	•	93130	93131	93132	•	•	•	50
3-2/3" x 7"	A/0	PSA	Non-Vacuum	93005	93810		93812	93813	93814	93815	93816	93817	50
3-2/3" x 7"	A/0	Hook-Face	Non-Vacuum	93006	93007	93801	93008	93803	93804	93009	93014	93015	50
100 mm x 148 mm	A/0	Hook-Face	Vacuum (7 - Delta)	93875	93876	93877	93878	93796	93797	93798	93799	93879	10
4-1/2" x 4-1/4"	A/0	Hook-Face	Non-Vacuum	•	93850	•	93851	•	93852	•	93853	•	10
9" x 11"	A/0	n/a	Non-Vacuum	•	93016	93017	93018	93019	93020	93021	93022	93023	50

<sup>·</sup> Call for availability and pricing.

### **DynaBrite® General Purpose Hand Pads**

Dynabrade's NEW DynaBrite® Hand Pads can be utilized for a wide variety of applications. Excellent for cleaning and finishing on machinery and tools. Also cleaning of solid surfaces and natural stone work pieces. Ideal for graining, denibbing, defuzzing, and rust removal on a variety of materials. May be used by hand, or attached to an in-line or jitterbug-type sander. Abrasive material is fine grade aluminum oxide (maroon color).

Dimensions (W x L)	Order Number	Package Quantity
6" x 9"	79448	1 Box / 20 Pads
6" x 9"	79447	3 Boxes / 60 Pads
6" x 9"	79449	144 Boxes / 2,880 Pads









### **DynaCut Aluminum Oxide Coated Abrasives**

The most common mineral for general purpose applications. Ideal for finishing of carbon fiber, wood, metal and fiberglass. Vacuum abrasives allow source capture of dust, debris and contaminants.



				ALUMINUM UXIDE CUATED ABRASIVES									
Abrasive Shape	Attachment Type	Vacuum Type (No. of Holes)	80 Grit	120 Grit	150 Grit	180 Grit	220 Grit	320 Grit	400 Grit	Package Quantity			
Tear-Drop	PSA	Non-Vacuum	93993	93994	93995	93996	93998	93999	94000	50			
Tear-Drop	PSA	Vacuum (6)	93690	93691	93692	93693	93694	93695	93697	50			
Tear-Drop	Hook	Non-Vacuum	93953	93954	93955	93956	93957	93958	93959	50			
Tear-Drop	Hook	Vacuum (6)	93678	93679	93680	93681	93698	93699	93701	50			
Triangular	PSA	Non-Vacuum	93983	93984	93985	93986	93987	93988	93989	50			
Triangular	PSA	Vacuum (6)	93639	93640	93641	93642	93643	93644	93645	50			
Triangular	Hook	Vacuum (6)	93652	93653	93654	93655	93656	93657	93659	50			
Triangular	Hook	Non-Vacuum	93913	93914	93915	93916	93927	93928	93929	50			

ALLIMINUM OVIDE COATED ADDACIVES



### **DynaBrite® Surface Conditioning** (NWN) Abrasives

Tough reinforced non-woven nylon impregnated with abrasive grain and resin. Ideal for light to heavy-duty cleaning, plus deburring, finishing, blending and polishing.

		-	SU	RFACE COND	ITIONING (NW	/N)	
Abrasive Shape	Attachment Type	Vacuum Type	Coarse (Brown)	Medium (Maroon)	Very Fine (Blue)	Super Fine (Gray)	Package Quantity
Tear-Drop	Hook	Non-Vacuum	93970	93971	93972	93973	10
Triangular	Hook	Non-Vacuum	93930	93931	93932	93933	10
			-				



### **DynaCut Aluminum Oxide Raised Panel Strips**

For use on Dynabrade 57906 Raised Panel Sander, Ideal for fine sanding and polishing.

		ALUMINUM OXIDE COATED ABRASIVES								
Dimensions (W x L)	Attachment Type	80 Grit	100 Grit	120 Grit	150 Grit	180 Grit	220 Grit	320 Grit	Package Quantity	
7/8" x 4-1/2"	Hook	93663	93664	93670	93671	93672	93673	93677	50	
1-3/8" x 4-1/2	" Hook	94001	94002	94003	94004	94005	94006	94007	50	



### **DynaBrite® Surface Conditioning (NWN) Raised Panel Strips**

For use on Dynabrade 57906 Raised Panel Sander. Ideal for light deburring and scouring. Also used for rust and scale removal, sanding, polishing, and blending machine tool marks.

SUR	FACE CONDITIONING (N	WN)
	.,	

Dimensions (W x L)	Medium (Maroon)	Very Fine (Blue)	Super Fine (Gray)	Package Quantity	
7/8" x 4-1/2"	93674	93675	93676	10	
1-3/8" x 4-1/2"	94008	94009	94010	10	



### **DynaCut Locking-Type Abrasive Discs**

For grinding and blending welds, heavy metal removal, light deburring and finishing.

Z/A = DynaCut Zirconia Alumina

**PCER = DynaCut Premium Ceramic** 

**CER = DynaCut Ceramic** 

A/0 = Aluminum Oxide

Diameter (Inches)	Vacuum Type (No. of Holes)	Disc Type	36 Grit	50 Grit	60 Grit	80 Grit	120 Grit	Package Quantity
2	Non-Vacuum	A/0	78190	78191	78192	78193	78194	25
2	Non-Vacuum	Z/A	78098	78099	78100	78101	78102	25
2	Non-Vacuum	PCER	78103	78111	78112	78113	78114	25
2	Non-Vacuum	CER	92025	92084	92027	92028	92029	25
3	Non-Vacuum	A/0	78195	78196	78197	78198	78199	25
3	Non-Vacuum	Z/A	•	•	78104	78105	78106	25
3	Vacuum (5)	Z/A	92041	92042	•	92043	•	25
3	Non-Vacuum	PCER	93092	93093	93094	93095	93096	25
3	Non-Vacuum	CER	92086	92087	92031	92032	92033	25
4	Non-Vacuum	Z/A	78108	•	78109	78110	78129	25



### **DynaCut Locking-Type Flap Discs**

Zirconia Alumina Flap Discs for stock and rust removal, deburring and blending welds; also cleaning and finishing.

Diameter (Inches)	Vacuum Type	40 60 Grit Grit		80 Grit	120 Grit	Package Quantity
2	Non-Vacuum	90970	90971	90972	90973	10
3	Non-Vacuum	90924	90925	90926	90927	10



### **Unitized Locking-Type Discs**

Made from layers of compressed non-woven nylon material. 2S F is Silicon Carbide impregnated; 2A M and 6A M are Aluminum Oxide impregnated. For deburring, cleaning, blending and polishing of metals, plastics and composites.

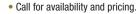
Diameter (Inches)	Maximum RPM	2S F (Soft)	2A M (Medium)	6A M (Hard)	Package Quantity
2	22,100	78290	78291	78292	10
3	15,100	78293	78294	78295	10



### DynaBrite® Locking-Type Discs

Surface conditioning (NWN) discs for light to heavy-duty cleaning, also deburring, blending, finishing and polishing.

Diameter (Inches)	SE Coarse (Brown)	Coarse (Brown)	Medium (Maroon)	Very Fine (Blue)	Super Fine (Gray)	Package Quantity
2	•	78123	78122	78121	78120	25
3	•	78128	78127	78126	78125	25
4	78130	78131	78132	•	•	25





### **DynaCut Fiber Discs**

For general material removal, grinding and blending welds, heavy deburring and finishing.

A/O = DynaCut Aluminum Oxide

**CER = DynaCut Ceramic** 

Diameter (Inches)	Disc Type	Disc Brand	Center Hole	Maximum RPM	36 Grit	50 Grit	60 Grit	80 Grit	Package Quantity
4-1/2	A/0	DynaCut	7/8"	13,000	79311	79312	79313	79314	25
4-1/2	CER	DynaCut Ceramic	7/8"	13,000	79325	79326	79327	79328	25
5	A/0	DynaCut	7/8"	12,000	79315	79316	79317	79318	25
5	CER	DynaCut Ceramic	7/8"	12,000	79333	79334	79335	79336	25
7	A/0	DynaCut	7/8"	6,000	79319	79330	79331	79332	25
7	CER	DynaCut Ceramic	7/8"	6,000	79337	79338	79339	79340	25



### **DynaCut Flap Discs with Fiberglass Backing**

For stock removal, deburring, blending, edge-chamfering and rust removal; also general cleaning and finishing.

Z/A = DynaCut Zirconia Alumina

**PCER = DynaCut Premium Ceramic** 

Diameter (Inches)	Disc Type	Disc Brand	Center Hole	Туре	Maximum RPM	36 Grit	40 Grit	60 Grit	80 Grit	120 Grit	Package Quantity
4-1/2	Z/A	DynaCut	7/8"	Type 27	13,000	77756	77757	77758	77759	77760	10
4-1/2	PCER	DynaCut Premium	7/8"	Type 27	13,000	77761	77762	77763	77764	77765	10
5	Z/A	DynaCut	7/8"	Type 27	12,000	77766	77767	77768	77769	77770	10
5	PCER	DynaCut Premium	7/8"	Type 27	12,000	77771	77772	77773	77774	77775	10



### **DynaCut Disc**

A non-loading Silicon Carbide disc ideal for rapid material removal. Utilized on fiberglass, plastic and more.


Diameter	Disc	Disc	Center Hole	Maximum	16	Package
(Inches)	Type	Brand	(Inches)	RPM	Grit	Quantity
4-1/2	SC	DynaCut	7/8	13,300	77779	5



### **Slotted Center-Hole Fiber Discs**

Aluminum Oxide Fiber Discs for use with Dynabrade 61318 DynaLocke Head (50260 Sanding Pad).

Diameter (Inches)	Disc Type	Backing Type	36 Grit	80 Grit	120 Grit	180 Grit	220 Grit	Package Quantity
5	A/0	Fiber	79350	79351	79352	•	•	25
5	A/0	Cloth	•	•	79353	79354	79355	25



### **DynaStrip Discs**

Coarse abrasive made of thick strong synthetic fibers, with smear-resistant adhesive. Discs with stiff **Fiberglass Backing** (7/8" center hole) are used on angle grinders for heavy scrubbing, cleaning welds, removal of paint, coatings, scale and oxidation. Discs with **no backing** (1/2" center hole) are used for cleaning weld beads without removing material; also satin finishing and removal of scale or oxidation.

Diameter (Inches)	Disc Backing	Center Hole (Inches)	Туре	Maximum RPM	Coarse	Extra Coarse	Package Quantity
4-1/2	Fiberglass	7/8	Type 27	11,000	•	78377	1
4	None	1/2	Wheel	6,000	78141	•	1
5	None	1/2	Wheel	4,800	78142	•	1
6	None	1/2	Wheel	4,000	78143	•	1



<sup>·</sup> Call for availability and pricing.

### **Dynabrade Type 41 Reinforced Cut-Off Wheels**

Used for a variety of applications, such as cutting sheet metal, pipe, drill bits, steel bar, tubing and metallurgical sectioning. Utilized in foundry/forge shops for gate/riser removal and cutting forgings. Also used for metal plate dimensioning and concrete/masonry work.

#### Z/A = DynaCut Zirconia Alumina

#### A/O = DynaCut Aluminum Oxide

Wheel Diameter	Wheel Description	Wheel Thickness			Part Number	Package Quantity
3"	Z/A	.035"	3/8"	25,400	79356	10
3"	A/0	.035"	3/8"	25,400	79357	10
4"	Z/A	.035"	3/8"	19,100	79388	10
4"	A/0	.035"	3/8"	19,100	79389	10



# Dynabrade Type 27 Depressed Center Wheels

Used for weld grinding and all metal fabrication applications.

Wheel Diameter	Wheel Description	Center Hole	Maximum RPM	Part Number	Package Quantity
2"	A/0	3/8"	27,120	90999	10
4-1/2"	Z/A	7/8"	13,500	79390	10
4-1/2"	A/0	7/8"	13,500	79391	10
5"	Z/A	7/8"	13,500	79392	10
5"	A/0	7/8"	13,500	79393	10



### **Dynabrade Type 1 Wheels**

Ideal for cleaning castings, smoothing seam welds and rough beveling. Used in foundries, welding shops, steel mills and shipyards.

Wheel Diameter	Wheel Description	Wheel Center Thickness Hole		Maximum RPM	Part Number	Package Quantity
3"	Type 01 Straight	1/2"	3/8"	18,080	79394	10
4"	Type 01 Straight	1/4"	3/8"	15,280	79395	10



HIGHEST QUALITY!





FREE ON-SITE DEMOS!

BEST SERVICE!

Discover The Dynabrade Difference!

### **DynaCut Aluminum Oxide Flap Wheels**

The most common mineral for general purpose applications. Ideal for finishing, light deburring, cleaning, or preparation for further treatments (such as chrome-plating, nickel-plating and painting). Can be utilized in small or hard-to-reach areas such as internal surfaces of pipes, cylinders, parts or irregular shapes.

A	OXIDE COATED	ADDACIMEC
		ARRASIVES

Wheel Diameter	Wheel Width	Shaft Diameter	Maximum RPM	40 Grit	60 Grit	80 Grit	120 Grit	180 Grit	Package Quantity
1"	1"	1/4"	30,000	78307	78300	78301	78302	78308	10
1-1/2"	1"	1/4"	25,000	78303	78304	78305	78306	78309	10
2"	1"	1/4"	25,000	78314	78401	78323	78403	78324	10
3"	1"	1/4"	20,000	78339	78410	78375	78412	78413	10



# **DynaCut Aluminum Oxide Flap Wheels** with **Flanges**

The most common mineral for general purpose applications. Wheels are used for finishing flat, concave and convex surfaces. Also ideal for grinding internal and outer surfaces of tanks, containers and pipes. More applications include finishing parts and irregular shapes, such as handles, taps and molded parts; also used for removing and cleaning weld seams.

#### **ALUMINUM OXIDE COATED ABRASIVES**

Wheel Diameter	Wheel Thickness	Center Hole	Maximum RPM	40 Grit	60 Grit	80 Grit	120 Grit	Package Quantity
4"	4"	3/4"	6,800	78376	•	90851	•	1
6"	1"	1"	5,700	78379	78310	78311	78312	1
6"	1-1/2"	1"	5,700	78383	•	78313	•	1
6"	2"	1"	5,700	78384	•	•	•	1



### **DynaCut Aluminum Oxide Interleaf Wheels**

The most common mineral for general purpose applications. Ideal for light deburring and cleaning of irregular parts and inside pipe diameters. Also for removing scale and marks made by previous operations.

#### ALUMINUM OXIDE COATED ARRASIVES

Wheel Diameter	Wheel Width	Shaft Diameter	Maximum RPM	60/M	120/F	180/F	Package Quantity
2"	1"	1/4"	13,700	78325	78326	78327	10
3"	1"	1/4"	8,600	78328	78329	78330	10



# **DynaBrite® Surface Conditioning Flap Wheels**

Non-woven nylon wheels ideal for imparting hairline finishes on stainless steel and aluminum. Also utilized for removal of handling marks.

#### SURFACE CONDITIONING (NWN)

				COM ACE COME	monnia (mm)		
Wheel Diameter	Wheel Width	Wheel Attachment			Medium (Maroon)	Package Quantity	
4-1/4"	2"	5/8"-11	5,000	79398	79399	1	
4-1/4"	4"	5/8"-11	5,000	79396	79397	1	





### **DynaBrite® Convolute Wheels**

**Silicon Carbide (S/C)** Convolute Wheels connect to standard Bench Grinders for a wide range of deburring and finishing applications. They are utilized on stainless steel, aluminum, titanium, carbon steel, plastic,composites, alloys and more.

**Aluminum Oxide (A/O)** Wheels are used for specific metal finishing applications, to achieve distinct finishes such as satin, cosmetic, brushed or antique.



#### **DynaBrite® Silicon Carbide (S/C) Wheels**

Diameter x Width x Center Hole	Maximum Operating Speed	Abrasive Grade	Wheel Description	Part Number	Package Quantity
6" x 1/2" x 1"	6,000 RPM	7S Fine	DynaBrite® Deburring	78349	2
6" x 1/2" x 1"	6,000 RPM	8A Medium	DynaBrite® Deburring	78350	2
6" x 1/2" x 1"	6,000 RPM	8S Fine	DynaBrite® Deburring	78351	2
6" x 1/2" x 1"	6,000 RPM	9S Fine	DynaBrite® Deburring	78352	2
6" x 1" x 1"	6,000 RPM	7S Fine	DynaBrite® Deburring	78353	2
6" x 1" x 1"	6,000 RPM	8A Medium	DynaBrite® Deburring	78354	2
6" x 1" x 1"	6,000 RPM	8S Fine	DynaBrite® Deburring	78355	2
6" x 1" x 1"	6,000 RPM	9S Fine	DynaBrite® Deburring	78356	2
8" x 1/2" x 3"	4,500 RPM	7S Fine	DynaBrite® Deburring	78357	2
8" x 1/2" x 3"	4,500 RPM	8A Medium	DynaBrite® Deburring	78358	2
8" x 1/2" x 3"	4,500 RPM	8S Fine	DynaBrite® Deburring	78359	2
8" x 1/2" x 3"	4,500 RPM	9S Fine	DynaBrite® Deburring	78360	2
8" x 1" x 3"	4,500 RPM	7S Fine	DynaBrite® Deburring	78361	2
8" x 1" x 3"	4,500 RPM	8A Medium	DynaBrite® Deburring	78362	2
8" x 1" x 3"	4,500 RPM	8S Fine	DynaBrite® Deburring	78363	2
8" x 1" x 3"	4,500 RPM	9S Fine	DynaBrite® Deburring	78364	2
8" x 2" x 3"	4,500 RPM	7S Fine	DynaBrite® Deburring	78365	1
8" x 2" x 3"	4,500 RPM	8A Medium	DynaBrite® Deburring	78366	1
8" x 2" x 3"	4,500 RPM	8S Fine	DynaBrite® Deburring	78367	1
8" x 2" x 3"	4,500 RPM	9S Fine	DynaBrite® Deburring	78368	1
6" x 1/2" x 1"	6,000 RPM	8S Fine	DynaBrite® Deburring Type "R"	78369	2
6" x 1" x 1"	6,000 RPM	8S Fine	DynaBrite® Deburring Type "R"	78370	2
8" x 1/2" x 3"	4,500 RPM	8S Fine	DynaBrite® Deburring Type "R"	78371	2
8" x 1" x 3"	4,500 RPM	8S Fine	DynaBrite® Deburring Type "R"	78372	2
8" x 2" x 3"	4,500 RPM	8S Fine	DynaBrite® Deburring Type "R"	78373	1
6" x 1" x 1"	6,000 RPM	2S Coarse	DynaBrite® Multi-Finish	78374	2
6" x 1" x 1"	6,000 RPM	2S Medium	DynaBrite® Multi-Finish	78137	2
6" x 2" x 1"	6,000 RPM	2S Coarse	DynaBrite® Multi-Finish	78390	1
6" x 2" x 1"	6,000 RPM	2S Medium	DynaBrite® Multi-Finish	78136	1
8" x 1" x 3"	4,500 RPM	2S Coarse	DynaBrite® Multi-Finish	78391	2
8" x 1" x 3"	4,500 RPM	2S Medium	DynaBrite® Multi-Finish	78392	2
8" x 2" x 3"	4,500 RPM	2S Coarse	DynaBrite® Multi-Finish	78393	1
8" x 2" x 3"	4,500 RPM	2S Medium	DynaBrite® Multi-Finish	78394	1

#### DynaBrite® Aluminum Oxide (A/O) Wheels

Diameter x Width x Center Hole	Maximum Operating Speed	Abrasive Grade	Wheel Description	Part Number	Package Quantity
6" x 1" x 1"	6,000 RPM	5A Medium	DynaBrite® Metal Finish	78395	2
6" x 2" x 1"	6,000 RPM	5A Medium	DynaBrite® Metal Finish	78396	1
8" x 1" x 3"	4,500 RPM	5A Medium	DynaBrite® Metal Finish	78397	2
8" x 2" x 3"	4,500 RPM	5A Medium	DynaBrite® Metal Finish	78398	1

### **Sanding Stars**

#### **DynaCut Aluminum Oxide Coated Abrasive Sanding Stars**

The most common mineral for general purpose applications. Sanding Stars are utilized for denibbing and sanding on whitewood raised panels, plus blending and scuffing sealer coatings on flat or contoured surfaces. Also used for metal deburring and polishing, plus cleaning inside diameter of pipe.

#### **Arbor-Mount Sanding Stars**

			ALUMINUM OXIDE COATED ABRASIVES							
Star Diameter	Center Hole	80 Grit	120 Grit	150 Grit	180 Grit	220 Grit	320 Grit	400 Grit	Package Quantity	
4"	1/2"	93392	93393	93394	93395	93396	93397	93398	10	
8"	1"	93243	93245	93246	93247	93248	93251	93252	1	



#### **Spindle-Mount Sanding Stars**

			ALUMINUM OXIDE COATED ABRASIVES							
Star Diameter	Shaft Diameter	80 Grit	120 Grit	150 Grit	180 Grit	220 Grit	320 Grit	400 Grit	Package Quantity	
4"	1/4"	93166	93167	93168	93169	93171	93172	93173	1 Spindle	

7" Mandrel

3" Mandrel



NOTE: Each spindle consists of four (4) abrasive sanding stars.

### **Eyelet Sanding Stars**

	ALUMINUM OXIDE COATED ABRASIVES								STAR M	ANDREL	
Star Diameter	Female Thread	80 Grit	120 Grit	150 Grit	180 Grit	220 Grit	320 Grit	400 Grit	Package Quantity	3" Length	7" Length
3/4"	3-48	93579	93580	93581	93582	93583	•	•	10	93534	93533
1"	3-48	93586	93587	93588	93589	93590	•	•	10	93534	93533
1-1/2"	8-32	93541	93542	93543	93544	93545	93546	93547	10	93548	93532
2"	1/4"-20	93551	93552	93553	93554	93555	93556	93557	10	93550	93531
3"	1/4"-20	93558	93559	93560	93561	93562	93563	93564	10	93550	93531
4"	1/4"-20	93565	93566	93567	93568	93569	•	•	10	93550	93531

Call for availability and pricing.



### **Dress** the abrasive tips

#### **Break the Stiffness**

Sanding stars are initially rigid, which could result in scarring of the workpiece if used prior to dressing. For optimal results, first mount the sanding stars to the tool and "dress" the abrasive by running it along a stainless steel dressing plate or piece of hardwood. Dressing breaks the stiffness by flexing the abrasive tips, resulting in a more consistent finish.



Lightweight Dyninger with Spindle-Mount Sanding Stars.

### **Abrasive Bands**

**DynaCut Zirconia Alumina (Z/A) Coated Abrasives** Versatile, high-performance mineral that is sharp, hard and tough. Bands are used for grinding and deburring, heavy stock removal, blending, dimensioning and shaping.

#### **DynaBrite® Surface Conditioning (NWN) Bands**

Tough reinforced non-woven nylon impregnated with abrasive grain and resin. Bands are used for light and heavy-duty cleaning, deburring, blending, polishing and finishing.



		ZIRC	ONIA ALUMINA	COATED ABRAS	IVES	NON-WOV	EN NYLON	
Band Diameter	Band Width	36 Grit	60 Grit	80 Grit	120 Grit	Coarse (Brown)	Medium (Maroon)	Package Quantity
1"	1"	92012	92013	91069	91072	90810	90760	10
1"	1-1/2"	92014	92018	91070	91073	90811	90761	10
1"	2"	92019	92020	91071	91074	90812	90762	10
1-1/2"	1"	92024	92026	91078	91081	90813	90763	10
1-1/2"	1-1/2"	92030	92034	91079	91082	90814	90764	10
1-1/2"	2"	92037	92038	91080	91083	90815	90765	10
2"	1"	92039	92044	91087	91090	90816	90766	10
2"	1-1/2"	92045	92048	91088	91091	90817	90767	10
2"	2"	92051	92061	91089	91092	90818	90768	10
3"	1"	90700	90712	90724	90736	90748	90754	10
3"	2"	90701	90713	90725	90737	90749	90755	10
3"	3"	90709	90719	90731	90743	90820	90770	10
5"	1"	90704	90716	90728	90740	90752	90758	10
5"	1-1/2"	90722	90723	90735	90747	90824	90774	10
5"	2"	90705	90717	90729	90741	90753	90759	10
5"	3"	90707	90706	90708	90710	90825	90775	10





Dynabrade Dynastraight® and Die Grinder models powering Abrasive Bands.

### **DynaCut PSA Rolls**

**Aluminum Oxide** Rolls are ideal for light deburring and scouring. Also used for rust and scale removal, blending machine tool marks, plus fine sanding and polishing.

Roll Width	80 Grit	100 Grit	120 Grit	150 Grit	180 Grit	Yards Per Roll	Package Quantity
2-3/4"	79300	•	•	•	•	25	1
2-3/4"	•	79301	79302	•	•	30	1
2-3/4"	•	•	•	79303	79304	45	1
3-2/3"	79306	•	•	•	•	25	1
3-2/3"	•	79307	79308	•	•	30	1
3-2/3"	•	•	•	79309	•	45	1
3-2/3"	•	•	•	•	79310	50	1



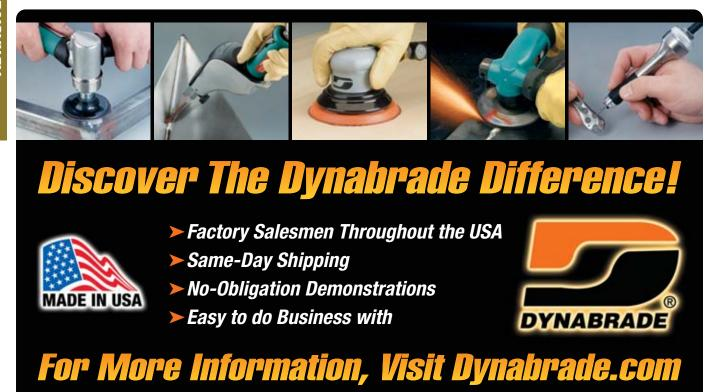
### **DynaCut PSA Strips**

Utilized on 57930 Dynafine® Finger Sander, for sanding and defuzzing in tight areas.

Strip Length	Strip Width	80 Grit	120 Grit	180 Grit	240 Grit	Package Quantity
2"	3/8"	•	93940	93941	93942	20
2"	3/4"	•	93943	93944	93945	20
6"	1/4"	•	90960	90967	•	10
6"	1/2"	90955	•	90957	•	10



<sup>·</sup> Call for availability and pricing.



### **Dynabrade Microfinishing Rolls**

For use on **Dynabrade SuperFinisher** to achieve predictable, consistent and repeatable finishes on a variety of materials.

**Microfinishing Film Rolls** consist of electrostatically oriented abrasive for an aggressive cut.

**Lapping Film Rolls** consist of randomly oriented abrasive for a finer finish.



#### **Diamond Microfinishing Film Rolls**

Roll Length	Roll Width	60 Micron	40 Micron	30 Micron	20 Micron	Package Quantity
50'	1"	92728	92729	92730	92731	1
50'	2"	92744	92745	92746	92747	1
50'	3"	92760	92761	92762	92763	1
50'	4"	92776	92777	92778	92779	1

#### **Aluminum Oxide Microfinishing Film Rolls**

Roll Length	Roll Width	60 Micron	30 Micron	15 Micron	9 Micron	Package Quantity
150'	1"	92720	92721	92722	92723	1
150'	2"	92736	92737	92738	92739	1
150'	3"	92752	92753	92754	92755	1
150'	4"	92768	92769	92770	92771	1

#### **Diamond Lapping Film Rolls**

Roll Length	Roll Width	30 Micron	15 Micron	9 Micron	3 Micron	Package Quantity
50'	1"	92732	92733	92734	92735	1
50'	2"	92748	92749	92750	92751	1
50'	3"	92764	92765	92766	92767	1
50'	4"	92780	92781	92782	92783	1

#### **Aluminum Oxide Lapping Film Rolls**

Roll Length	Roll Width	30 Micron	15 Micron	9 Micron	3 Micron	Package Quantity
150'	1"	92724	92725	92726	92727	1
150'	2"	92740	92741	92742	92743	1
150'	3"	92756	92757	92758	92759	1
150'	4"	92772	92773	92774	92775	1

### **CLEO®** Belts

Used on portable and stationary tools to produce satin to mirror finishes, on surfaces such as brass, aluminum and stainless steel. Also utilized for removing scratches and surface imperfections.

Belt Length	Belt Width	Synthetic White	Lambswool Wool	Package Quantity
15-1/2"	3-1/2"	91498	91499	1
18"	1"	91500	•	1



# **CLEO® Polishing Products**

Part Number	Product Color	Package Quantity
78231	Gray	1
78232	White	1
78233	Christmas Green	1
78234	Brown	1
78235	Mint Green	1
78236	Red Rouge	1
78237*	Blue	1

<sup>\*</sup>For use on plastics only.



**Products for use on Stainless Steel** 

Begin with 78231 (Gray), followed by 78232 (White), finish with 78233 (Christmas Green)



Products for use on Aluminum

Begin with 78234 (Brown), followed by 78235 (Mint Green), finish with 78233 (Christmas Green)



Products for use on Brass

Begin with 78234 (Brown), followed by 78235 (Mint Green), finish with 78236 (Red Rouge)

### CLEO® Locking-Type Polishing Discs

For polishing stainless steel, aluminum and brass. Mirror finish can be achieved by pairing Dynabrade tools with CLEO polishing discs and compounds.

Diameter (inches)	White	Wool	Package Quantity
2"	91496	91497	10
3"	91502	91503	10



· Call for availability and pricing.

CLEO is a registered trademark of Buff Polish & Grind Industrial Supply Co., Inc.

#### Standard Twist Knot Wire Wheels

Knot construction provides aggressive, high-impact action for heavy-duty applications. Remove rust, scale, weld spatter and oxidation.

Diameter (Inches)	Wire Size	Arbor Hole	No. of Knots	Face Width	Trim Length	Thickness	Max RPM	Steel	Stainless Steel	Package Quantity
4	.014	5/8"-11 UNC	24	1/2"	7/8"	7/16"	20,000	78800	78801	1
4	.020	3/8"-24 UNF	24	1/2"	7/8"	7/16"	20,000	78804	78882	1
4	.020	5/8"-11 UNC	24	1/2"	7/8"	7/16"	20,000	78805	78883	1



#### **Roughneck Stringer Bead Twist Wheels**

For cleaning surfaces prior to welding, removing weld scale, spatter or corrosion. Each knot has exactly the same wire count, ensuring perfect balance and minimizing vibration.

iameter nches)	Wire Size	Arbor Hole	No. of Knots	Face Width	Trim Length	Thickness	Max RPM	Steel	Stainless Steel	Package Quantity
4	.020	3/8"-24 UNF	32	3/16"	7/8"	7/16"	20,000	78808	78884	1
4	.020	5/8"-11 UNC	32	3/16"	7/8"	7/16"	20,000	78809	78810	1



#### **Knot Wire Cup Brushes**

For heavy-duty cleaning of large surfaces, removal of weld scale and corrosion.

Diameter (Inches)	Wire Size	Arbor Hole	Trim Length	Max RPM	Steel	Stainless Steel	Package Quantity
2-3/4	.014	3/8"-24 UNF	1"	14,000	78818	78885	1
2-3/4	.014	5/8"-11 UNC	1"	14,000	78819	78886	1
2-3/4	.020	5/8"-11 UNC	1"	14,000	78822	78823	1



#### **Crimped Wire Cup Brushes**

For light to medium cleaning of large surfaces, removal of rust and paint. Also for roughening of surfaces and deburring.

Diameter (Inches)	Wire Size	Arbor Hole	Trim Length	Max RPM	Steel	Package Quantity
3	.014	3/8"-24 UNF	1"	14,000	78813	1
3	.014	5/8"-11 UNC	1"	14,000	78814	1





<sup>·</sup> Call for availability and pricing.

#### **Crimped Wire End Brushes - Solid End**

For light duty, general purpose applications. Clean and finish recessed areas or inside diameters. Also for cleaning and polishing dies, molds and tools, plus removing rubber/plastic flash, rust and paint.

Diameter (Inches)	Wire Size	Stem Diameter	Trim Length	Max RPM	Steel	Stainless Steel	Package Quantity
1/2	.006	1/4"	7/8"	25,000	78824	78825	1
1/2	.014	1/4"	7/8"	25,000	78826	78827	1
1/2	.020	1/4"	7/8"	25,000	78828	•	1
3/4	.006	1/4"	7/8"	22,000	78829	78830	1
3/4	.014	1/4"	7/8"	22,000	78831	78832	1
3/4	.020	1/4"	7/8"	22,000	78833	•	1
1	.006	1/4"	1"	22,000	78834	78835	1
1	.014	1/4"	1"	22,000	78836	78837	1
1	.020	1/4"	1-1/8"	22,000	78838	•	1



#### **Controlled Flare End Brushes**

Offers increased durability when cleaning right angles, corners and fillet welds. Also for removing weld spatter, flash and scale.

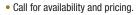
Diameter (Inches)	Wire Size	Stem Diameter	Trim Length	Max RPM	Steel	Stainless Steel	Package Quantity
1/2	.0104	1/4"	7/8"	25,000	78839	78840	1
1/2	.014	1/4"	7/8"	25,000	78841	78842	1
1/2	.020	1/4"	7/8"	25,000	78843	•	1
3/4	.0104	1/4"	7/8"	22,000	78844	78845	1
3/4	.014	1/4"	7/8"	22,000	78846	•	1
3/4	.020	1/4"	7/8"	22,000	78847	•	1
1	.0104	1/4"	1"	22,000	78848	78849	1
1	.014	1/4"	1"	22,000	78850	•	1
1	.020	1/4"	1-1/8"	22,000	78851	•	1



#### **Knot Wire End Brushes - Hollow End**

Knot construction provides aggressive high-impact action for severe applications. Remove scale and slag, clean pipe inside diameters, carbon and welds.

Diameter (Inches)	Wire Size	Stem Diameter	Trim Length	Max RPM	Steel	Stainless Steel	Package Quantity
3/4	.014	1/4"	7/8"	22,000	78852	78853	1
3/4	.020	1/4"	7/8"	22,000	78854	•	1
1	.014	1/4"	7/8"	22,000	78855	78856	1
1	.020	1/4"	7/8"	22,000	78857	78858	1





#### **Crimped Wire Radial Wheel Brushes**

Offers shorter trim length for more aggressive brushing action. Ideal for hard-to-reach areas.

Diameter (Inches)	Wire Size	Stem Diameter	Trim Length	Max RPM	Steel	Stainless Steel	Package Quantity
1-1/2	.006	1/4"	3/8"	20,000	78859	•	1
2	.006	1/4"	7/16"	20,000	78860	•	1
2	.0118	1/4"	7/16"	20,000	78861	•	1
2-1/2	.008	1/4"	9/16"	20,000	78862	•	1
2-1/2	.0118	1/4"	9/16"	20,000	78863	•	1
3	.008	1/4"	13/16"	20,000	78864	•	1
3	.0118	1/4"	13/16"	20,000	78865	•	1
3	.014	1/4"	13/16"	20,000	•	78866	1



#### **Concave Brushes**

For cleaning and deburring by hand, or on a drill press. Concave brush shape is efficient for use within corners.


Diameter (Inches)	Wire Size	Stem Diameter	Trim Length	Max RPM	Steel	Stainless Steel	Package Quantity
1-1/2	.006	1/4"	3/8"	20,000	•	78867	1
1-1/2	.0118	1/4"	3/8"	20,000	78868	•	1
2	.008	1/4"	1/2"	20,000	78869	•	1
2	.014	1/4"	1/2"	20,000	78870	78871	1
2-1/2	.014	1/4"	5/8"	20,000	78872	•	1
3	.006	1/4"	15/16"	20,000	•	78873	1
3	.014	1/4"	15/16"	20,000	78874	78875	1



#### **Knot Wire Wheels**

Knot construction provides aggressive high-impact action for severe applications.

Diameter (Inches)	Wire Size	Stem Diameter	Face Length	Trim Length	Max RPM	Steel	Stainless Steel	Package Quantity
3-1/4	.0118	1/4"	3/8"	5/8"	25,000	78876	•	1
3-1/4	.014	1/4"	3/8"	5/8"	25,000	78877	78878	1
3-1/4	.020	1/4"	3/8"	5/8"	25,000	78879	•	1
4	.014	1/4"	1/2"	7/8"	20,000	78880	•	1
4	.020	1/4"	1/2"	7/8"	20,000	78881	•	1





#### **Bi-Metal Reciprocating Saw Blades**

Shatter-resistant Bi-Metal Saw Blades have greater durability and flexibility than single metal blades.

**Blades with 6 teeth per inch:** Used for demolition work in nail-embedded wood; also for fast cutting of composites.

**Blades with 10 teeth per inch:** Used for demolition work in nail-embedded wood; also on pipe, stainless steel, carbon steel up to 1/4" thick.

**Blades with 18 teeth per inch:** Used on pipe, stainless steel, carbon steel up to 3/16" thick.

Blade Part No.	Length x Width	Blade Thickness	Shaft Width	Teeth Per Inch	Package Quantity
90934	6" x Taper	0.05"	1/2"	6	1
90937	6" x 3/4"	0.035"	1/2"	18	1
90939	6" x 3/4"	0.035"	1/2"	10	1



#### **Reciprocating Files**

For precision finishing on delicate parts and delicate substrates. Also used for deburring and detail work.

#### Double Cut Swiss Pattern Files, 3-1/2" to 4" in Length

	File Shape	File Part No.	Tang Diameter	File Type	Cut Type	Package Quantity
	Dootongular	90900	1/8"	Straight "00" (Very Coarse)	Medium Cut 1	1
	Rectangular	90901	1/8"	Curved "0" (Coarse)	Fine Cut 2	1
	Carrana	90910	1/8"	Straight "00" (Very Coarse)	Medium Cut 1	1
	Square	90911	1/8"	Curved "0" (Coarse)	Fine Cut 2	1
<b>A</b> .	Thron Causes	90920	1/8"	Straight "00" (Very Coarse)	Medium Cut 1	1
	Three Square	90921	1/8"	Curved "0" (Coarse)	Fine Cut 2	1
	Half Dayand	90930	1/8"	Straight "00" (Very Coarse)	Medium Cut 1	1
	Half Round	90931	1/8"	Curved "0" (Coarse)	Fine Cut 2	1
	Oueshak	90940	1/8"	Straight "00" (Very Coarse)	Medium Cut 1	1
	Crochet	90941	1/8"	Curved "0" (Coarse)	Fine Cut 2	1
	Daymal	90950	1/8"	Straight "00" (Very Coarse)	Medium Cut 1	1
	Round	90951	1/8"	Curved "0" (Coarse)	Fine Cut 2	1



#### **Double Cut Swiss Pattern Files, 6" in Length**

File Shape	Tang Diameter	"00" Very Coarse	"0" Coarse	Package Quantity
Rectangular	5/32" x 7/16"	90980	90985	1
Half Round	5/32" x 7/16"	90981	90986	1
Round	5/32" x 1/2"	90982	•	1
Three Square	1/4"	90983	90988	1
Square	1/4"	90984	90989	1
Rectangular	1/4" x 3/64" Tapered	90905	•	1



Call for availability and pricing.

#### **Diamond Mounted Cut-Off Wheels**

Utilized for fiberglass mold and flash trimming, plus trimming of composite components.

Wheel Diameter	Wheel Part No.	Mandrel Width	Mandrel Length	Wheel Thickness	Diamond Grit Wrap	Maximum RPM	Wheel Type	Package Quantity
3"	93906	3/8"	2-1/4"	3/32"	1/8"	20,000	Continuous Rim	1
3"	93907	3/8"	2-1/4"	3/32"	1/8"	20,000	Side Spoked	1



#### **Diamond Cut-Off Wheels**

Utilized for fiberglass mold and flash trimming, plus trimming of composite components.

- . Continuous Rim: Used most commonly for fiberglass cutting.
- **Continuous Rim with Side Spoke:** Used for sawing thicker material and curved surfaces, without jamming the wheel and stalling the tool.
- Gulleted/Slotted: Used for cutting fiberglass 3/4" thick or more.

Wheel Diameter	Wheel Part No.	Wheel Arbor	Center Hole	Wheel Thickness	Diamond Grit Wrap	Maximum RPM	Wheel Type	Grit	Package Quantity
3"	93917	n/a	3/8"	3/32"	1/8"	20,000	Continuous Rim	40/50	1
3"	93646	n/a	3/8"	3/32"	1/8"	20,000	Side Spoked	40/50	1
3"	93658	n/a	3/8"	3/32"	1/8"	20,000	Gulleted / Slotted	40/50	1
4-1/2"	94912	n/a	3/8"	3/32"	1/8"	20,000	Gulleted / Slotted	40/50	1
5"	93921	3/4"	N/A	3/32"	1/8"	15,000	Continuous Rim	40/50	1
5"	93650	3/4"	N/A	3/32"	1/8"	15,000	Side Spoked	40/50	1
5"	93662	3/4"	N/A	3/32"	1/8"	15,000	Gulleted / Slotted	40/50	1



#### **Dynascaler Flaps and Hub**

For use with Dynabrade Dynascaler Surface Preparation Tool. Excellent for flat areas and large vertical surfaces, including beams, girders, and tank shells; near walls or within confined surfaces. Also for removing paint, corrosion, oxide and mill scale.

#### Flaps (Type C)

Flap Size	Heavy Duty	Package Quantity
2"	39002	6

#### Hub

Hub Width	Part Number	Package Quantity
2-1/4"	30330	1



#### **Dynabrade Scribe Points & Chisels**

For use with Dynabrade DynaPen Tool. Scribe Points are made of high-carbon steel, and are ideal for engraving metal, wood, stone, glass and composites. Chisels are effective for removing parting lines on metal and plastic. Utilized by dental mold-makers, jewelers, artists and in archeology shops.

Part Number	Item Description	Shaft Diameter	Tip Width
90990	Scribe Point	1/8"	•
90991	Scribe Point	3 mm	•
90992	Narrow Chisel	1/8"	1/8"
90993	Narrow Chisel	3 mm	3 mm
90994	Wide Chisel	1/8"	1/4"
90995	Wide Chisel	3 mm	6 mm



#### **Grit Grading Systems**

ANSI or CAMI	FEPA (P-Grade)	Micro-Mesh Aluminum Oxide	Micro-Mesh Regular	Micro-Mesh MX	Micron	DynaBrite® Surface Conditoning
•	•	12000 AO	12000	•	•	•
•	•	8000 AO	8000	1200 MX	•	•
•	•	6000 AO	6000	800 MX	•	•
1500	•	4000 AO	4000	600 MX	•	•
1350	•	3600 AO	3600	•	•	•
1200	•	3200 AO	3200	•	•	•
•	P2500	•	•	400 MX	6	•
1000	•	•	•	•	•	Ultra Fine
•	P2000	•	•	360 MX	10	• Oiti a Tillo
•	1 2000	2400 A0	2400	320 MX	•	•
800	P1500	2400 AU	2400	520 IVIA	12	•
600	D1000	1800 A0	1800	•	15	Super Fine
• 500	P1200	•	•	•	•	•
500	P1000	•	•	0.40.887	•	•
•	P800	•	•	240 MX	22	•
400	•	1500 AO	1500		30	•
•	P600	•	•	•	•	•
360	•	800 AO	•	•	•	•
•	P500	•	•	•	•	•
•	P400	•	•	•	35	•
320	•	600 AO	•	180 MX	•	Very Fine
280	P360	•	•	150 MX	40	•
240	•	•	•	•	50	Fine
•	P320	•	•	120 MX	52	•
•	P280	•	•	100 MX	•	•
•	•	•	•	80 MX	•	•
•	P240	•	•	60 MX	•	•
220	P220	•	•	• OU IVIX	60	•
						•
180	P180	300A0	•	•	80	
150	•	•	•	•	100	Medium
•	P150	•	•	•	110	•
120	•	•	•	•	120	Coarse
•	P120	•	•	•	125	•
100	•	•	•	•	150	Extra Coarse
•	P100	•	•	•	•	•
80	•	•	•	•	180	•
•	P80	•	•	•	•	•
•	P60	•	•	•	•	•
60	•	•	•	•	•	•
•	P50	•	•	•	•	•
50	•	•	•	•	•	•
•	P40	•	•	•	•	•
40	•	•	•	•	•	•
•	P36	•	•	•	•	•
36	F 30	•	•	•	•	•
•	P30	•	•	•	•	•
			•			•
30	•	•	-	•	•	•
24	•	•	•	•	•	•

1" = 25.4 mm

1 mm = 0.039370"

 $1\mu = 0.000039$ "

FEPA = Federation of European Producers of Abrasive Products CAMI = Coated Abrasives Manufacturers Institute



## PRODUCT & SAFETY INFORMATION

Safety Comes First	. 296
Safety Guidelines	. 297
Recommended Air System	.300
Salacting a Compressor	201

Maintaining Adequate Air Flow .	302
Healthy Work Environment	303
Performance Assurance	304



#### **Safety Comes First**

#### **Maximizing Value Through Proper Use and Care**

#### **General Safety Information**

- Do not use Dynabrade® Abrasive Power Tools for anything other than their intended application.
- For best performance, use a recommended air line Filter-Regulator-Lubricator to always maintain 90 PSIG (6.2 Bar), unless otherwise stated. Pressure should be checked at the tool inlet while the tool is running.
- Do not expose air tool to inlet pressure above 90 PSIG (6.2 Bar).
- Always use recommended air hose, fittings and couplers and inspect them for wear and damage and replace when necessary.
- On a regular basis, check free speed of power tool with tachometer to ensure proper functionality of tools.
- A tool with unusual sound and/or vibration must not be operated and must be inspected and repaired. Hand/wrist/arm injury may result from repetitive motion or prolonged exposure to vibration.
- A preventative maintenance schedule is recommended to ensure the proper functionality of power tools.
- Never lubricate or clean tools with flammable or volatile liquids.
- Dynabrade® Power Tool labels must be legible at all times. If not, reorder label(s) and replace.
- To prevent injury, always use eye, face, respiration, hearing and body protection while operating, or in areas where abrasive power tools are being operated.
- Be sure that any loose clothing, hair and all jewelry is properly restrained.
- Keep hand and clothing away from working end of the power tool.
- · Always work with firm footing, posture and proper lighting.
- Do not apply excessive force on a tool or apply "rough" treatment to the tool
- Operate power tools with attention to the consistency of the work environment and the tool itself.
- Follow safety procedures posted in work area.
- Make sure that the work area is uncluttered, and visitors are at a safe range from the tools and debris.
- Use a vise or clamping device to hold work piece firmly in place.
- Electric Machines Make sure proper electrical codes are followed, including safe wiring and proper grounding.

#### **Accessories and Abrasives**

- Tool RPM must never exceed accessory RPM rating. Check accessory manufacturer for details on maximum operating speed or special mounting instructions.
- Always disconnect power before changing accessories or making machine adjustments and repairs.
- The aluminum Dynaswivel® air line connector or similar accessories must never be used on percussion tools such as chippers and rammers.
- · Do not use damaged, bent or severely worn accessories.
- When using any tool with an abrasive product, follow all safety quidelines of abrasive manufacturers.

#### Safe Operating Practices for Grinders and Sanders

 Every person involved in operating, repairing and/or supervising grinding machines or wheels should be familiar with the contents of ANSI B7.1.

- · Never mount non-reinforced grinding wheels on any Dynabrade tool.
- If the speed is higher than the RPM marked on the tool, the tool must be serviced to correct the cause of the over speed condition before use.
- Always use required wheel guards. Never remove a wheel guard that
  has been specified for the machine. Damaged, bent and severely worn
  quards must be replaced.
- Improper mounting of grinding wheels is one major cause of grinding wheel failure. Each type of grinding wheel requires a different mounting method, spindle diameter and flange dimension.
- In every case, the Safety Code (ANSI B7.1) should be consulted for proper handling, storage, inspection and mounting information.
- All grinding wheels and mounting accessories should be closely inspected before installation and use.
- Protect accessories from exposure to water, solvents, high humidity, freezing temperatures and extreme temperature changes. Store accessories in protective racks or compartments to prevent damage.
- When using a new grinding wheel, or one that has been out of service for an extended period of time, the operator should start the machine under a steel workbench with proper wheel guard in place. It should be run for at least one minute. If the wheel is defective or improperly mounted, this is the time it will usually fail.
- Proper machine maintenance procedures are one of the most important aspects of safety in the use of abrasive wheels. Particular attention should be placed to those components or parts which can effect the speed (RPM) of a tool, such as governors on air grinders.

#### **Machine Specifications**

Machine specifications are believed to be accurate at time of printing. However, due to design changes, exact specifications of current tools may vary from the listed data.

It is our policy to test and measure our tools in a ready-to-use condition and to state the test results in industry-accepted terms. Dynabrade measures typical production tools using the recommended air hose size, 90 PSIG air line pressure measured at tool inlet, and all muffling and speed control mechanisms. Compromises to these real-use operating conditions can artificially enhance performance measurements.

#### For tool specifications listed in this catalog:

- HOSE SIZE denotes the recommended inside diameter of the air hose that should be used with the tool for maximum peformance.
- WEIGHT includes all the parts required to run the tool except the airline, abrasive, or attachment.
- RPM is measured under no-load conditions.
- HORSEPOWER is an averaged maximum rating of production tools under ready-to-use conditions.
- Maximum air flow is measured in STANDARD CUBIC FEET PER MINUTE (SCFM) and is an averaged maximum rating, recorded at free speed on non-governed tools or at maximum horsepower on governed tools. Dynabrade adheres to this standard of measurement.
  - It is usually sufficient to directly compare the SCFM of the tool with the compressor's inlet CFM rating to determine how many tools a particular compressor will run. Depending upon the duty cycle of the tools, a compressor with a storage tank may allow it to run tools with a larger consumption than it's output.
- SOUND LEVEL is the sound pressure measurement according to the method outlined in ISO regulation ISO-15744.

#### **Safety Guidelines**

#### **For Various Abrasive Power Tools**

#### Safety Booklet included with tool must be read and understood before operating any portable pneumatic tool!

- This page must be read and understood by operating personnel and safety manager. Protection to operating personnel, as well as adjacent areas, shall be maintained at all times.
- Always comply with: General Industry Safety & Health Regulations (www.osha.gov), EN Standards for Hand Held Non-Electric Power Tools (www.cen.eu), American National Standards Institute (www.ansi.org) and Regional Regulations.
- Additional safety reference materials are available at www.dynabrade.com.

#### **Safety Signal Words**

<b>▲ DANGER</b>	Indicates a hazardous situation that, if not avoided, will result in death or serious injury. This signal word is to be limited to the most extreme situations.
<b>▲WARNING</b>	Indicates a hazardous situation that, if not avoided, could result in death or serious injury.
<b>A</b> CAUTION	Indicates a hazardous situation that, if not avoided, could result in minor or moderate injury. It may also be used without the safety alert symbol as an alternative to "NOTICE."
NOTICE	Is the preferred signal word to address practices not related to personal injury. The safety alert symbol shall not be used with this signal word. As an alternative to "NOTICE", the word "CAUTION" without the safety alert symbol may be used to indicate a message not related to personal injury.

#### **Safety Symbols**

Dynabrade Inc. safety labels/symbols follow the guidelines outlined in ISO 3864. In order to help users understand the meaning of the safety labels/symbols, the standard allows the reproducing of the figures and captions below. Some colored symbols are reproduced in this document in grayscale. A complete color version may be found at www.dynabrade.com.



#### WARNING

A black graphical symbol inside a yellow triangle with a black triangular band defines a safety sign that indicates a hazard.



#### **PROHIBITION**

A black graphical symbol inside a red circular band with a red diagonal bar defines a safety sign that indicates that an action shall not be taken or shall be stopped.



#### **MANDATORY ACTION**

A white graphical symbol inside a blue circle defines a safety sign that indicates that an action shall be taken to avoid a hazard.

For consistency Dynabrade Inc. also uses the above symbols and word definitions in collateral material, which includes this Pneumatic Tool Safety Guidelines. For product safety information in Product Manuals, Instructions, and other Collateral Materials, Dynabrade Inc. adheres to ANSI Z535.6-2006.

	Refer to Instruction Manual/Booklet		Fire Hazard		Safety Alert
	Eye Protection Must Be Worn		Explosion Hazard		Air Hose Hazard
4	Electric Shock Hazard	0	Hearing Protection Must Be Worn	8	Entanglement Hazard
	Vibration Hazard		Respiratory Protection Must Be Worn		

### **Safety Guidelines**For Various Abrasive Power Tools

		N	Mounting Features	S			Diagram
Abrasive Type	Abrasive Size	Driving Flange	Blotters	Outer Flange	Additional Safety	Guard Requirements	Proper Mounting Procedure
	03" (75 mm) and 04" (100 mm) with 3/8" (10 mm) Center hole	Requires a special support adapter that extends beyond the raised hub and contacts the wheel	Not required	Smaller diameter than the Drive Flange to fit the depressed area of the wheel	I	180° minimum Operator Protection     Lip Feature     Lip Feature must extend     past face of wheel	Spindle Safety Guard Driving Flange Outer Fange Reinforced Type 27 Wheel
Type 27 Reinforced Depressed Center Wheels, Flap Wheels	Alternate flanging for wheels less than or equal to 05" (125 mm) with 05/8" (16 mm) or 07/8" (22 mm) Center hole	A special support adapter may be used or straight unrelieved flange 1/3 of wheel diameter minimum	Not required	1/3 of wheel diameter may be smaller to fit the depressed area of the wheel. Requires centering boss to extend within wheel center hole	I	• 180° minimum Operator Protection • Lip Feature • Lip Feature must extend past face of wheel	Spindle Driving Hange Outer Flange Reinforced Type 27 Wheel
	Greater than Ø5" (125 mm) with 7/8" (22 mm) Center hole	Requires a special support adapter that extends beyond the raised hub and contacts the wheel	Not required	1/3 of wheel diameter may be smaller to fit the depressed area of the wheel. Requires centering boss to extend within wheel center hole	I	180° minimum Operator Protection     Lip Feature     Lip Feature must extend past face of wheel	Spindle Driving Fange Outer Range Reinforced Type 27 Wheel
Type 11 Flaring Cup Wheels	6" (150 mm) maximum	Straight unrelieved flange 1/3 of wheel diameter minimum	Required between flange and wheel	1	Recommend wheel retainer hardware	180° minimum Operator Protection     Adjustable skirt (shell)     Adjustable skirt to within     1/8" (3 mm) of the     wheel face	Hood Singifir - Unreleved Singifir - Unreleved Singifir - Unreleved Adjustable Adjustable Soft (Shell)  Britishing Washer Retaining Screw Dype 11 Fared Life: Max.
Type 1 Reinforced Straight Wheels	Up to 4" (100 mm) diameter Greater than 1/8" (3 mm) thick	Straight relieved flange 1/3 of wheel diameter minimum	Required on both sides of wheel. Loose blotters must be replaces when mounting a new wheel	Straight relieved flange matching diameter to Driving Flange	Requires retaining Spindle Nut	180° minimum Operator Protection     Lip Feature     Lip Feature must extend past face of wheel     A guard cover is not required	Safety Guard  Type 1 Wheel  Type 1 Wheel  Driving Fange  Biother  Spindle Adapter  Spindle Adapter
TE: Intended for	NOTE: Intended for general reference use only.	e only.				Always refer to ANSI B7.1, B	Always refer to ANSI B7.1, B186.1 and EN 792 for detailed requirements.

## PRODUCT & SAFETY INFORMATION

### **Safety Guidelines**For Various Abrasive Power Tools

		M	<b>Mounting Features</b>	ý			Diagram
Abrasive Type	Abrasive Size	Driving Flange	Blotters	Outer Flange	Additional Safety	Guard Requirements	Proper Mounting Procedure
Type 41 (formerly Type 1 cut-off) Reinforced Straight Wheels	Up to 4" (100 mm) diameter equal to or less than 1/8" (3 mm) thick	Straight relieved flange 1/4 of wheel diameter minimum	Required on both sides of wheel. Loose blotters must be replaces when mountling a new wheel	Straight relieved flange matching diameter to Drive Flange	I	180° minimum Operator Protection     Lip Feature     Lip Feature must extend past face of wheel     A guard cover is not required	Safety Guard  Cut-Off Wheel  Botter  Lip Feature  Spindle
Type 16 - 19 Cone or Plug Wheels	01" (25 mm) to 03" (75 mm)	Straight unrelieved flange 1/3 of wheel diameter minimum	Required between flange and wheel	ı	See safety standards for proper Spindle thread length	Not required where the work offers protection and where the size does not exceed 03 x 5" (075 x 125 mm)	Spindle is storter than hole providing proper clearance. Spindle Adapter Adapter Driving Flange with Straight Unreleved Surface
Die Grinders	All Mounted Wheels and Burrs	Collet	ı	ı	Excessive overhang reduces MOS See safety standard tables	Not Required	Collet Body Reduces Bit MNS, Refer Mounted The ANSI B7.1 Standards Wheel/Burr Dr. ANSI B7.1 Standards Chearance—  Clearance—  Wheel/Burr Mandrel should be Collet Collet Collet Collet Collet Collet Collet Stand 1/2" (1 Smm).
Routers	Router Bits 03/8" ( 9.5 mm) mandrel max.	Collet	ı	ı	Must use Base Plate to control cut	Not Required	Collet Body  Collet Body  Router Cutter  Router Cutter  Mannier stoud be tuly nserted into
Rotary Sanders	Round abrasive discs 09" (230 mm) max.	Backup pad supports abrasive disc	ı	Retaining nut secures abrasive disc	Abrasive disc must not exceed 1/4" (6 mm) overhang	Not Required	Right Angle Housing 1/4* Max. Overhange On Aurosave Sanding Disc. Washer (Options) Backup Pad Aurosive Spindle Healining Nut
NOTE: Intended for	NOTE: Intended for general reference use only.	e only.			1	Ilways refer to ANSI B7.1, B	Always refer to ANSI B7.1, B186.1 and EN 792 for detailed requirements.

#### **Recommended Air System**

#### **Pneumatic Power Tools Have Several Advantages over Electric Power Tools**

# A sufficient supply of compressed air is necessary

The air system must be able to deliver an adequate volume of air and maintain the rated operating pressure at the inlet of the tool.

# The supply of air must be free of contamination

The types of contamination that need to be eliminated are water (condensation produced by the temperature change while compressing the air), rust scale (rust particles produced inside iron pipes), and atmospheric dust, (dust that is pulled into the compressor from the work environment). Also, it is important to keep dust and debris from entering the air motor when the tool is disconnected from the air supply hose. Always keep the tool air inlet, hose ends, plugs and couplers clear of dust.

# Lubrication (oil) through the air supply is important

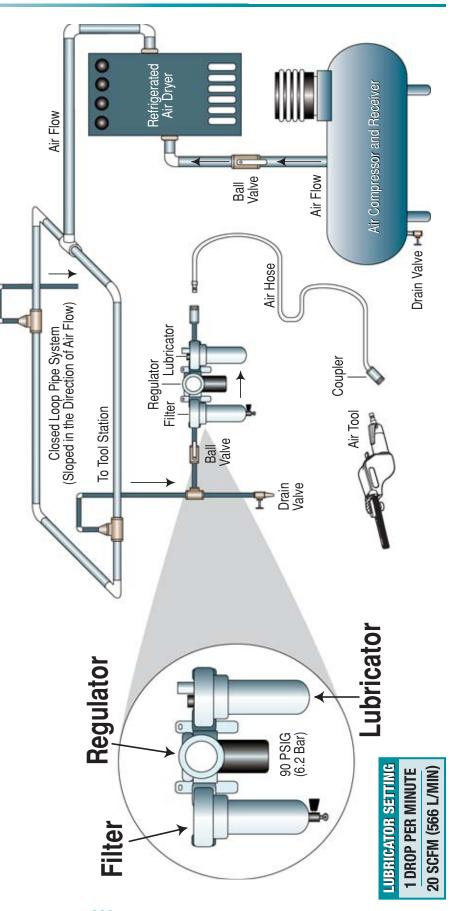
One of the major advantages is durability, however, to make full use of that advantage some important steps must be followed.

Pneumatic Power Tools Have Several Advantages over Electric Power Tools

Supplying oil to rotary vane air motors reduces friction and wear of the moving parts and provides protection for steel components.

# Filter-Regulator-Lubricator is Recommended

As an air fool manufacturer, Dynabrade recommends the use of a Filter-Regulator-Lubricator at each tool station. We also encourage the use of correctly sized accessories that will deliver a sufficient supply of air. Some examples of Dynabrade air tool accessories are Dynaswivel® airline connectors, quick disconnect fittings, and in-line blow guns. All of these accessories make for suitable additions to any compressed air system.



#### **Selecting A Compressor**

#### **Guidelines for Matching Proper Compressor to Workplace**

#### A) Compressor Type Base on your PSIG (Bar) needs

**0** to **80 PSIG** (5.5 Bar) – You may only need a single stage compressor.

**80** to **250 PSIG** (17.2 Bar) – You will need a two-stage compressor.

Two-stage compressors are recommended when tool use is continuous.

**Note:** Dynabrade air tools require operating air pressure of 90 PSIG (6.2 Bar).

#### **B) Air Consumption**

Determine the total demand SCFM (L/Min). List the requirements for all equipment, tools and other air consumption variables (both continuous and intermittent air usage demands).

#### **C)** Compressor Horsepower (hp)

Use the determined total demand SCFM (L/Min) and add approximately 20% for system variables. Add \_\_\_\_\_\_% for (your) future growth.

If the above total equals less than 100 SCFM(2,832 L/Min) divide this total by 4 to find the compressor hp.

If the total is over 100 SCFM (2,832 LPM) divide by 5 to find the compressor hp.

Example: System requirements = 165 SCFM (4,673 L/Min) @ 100 PSIG (6.9 Bar)

 $165 \div 5 = 33 \text{ hp}$ 

Resulting in a suggested compressor size:

30 hp to 40 hp compressor

#### D) Tank Size

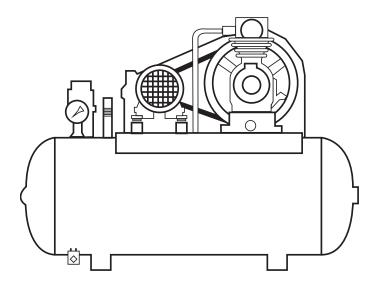
As a general rule, the larger the tank, the better the system. Use a larger tank for installations where large flows of short duration are needed.

**Example:** For a **5 hp** compressor use a **60 Gal. (227 L)**, **80 Gal. (303 L)** or **120 Gal. (454 L)** storage tank.

#### E) Controls

**Stop-Start** – The motor stops when the compressor unloads and starts again when the pressure in the receiver drops. Use a stop-start pressure switch control for a small system. (Compressors up to 15 hp.)

**Continuous Run** – Equipped with constant pressure control, loading and unloading as the supply of compressed air in the receiver drops or reaches a maximum.



#### **Maintaining Adequate Air Flow**

#### **Prevent and Eliminate Air Supply Restrictions**

#### **Common Causes of Restriction**

- The air supply hose is too long.
- The inside diameter (I.D.) of the hose is too small.
- The air connections or fittings have inside diameters that are too small.
- There are too many air connections or fittings being used.
- If an inline filter is being used, the unit may be too small or the filter element may be plugged.
- If an inline regulator is being used, the unit may be to small, not adjusted properly or defective.
- The air supply hose, air fitting, air tool inlet or air tool exhaust may be plugged.
- If the air tool has a speed regulator, it may be closed.

#### **Air Hose Supply**

- Use the air supply hose with the correct inside diameter as is recommended by the air tool manufacturer.
- Use the shortest air supply hose possible for the task being performed.
- Longer air supply hoses require larger inside diameters.
- Coiled air supply hoses appear much shorter than they actually are. When using a coiled hose, make sure that the inside diameter is large enough to compensate for the length (see chart below).

#### **Air Supply Hose Recommended Chart**

 Choose the correct Inside Diameter (I.D.) and Length of Air Supply Hose.

**NOTE:** To increase the length of air supply hose it will be necessary to increase the inside diameter of the hose.

Air Motor SCFM (Standard Cubic Feet Per Minute)	Hose & Fitting I.D. Required	Recommended Length Air Supply Hose
22 SCFM (623 L/Min)	1/4" (8 mm)	1' - 8' (0.3048 m – 2.44 m)
28 SCFM (793 L/Min)	3/8" (10 mm)	1' - 25' (0.3048 m – 7.6 m)
35 SCFM (991 L/Min)	3/8" (10 mm)	1' - 20' (0.3048 m – 6.10 m)
45 SCFM (1,274 L/Min)	3/8" (10 mm)	1' - 10' (0.3048 m – 3.042 m)
73 SCFM (2,067 L/Min)	1/2" (15 mm)	1' - 20' (0.3048 m – 6.10 m)

#### **Air Supply Hoses** (Available from Dynabrade)

- 3/8" I.D. with two male 1/4" NPT fittings. Part No. 11292 8 feet (2.44 m) long (see page 226)
- 1/2" I.D. with one male and one female 1/2" NPT fitting. Part No. 95870 5 feet (1.53 m) long (see page 226)
- 8 mm I.D. and 10 mm I.D. lightweight hoses (see page 225)

#### The Cost Of An Air Hose Leak

#### One 1/16" hole in a hose leaks at 100 PSIG:

> 4.25 cubic feet per minute (CFM)

> 255 cubic feet per hour

> 2,040 cubic feet in an 8-hour day

> 6,120 cubic feet per 24 hours

\*Costs will vary based on local charges per kilowatt-hour.

#### The cost of one leaking air hose:

240

working days per year

6,120 leakage in cf 1.468,800

air lost in cf per year

1,468,800

per year

X air lost in cf

X

\$.00041\*

per 24 hours

= US \$602.21<sup>\*</sup>

cost per cf based on typical energy costsper kilowatt-hour total cost per year!

#### **Plug Connectors**

#### Compare Airflow SCFM (L/Min)

- · All information based upon size of I.D. at 90 PSIG (6.2 Bar) in conjunction with mating coupler.
- NPT (National Pipe Thread) is the thread size (such as 1/4" NPT).

#### **Common Plug Connector**

25 SCFM (708 L/Min)



#### **Dynabrade Plug Connector**

76 SCFM (2,152 L/Min)



Inside Diameter

Size (NPT)

#### **Healthy Work Environment**

#### The Term "Ergonomics" can be Defined as the Study of Work

#### **Ergonomics**

Ergonomics helps adapt the job to the person, rather than forcing the person to fit the job. Adapting the job to fit the worker can help reduce ergonomic stress and eliminate many potential ergonomic disorders. The objective of ergonomics is to adapt the job and workplace to the worker by designing tasks, work stations, tools and equipment that are within the worker's physical capabilities and limitations. Major causes of many current ergonomic problems are technological advances such as more specialized tasks, higher assembly line speeds, and increased repetition, plus a lack of ergonomically designed technologies. Consequently,

worker's hands, wrists, arms, shoulders, backs and legs may be subjected to thousands of repetitive twisting, forceful or flexing motions during a typical workday. In many instances, some machine tools and work environment are often poorly designed, placing undue stress on the worker's tendons, muscles and nerves. Recognizing ergonomic hazards in the workplace is the essential first step in correcting the hazards and improving worker protection. The proper Dynabrade tool and work environment can help reduce the contributing factors associated with cumulative trauma disorders.

#### **Dynabrade Tools Meet the Following High Quality Standards**

Ergonomics and operator comfort have worked their way into each Dynabrade air tool design. Factors including, vacuum, vibration, insulation and noise (VVIN) are addressed at every integral design stage. VVIN is now critical to our research and development of new products as we continue to meet the challenging needs of the market place.

#### **Vacuum**

Airborne sanding particles can cause severe inflammation of the eyes and lung tissue, varying on the degree of exposure and the type of airborne contaminants involved. It is because of this danger that



Dynabrade manufactures self-generated and central vacuum tools that direct airborne sanding particles away from the operator and the air motor, reducing contamination and the cause of risk to the operator.

#### **Vibration**

All hand-held machines transmit vibration to an operator's hand while in operation. Operators that work with vibrating machines for extended periods of time risk many types of injury. The most common are vascular injury, nerve injury, skeletal injury and joint injury. To help reduce vibration, we have built-in features such as composite housings and rubber overmolds, plus superiorly balanced motors and shafts. In addition, Dynabrade premium Sanding Pads are manufactured with unique one-piece hub assembly, ensuring lower vibration levels.

#### Insulation

Cold caused by pneumatic powered tools can cause a variety of work related injuries. Dynabrade manufacturers a variety of tools with thermal-insulated housings that help prevent cold temperature transmission to the operator,



reducing the risk of white finger disease and other related injuries.

#### Noise

High sound levels over an extended period of time can damage hearing. New enhancements to muffling systems, exhaust overhose protection and other tool design factors further reduce tool sound levels in the workplace.

#### **Properly Designed Tool**

An example of how a properly designed tool assists in reducing work injuries is Dynabrade's 7° Offset, Gearless Front Exhaust Die Grinder:

- Lightweight composite housing with anti-slip ring reduces cold air transmission to operator's hand.
- Handle is offset 7° for greater operator comfort and control.



- Smaller collet design reduces excessive run-out and reduces vibration.
- · Low profile for greater operator control to work in hard to reach areas.

#### Unique Vacuum Design

Anti-clog design enhances vacuum pick-up and directs dust away from the air motor. Ask about our self-contained dust collection systems and vacuum shrouds.

#### Less Vibration

Composite base and integrated rubber over-mold create a non-slip feel and insulate from cold air.

#### Insulated Handle

Helps insulate from cold air... now standard on most tools.

#### **Low Sound Levels**

Rear exhaust muffler standard on many models.

#### **Optional Overhose Assembly**

May be used to further reduce noise levels by as much as 5 dB(A). Overhose redirects exhaust away from operator and workpiece.



#### **Performance Assurance**

#### **Air Tool and Air System Inspection/Diagnosis**

#### **Air Tool Inspection**

Inspect the air tool.



Is the tool's air inlet clean?






Is the tool's exhaust (muffler/silencer) clean?





#### Has the motor been oiled?



This silencer shows evidence of oil.



This air motor received "Last-Rites Oil."

Notice, the puddle of oil appears clean.

Can the tool's spindle be turned by hand?



"The spindle won't turn." This usually indicates broken vanes.

Generally, broken vanes indicate that the motor has not been oiled regularly.

#### **Air System Check**

#### **Tachometer**

- Affix a 1/2" (12 mm) square piece of reflective tape to the tool's spindle or pad.
- Aim the Laser Pointer at the reflective tape and run the tool. (Operational distance: 2"/50 mm to 20"/500 mm)
- Read RPM. (Notice: Refer to User's Manual for more detailed instructions.)

#### **PSI Gauge**

- Connect Air Gauge and air supply hose to the air inlet of the tool.
- Run the tool and adjust air supply pressure to 90 PSIG (6.2 Bar).

#### **Condition of Coupler and Plug**

- Check for wear or damage to coupler and/or plug.
- Can the I.D. of the plug supply enough air to the tool?

#### **Condition of Air Hose**

- Check to see if the hose is frayed or cracked? (see "Cost of an Air Hose Leak" on reverse side)
- What is the length of the hose?
- Match length and I.D. of hose to air requirement of tool.
- Is there a hose reel?

#### **Condition of Air Hose (Continued)**

- How many coupler connections exist from the drop to the workbench?
- Are there any "T's" or a manifold at the workbench?
- How can Dynaswivel® prolong the life of the hose?

#### Filter-Regulator-Lubricator

- FRL is it present? If yes, is it working?
- Filled with oil? Set for proper lubrication?
- What type of oil? (Weight, Non-detergent vs. Detergent Notice: Non-detergent oils contain little to no solvents. Air Tool Oils with "conditioner" usually contain solvents. Example: Both Marvel® Air Tool Oil and Marvel® Mystery Oil contain mineral spirits, a common solvent used as paint thinner.)
- Are there reducer bushings being used to connect the air supply to the FRL?
- What size is the fitting connecting the FRL to the air line that is supplying the air to the workbench?
- Are there any "T's" or manifolds coming directly off the FRL?
- What material is the pipe that is carrying the air supply? Black Iron?

### How Easy is it to do Business with your Air Tool Company?

Service, Quality and Commitment - that's the Dynabrade Difference



- > Technical Salesmen Around the World
- > Same-Day or Next-Day USA Shipping
- > FREE On-Site Demonstrations
- > LIFETIME WARRANTY on Air Tools

#### Check Out Why Dynabrade Is the Global Leader in Random Orbital Sanding



*In the USA, Call 1-800-828-7333 for Free Demonstration and Literature!* 

DYNABRADE.COM





#### NOTE



#### NOTES

ľ	7.	1
ŀ	Ή	1
ŀ		d
ŀ	=	9
ŀ	=	4
ľ		1

#### NOTES

Ļ	J		۹
ľ	e		Þ
ŀ	-	-	-
ř	-	-	4

## IIMERICAI TOOI INDEX

#### **Numerical Index of Tools**

Model No.	Page No.														
10832	138	13511	32	18253	183	48365	54	51302	59	51622	50	52221	61	52573	109
10843	138	13512	34	18255	183	48370	54	51303	59	51623	50	52222	61	52574	109
10844	139	13515	34	18256	183	48500	72	51304	59	51624	50	52223	61	52576	107
10846	139	13516	34	18258	183	48503	72	51305	59	51629	50	52242	66	52577	107
10847	139	13517	35	30200	145	48520	73	51306	59	51630	50	52256	63	52578	107
10848	140	13518	35	30304	145	48521	73	51307	59	51631	50	52257	63	52579	109
10849	140	13519	37	30336	145	48522	73	51330	143	51632	50	52258	63	52580	109
10850	140	13520	35	30337	145	48530	74	51331	143	51633	50	52267	62	52590	72
10851	140	13521	32	40260	99	48531	74	51332	144	51634	50	52276	63	52596	89
11475	24	13523	35	40320	13	48532	74	51333	144	51700	48	52277	63	52597	90
11476	24	13525	36	40321	13	48540	73	51350	179	51701	48	52278	63	52615	113
11477	24	13531	32	40324	13	48541	73	51390	125	51702	48	52280	62	52630	98
11486	25	13535	36	40326	13	48542	73	51391	125	51703	48	52289	66	52631	77
12200	141	14000	10	40330	15	49135	136	51392	125	51704	48	52290	66	52632	98
12201	141	14010	10	40335	13	49400	162	51393	125	51705	48	52293	66	52633	98
12202	141	14200	27	40352	14	49401	162	51394	125	51706	48	52294	66	52634	77
12204	142	14300	28	40353	14	49402	162	51395	125	51707	48	52297	66	52635	77
12205	142	14303	28	40381	13	49403	120	51396	125	51708	48	52373	103	52638	98
12206	142	14306	28	40610	15	49403	162	51397	125	51730	48	52374	103	52639	98
12207	142	15003	18	40611	15	49410	72	51400	119	51731	48	52376	103	52656	81
12250	143	15006	18	40615	15	49420	55	51401	119	51732	48	52377	103	52657	81
13100	37	15300	20	40616	15	49425	57	51402	119	51733	48	52378	103	52660	67
13101	37	15302	20	46000	57	49430	130	51405	119	51740	48	52379	103	52662	67
13102	37	15360	21	46001	57	49440	120	51410	161	51742	48	52380	103	52663	67
13200	32	15400	21	46002	57	49455	130	51411	161	51750	48	52400	73	52665	67
13201	33	15401	21	47200	53	50210	87	51412	161	51753	48	52402	73	52666	67
13202	33	15420	21	47201	53	50211	88	51415	161	51756	48	52405	73	52667	67
13204	33	18000	185	47202	53	50302	95	51430	124	51810	48	52410	74	52668	67
13205	33	18001	185	47211	58	50303	100	51450	124	51811	48	52412	74	52669	67
13206	35	18010	185	47212	58	50304	80	51451	124	51812	48	52413	74	52672	68
13207	35	18011	185	47800	57	50307	80	51454	124	51813	48	52415	74	52673	68
13214	35	18015	185	47801	57	50320	79	51455	124	51846	131	52418	111	52675	68
13215	36	18015	187	47802	57	50321	79	51458	125	51847	131	52420	107	52676	68
13220	33	18020	185	47820	73	50324	78	51459	125	51848	131	52430	109	52677	68
13300	39	18025	184	47821	73	50340	100	51470	125	52050	43	52431	109	52678	68
13301	39	18026	184	47822	73	50348	101	51472	125	52051	43	52434	107	52679	68
13310	39	18050	187	48201	53	50350	101	51474	83	52052	43	52435	107	52700	95
13400	40	18055	187	48203	53	50561	88	51476	83	52060	42	52436	112	52705	93
13401	40	18056	187	48205	58	50570	87	51479	83	52061	42	52438	112	52706	95
13410	40	18063	186	48207	58	51130	38	51510	189	52062	42	52439	107	52710	93
13411	40	18066	188	48315	57	51134	38	51511	189	52100	63	52515	78	52711	93
13450	40	18067	189	48316	57	51225	86	51580	126	52101	63	52516	78	52712	93
13460	40	18068	188	48317	57	51226	86	51582	159	52102	63	52518	78	52715	105
13500	32	18069	189	48325	54	51227	86	51583	159	52200	54	52537	110	52716	105
13501	32	18071	189	48327	54	51230	86	51584	126	52202	54	52538	110	52717	105
13502	33	18072	189	48335	58	51231	86	51585	41	52204	58	52557	74	52718	105
13503	33	18075	186	48337	58	51232	86	51600	125	52206	58	52558	74	52719	105
13505	34	18080	186	48341	54	51235	85	51601	125	52211	61	52561	79	52720	105
13506	34	18100	184	48345	54	51236	85	51602	83	52212	61	52562	79	52721	105
13507	35	18101	184	48350	53	51300	59	51603	83	52213	61	52563	80	52722	105
13508	35	18160	184	48355	53	51301	38	51604	83	52216	62	52564	79	52760	167
13509	37	18180	184	48360	54	51301	59	51605	83	52218	62	52565	79	52802	81

## **UMERICAL TOOL INDEX**

#### Numerical Index of Tools (Cont'd)

Model No.	Page No.														
52831	129	53235	102	54732	108	56883	148	58017	170	59003	154	64903	194	69010	152
52832	129	53242	102	54734	108	56884	148	58034	180	59004	154	64904	194	69013	152
52833	129	53243	104	54736	108	56890	148	58035	180	59005	154	64905	194	69014	152
52834	129	53244	102	54740	108	56893	148	58037	180	59008	154	64991	200	69015	152
52835	129	53245	102	54742	108	56894	148	58038	180	59009	154	64993	200	69018	152
52836	129	53251	82	54744	108	57101	157	58039	180	59010	154	65014	200	69019	152
52861	47	53252	82	54746	108	57126	118	58040	169	59013	154	65016	200	69020	152
52862	47	53253	82	54767	94	57127	93	58041	169	59014	154	65750	200	69023	152
52863	47	53261	82	54769	94	57400	178	58050	39	59015	154	65751	200	69024	152
52864	47	53262	82	54771	96	57401	178	58054	154	59018	154	65752	200	69025	152
52900	29	53263	82	54773	96	57404	178	58070	174	59019	154	65753	200	69028	152
52903	136	53415	163	54775	96	57405	178	58075	174	59020	154	66402	201	69029	152
52904	136	53417	163	54777	96	57407	178	58400	158	59023	154	67600	193	69030	152
52905	136	53435	130	54783	94	57500	160	58401	158	59024	154	67601	193	69033	152
52906	136	53460	119	54785	94	57502	160	58405	158	59025	154	67602	193	69034	152
52907	136	53465	119	54787	96	57503	160	58406	158	59028	154	67603	193	69035	152
52931	129	53465	163	54789	96	57504	160	58409	158	59029	154	67604	193	69038	152
52932	129	53501	60	54791	96	57550	122	58410	158	59030	154	67605	193	69039	152
52933	129	53502	60	54793	96	57553	122	58411	158	59033	154	67800	192	69040	152
52934	129	53510	60	55126	118	57571	151	58414	158	59034	154	67801	192	69043	152
52935	129	53511	60	56715	69	57572	150	58415	158	59035	154	67802	192	69044	152
52936	129	53521	106	56719	69	57573	151	58416	158	59038	154	67803	192	69100	152
52986	129	53522	106	56723	69	57574	150	58418	158	59039	154	67804	192	69103	152
52987	129	53523	106	56727	69	57575	151	58419	158	59040	154	67805	192	69104	152
53037	131	53531	106	56739	70	57582	150	58420	158	59043	154	67806	192	69108	152
53046	131	53532	106	56743	70	57583	151	58430	166	59044	154	67807	192	69109	152
53047	131	53533	106	56747	70	57584	150	58431	166	59100	154	67808	192	69110	152
53048	131	53781	64	56751	69	57585	151	58435	166	59103	154	67809	192	69113	152
53060	132	53783	106	56755	69	57800	175	58436	166	59104	154	67810	192	69114	152
53072	131	53807	60	56759	70	57801	175	58441	168	59108	154	67811	192	69150	152
53073	131	53808	60	56800	148	57804	175	58442	168	59109	154	67812	192	69500	160
53074	131	53811	64	56803	148	57810	175	58443	168	59110	154	67813	192	69502	160
53077	131	53812	64	56804	148	57811	175	58444	168	59113	154	67900	191	69503	160
53078	131	53868	81	56815	148	57814	175	58445	168	59114	154	67901	191	69504	160
53079	131	53869	81	56818	148	57900	170	58446	168	59115	156	67902	191	69540	121
53080	133	54343	65	56819	148	57906	172	58455	118	59116	156	67903	191	69550	121
53081	133	54347	65	56826	148	57908	174	58460	166	59117	156	67904	191		
53090	132	54359	65	56829	148	57909	174	58461	166	59118	156	67905	191		
53091	132	54363	65	56830	148	57910	170	58465	166	59150	154	67906	191		
53092	132	54369	65	56840	148	57920	173	58466	166	60051	49	67907	191		
53093	132	54374	65	56843	148	57922	173	58480	159	60052	49	67908	191		
53094	132	54387	65	56844	148	57923	173	58485	159	64000	202	67909	191		
53095	132	54391	65	56850	148	57924	173	58500	176	64001	202	67910	191		
53096	132	54400	75	56853	148	57925	173	58501	177	64003	202	67911	191		
53103	137	54403	75	56854	148	57926	173	58502	177	64860	195	67912	191		
53104	137	54406	75	56859	148	57927	173	58503	176	64861	195	67913	191		
53105	137	54409	75	56862	148	57928	174	58504	177	64862	195	69000	152		
53106	137	54421	75	56863	148	57929	174	58505	177	64863	195	69003	152		
53143	133	54424	75	56870	148	57930	172	58506	177	64881	194	69004	152		
53232	102	54427	75	56873	148	58000	171	58507	176	64900	194	69005	152		
53233	104	54430	75	56874	148	58010	171	58509	176	64901	194	69008	152		
53234	102	54730	108	56880	148	58015	170	59000	154	64902	194	69009	152		

#### Discover The Dynabrade Difference

#### We Are Your Source For High-Quality, American-Made Power Tools!











Dynabrade is EASY to do business with – we work with you, from marketing, to customer service, to shipping, to sales, to RESULTS!

#### **Sales Support**

- > Factory-trained experts on tools, air systems, accessories and abrasives.
- "System & Solutions" Approach: sales personnel outfitted with tools, accessories and abrasives for on-the-spot demonstrations.

#### **Cost Savings**

- Let us analyze your air system with our Performance Assurance Kits.
- "Same Day/Next Day" shipping on most USA orders.
- ➤ USA Flat Rate Repair Program offers quick repairs by factory-trained experts.

#### **Training**

- > On-site tool training clinics to educate your personnel.
- > USA Mobile Training Units bring products directly to the workplace.

#### **Web Support**

- Demonstration videos will show you how!
- Complete catalog and sales literature library.

#### **Customer Service Support**

- Talk with a trained customer service representative.
- Discuss applications with an experienced technical support person.

#### Visit us at Dynabrade.com







ee Dynabrade

on your mobile device!

















## **Dynabrade.com**Now in FIVE Languages!

Plus Additional Languages Coming



Dynabrade.com now offers these language choices:

- **English**
- Spanish (Español)
- Portuguese (Português)
- German (Deutsch)
- ➤ Simplified Chinese (简体中文)

Visit often for the latest information on Dynabrade's NEW Products!

#### Discover The Dynabrade Difference!















For More Tools and Related Accessories, Visit: Dynabrade.com









#### DYNABRADE, INC. · DYNABRADE INTERNATIONAL

8989 Sheridan Drive • Clarence, New York 14031-1419
Phone: (716) 631-0100 • US Fax: 716-631-2073 • Int'l Fax: 716-631-2524
US Consumers Call Toll-Free: 1-800-828-7333
Canadian Consumers Call Toll-Free: 1-800-344-1488

#### DYNABRADE EUROPE S.à r.l.

Zone Artisanale Op Tomm 6 • L-5485 Wormeldange—Haut, Luxembourg Telephone: +352 768 494 1 • Fax: +352 768 495

#### DYNABRADE DO BRASIL LTDA.

Av. Kennedy 914 - CJ 32 • São Bernardo do Campo • SP - CEP 09726-253 Telephone 55-11-4390-0133 • Fax 55-11-4399-1067

#### **DYNABRADE INDIA ABRASIVE POWER TOOLS Pvt Ltd.**

EL-54, TTC Industrial Area, M.I.D.C. Mahape, Electronic Zone, Navi Mumbai - 400705 Maharashtra, India • Telephone: +91 22 2763 2226 • Fax: +91 22 2763 2228 U.S. Consumer Toll-Free Number: 1-888 DYNABRADE

©DYNABRADE, INC., 2012